

# California Paint Stewardship Program

Annual Report July 1, 2017 – June 30, 2018



SUBMITTED BY

Jeremy Jones West Coast Program Manager (415) 590-0259 ijones@paint.org SUBMITTED TO

Scott Smithline
Director
Department of Resources Recycling and Recovery
1001 I Street, Sacramento, CA 95814

# Contents

Section 1	. Con	tact Information	5
Section 2	. Exe	cutive Summary	6
	A.	CALIFORNIA PAINT STEWARDSHIP LAW AND ANNUAL REPORT	6
	B.	YEAR SIX PROGRAM HIGHLIGHTS	7
		B1. Sites and Services	7
		B2. Collection Volume	, 7
		B3. Operations	7
		B4. Outreach and Education	8
Section 3	. Pro	gram Outline	9
	Α.	PAINT DROP-OFF SITES AND SERVICES	9
		A1. Site Types	9
		A2. Site Configuration	12
	В.	PAINT TRANSPORTATION AND PROCESSING	12
		B1. Paint Transportation	12
		B2. Latex Paint Processing	13
		B3. Oil-Based Paint Processing	14
		B4. Container Recycling	14
	C.	BEST MANAGEMENT PRACTICES FOR DROP-OFF SITES	14
		C1. Site Training and Guidelines	15
		C2. Site Visits	15
		C3. Paint Collection Bins	15
		C4. Paint Acceptance Limits	16
		C5. Scheduling Bin Pick-Ups	16
	D.	COORDINATION WITH EXISTING HHW COLLECTION PROGRAMS & RETAILERS	16
		D1. HHW Programs	16
		D2. Retailers	16

Section 4	4. Des	scription of Goals and Activities	17
	A.	PROGRAM GOALS	17
	В.	PROGRAM CONVENIENCE B1. Convenience Level B2. Site Maps	17 18 18
	C.	PAINT SALES	23
	D.	PAINT PROCESSSED AND RECOVERY RATE	23
	E.	METHODOLOGY FOR DETERMINING VOLUMES	24
	F.	PAINT DISPOSITION AND PROCESSORS	25
Section !	5. Fin	ancing Mechanism	29
	A.	FINANCING MECHANISM	30
		<ul> <li>A1. PaintCare Fee</li> <li>A2. Total Program Cost</li> <li>A3. Capital Costs</li> <li>A4. Cost per Capita</li> <li>A5. Cost per Gallon</li> <li>A6. Education/Outreach</li> <li>A7. End-of-Life Materials Management</li> <li>A8. Administrative Costs</li> <li>A9. Surplus Funding</li> <li>A10. Five-Year Projections</li> </ul>	30 30 30 31 31 31 32 32
	В.	RESERVES POLICY	34
	C.	INVESTMENT ACTIVITY	35
	D	FORMATION OF LIMITED LIARILITY COMPANIES	35

Section	ո 6. Edu	cation and Outreach	36
		INTRODUCTION	36
	A.	SIGNAGE DISPLAYED TO CONSUMERS	37
	B.	WRITTEN MATERIALS FOR CONTRACTORS AND CONSUMERS	38
		B1. Fulfillment of Orders for Written Materials	38
		B2. Translations	38
		B3. Additional Fact Sheets for Stakeholders	39
	C.	PROMOTIONAL MATERIALS/ACTIVITIES EXPLAINING PRODUCT STEWARDSHIP	39
		C1. Press Releases and Earned Media	39
		C2. Facebook	39
		C3. Commercial Radio, Audio Streaming, and Podcasts	40
		C4. Public Radio	40
		C5. Print Advertising	41
		<ul><li>C6. Television and Online Video</li><li>C7. Online Advertising</li></ul>	42 43
		C8. Joint Outreach Projects with Local Government	43
		oo. Soint outreach Frojects with Local Government	70
	E.	AWARENESS SURVEY	44
Section	17. Aud	lits	45
Maps			
		ound Drop-Off Sites	19
		mental Drop-Off Sites	20
		ound and Supplemental Drop-Off Sites Volume Pick-Up Sites	21 22
Appen	ıdix		
	Section	n A. PaintCare Drop-Off Sites and Services	
		n B. Independent Financial Audit	
	Section	n C. Outreach Materials and Awareness Survey	
	Section	n D. Retail Site Guideline and Training Presentation	
		n E. Registered Manufacturers	
	Section	n F. Urbanized Areas and Performance Against Density Targets	

# Section 1. Contact Information

# **Regulatory Citation**

Title 14. Division 7. Chapter 11. Article 2. Architectural Paint Recovery Program.

Section 18954. Annual Report Compliance Criteria.

- (a) The annual report must contain the following:
- (1) Contact information. Identify the manufacturer or stewardship organization responsible for the annual report submittal. Stewardship organizations shall include an updated list of participating manufacturers and any updates to their respective contact information per §18952(a)(2).

# **Stewardship Organization**

PaintCare Inc., a non-profit 501(c)(3) organization, was formed to serve as the representative stewardship organization of architectural paint manufacturers to fulfill their obligations under the California Paint Stewardship Law. PaintCare was created by the American Coatings Association, the primary trade association of the paint and coatings industry. PaintCare's Board of Directors consists of eleven non-paid representatives of architectural paint manufacturers.

PaintCare representation is open to all architectural paint manufacturers.

A current list of participating manufacturers and their mailing addresses is included in the appendix.

# Section 2. Executive Summary

# **Regulatory Citation**

Title 14, Chapter 11. Article 2. Architectural Paint Recovery Program

Section 18954. Annual Report Compliance Criteria.

- (a) The annual report must contain the following:
- (2) Executive Summary. The purpose of the Executive Summary is to provide a broad understanding of the manufacturer or stewardship organization's program as a whole and to put into context the data and information that will follow. Provide a brief description of the manufacturer or stewardship organization's architectural paint recovery efforts during the reporting period pursuant to PRC §48705(a). This may include anticipated steps, if needed, to improve performance and a description of challenges encountered during the reporting period and how they will be addressed. This may also include a description of paint container management and market development activities if the manufacturer or stewardship organization has chosen to engage in those activities.

#### A. CALIFORNIA PAINT STEWARDSHIP LAW AND ANNUAL REPORT

In September 2010, Governor Schwarzenegger signed Assembly Bill 1343 (Huffman), the California Paint Stewardship Law. This law requires manufacturers of architectural paint to develop and implement a program to reduce the generation of postconsumer architectural paint, promote the reuse of postconsumer architectural paint, and to provide a system for the management of postconsumer architectural paint in an environmentally sound manner that includes collection, transportation, processing, recycling, and proper disposal.

The California program began October 19, 2012. PaintCare, on behalf of participating paint manufacturers, submits an annual report to the California Department of Resources Recycling and Recovery (CalRecycle). Annual reports cover the period July 1 — June 30. As prescribed in Section 48700 of the California Public Resources Code and further detailed in Title 14, Section 18954 of the California Code of Regulations, the information submitted in an annual report shall be organized according to this standard outline:

- (A) Contact Information
- (B) Executive Summary
- (C) Program Outline
- (D) Description of Goals and Activities Based on the Stewardship Plan
- (E) Financing Mechanism
- (F) Education and Outreach
- (G) Audits

#### B. YEAR SIX PROGRAM HIGHLIGHTS

#### **B1.** Sites and Services

- Provided 827 year-round paint drop-off sites consisting of paint retailers, municipal household hazardous waste (HHW) facilities, solid waste transfer stations, and other voluntary locations to create a network of convenient paint drop-off points in California. The program provided access to a year-round site within 15 miles for 98.5% of the state's population, exceeding the target of 90%.
- Managed paint from 331 HHW drop-off events at 213 sites. PaintCare also planned, promoted, and held 11 paint-only drop-off events. Paint-only event locations were chosen to provide recycling opportunities in previously underserved areas with either high local demand or limited access based on existing locations. To ensure success of paint-only events, PaintCare coordinated site selection and event promotion with representatives of local agencies, HHW programs, and Native American tribes.
- Provided 505 large volume pick-ups (LVP) from businesses, institutions, and others that had accumulated more than 200 gallons of paint at their sites. The number of LVPs increased by 61%. In addition, provided recurring large volume pick-up (RLVP) services to 60 sites, up from 52 last year.
- Partnered with 16 door-to-door-only HHW programs to manage paint collected through their services.

#### **B2.** Collection Volume

- Collected and processed 3,881,913 gallons of postconsumer paint an increase of 12 percent of which 93% was reused, recycled back into paint or another product, or used for a purpose other than landfill disposal; 47% of the paint came through retail and other non-municipal sites and services; 53% came from municipal sites and services.
- Reuse volume declined by 5%. PaintCare continued to recruit new reuse sites, as well as support the HHW facilities, reuse stores, and other partners that made paint available to the public for reuse. As of June 30, 2018, PaintCare had 32 reuse partners, five more than last year.
- The program recycled approximately 2,603 tons of plastic and metal paint cans, an increase of 35% over the previous last year.

# **B3.** Operations

- Expanded a working relationship with the Mattress Recycling Council (operator of California's mattress stewardship program) to plan, promote and offer cooperative drop-off events.
- Continued efforts to establish partnerships with municipal and county programs through engagement at conferences, ESJPA (rural counties) and HHW information exchange meetings, in-person site visits, and conference calls. In addition to adding year-round HHW program sites in Mariposa and Tulare counties, PaintCare served paint recovery needs at increasingly localized levels by partnering with cities and tribes on drop-off events and encouraging institutions/painting contractors to leverage the LVP/RLVP service.

# **B4.** Outreach and Education

• Continued the comprehensive outreach campaign to educate consumers on the program, the amount and purpose of the PaintCare fee, and convenient recycling opportunities, while also promoting buying the right amount of paint and using up leftovers.

# Section 3. Program Outline

# **Regulatory Citation**

Title 14. Division 7. Chapter 11. Article 2. Architectural Paint Recovery Program

Section 18954. Annual Report Compliance Criteria.

- (a) The annual report must contain the following:
- (3) Program Outline. Describe the paint stewardship program, including information on the following topics:
- (A) A description of the methods used to collect, transport, and process postconsumer architectural paint, by type, in California.
- (B) Description of how each consumer of architectural paint in California had an opportunity to recycle and properly manage their postconsumer paint on a state wide basis, including the number, location, and type of collection points located in the state.
- (C) Description of best management practices followed by service providers that are acting as collection points, which may include any training that the manufacturer or stewardship organization provided or required of service providers to ensure proper collection and management of postconsumer paint.
- (D) A statement that the manufacturer or stewardship organization coordinated with existing household hazardous waste collection programs and retailers as potential collection points per Section18953(a)(3)(E) and (F) during the reporting period.

# A. PAINT DROP-OFF SITES AND SERVICES

# A1. Site Types

PaintCare continued to grow its paint collection system in both urban and rural communities. The sites and services used to collect paint from the public include the following:

- Paint retailers, including paint, hardware, and building supply stores
- HHW collection facilities and events
- Solid waste transfer stations, recycling centers, and landfills
- Material reuse stores (e.g., Habitat for Humanity ReStores)
- Paint-only drop-off events
- Large volume pick-up service for sites that have accumulated more than 200 gallons of postconsumer paint (most commonly painting contractors) [Note: Sites that receive a single or

infrequent pick-up (less than 3 per year) are referred to as "large volume pick-ups" (LVP), while sites that receive pick-ups on an ongoing basis are called "recurring large volume pick-up" (RLVP) sites.]

Partnership with door-to-door HHW programs

PaintCare had 827 year-round drop-off sites in California at the end of the year. For the purpose of defining convenience, PaintCare defines a site (including an event site) by its physical address and considers it to be "year-round" if the site is open at least one day per month, every month of the year. Sites that are open less frequently are considered supplemental sites. Sites that close permanently or stop participating in the PaintCare program during the year are also considered supplemental and are noted as being partial-year only.

The program managed paint from 331 HHW drop-off events, held 11 paint-only drop-off events, partnered with 16 door-to-door collection programs, had 19 other supplemental sites, completed 505 LVP appointments, and served 60 RLVP sites.

Paint-only event locations were chosen to provide recycling opportunities in underserved areas with either high local demand or limited access based on existing drop-off locations. Suitable event sites were chosen using a combination of GIS/population data, distances from existing drop-off locations, and consultation with local HHW programs and tribal representatives. In lieu of holding a paint-only event, PaintCare also consults with communities on alternative means of paint recovery, such as LVP/RLVP services.

The following tables summarize PaintCare sites and services during the year, with a comparison to previous two years.

#### SUMMARY OF PAINTCARE DROP-OFF SITES AND SERVICES.

YEAR-ROUND SITES	YEAR 4 FY2016	YEAR 5 FY2017	YEAR 6 FY2018
Paint Retailers	607	628	650
HHW Facilities	111	115	120
Transfer Stations	30	33	33
Landfills	3	3	3
Recycling Centers	5	5	4
Other Sites	6	6	5
Paint Recyclers	6	6	6
Reuse Stores	7	6	5
HHW Event Site	1	1	1
Total	776	803	827
SUPPLEMENTAL SITES AND SERVICES			
HHW Events	247	313	331
Large Volume Pick-Ups	210	313	505
Recurring Large Volume Pick-Up Sites	38	52	60
Door-to-Door Programs	16	16	16
Seasonal HHW Facilities	10	9	8
PaintCare Paint-Only Events	5	10	11
Paint Retailers (partial-year only)	10	9	9
Other Sites	2	1	2
Paint Recycler (partial-year only)	1	0	0

[Notes regarding the table: (1) Only stand-alone door-to-door programs are counted. While PaintCare also partners with HHW facilities that also host door-to-door operations, such as the city of Folsom, they are not included to avoid counting these HHW programs twice. (2) "Other Sites" include fire stations, municipal public works yards, and other types of paint drop-off sites that do not fall into the primary categories.]

The locations of the year-round sites, supplemental sites, and LVP/RLVP sites are shown in the maps in section 4 of the report. A full list of all sites and door-to-door program partners is provided in the appendix.

# A2. Site Configuration

All PaintCare drop-off sites accept both latex paint and oil-based paint. LVP/RLVP sites may also manage both latex and oil-based paint through PaintCare, but with some limits on oil-based paint volumes.

Retail drop-off sites and paint-only drop-off events accept paint from both residents and qualifying businesses, while HHW programs, transfer stations, and some other locations may limit participation to their normal service area and customers, which may or may not include businesses. LVP/RLVP sites may be households, businesses, or others (i.e., government agencies or nonprofits).

PaintCare pays for paint collection bins, training materials, transportation of paint from the site, and paint processing for all drop-off and LVP/RLVP sites. Spill kits are also provided to most sites. PaintCare also negotiates payment for additional services with HHW sites, transfer stations, and some other sites. Additional services include:

- Paint reuse
- Latex paint reprocessing
- Oil-based paint bulking
- Internal transportation (from remote sites to a primary location)

#### B. PAINT TRANSPORTATION AND PROCESSING

#### **B1.** Paint Transportation

PaintCare employed two main haulers for statewide transportation services: Clean Harbors Environmental Services and Stericycle Environmental Services. PaintCare also worked with select haulers that held existing contracts with HHW programs, such as Veolia Environmental Services, Waste Management, and Visions Paint — and worked with Acrylatex to service some of the LVP customers. Several HHW programs also provided transportation services to PaintCare.

Haulers schedule pick-up appointments in two ways: (1) by request as needed or (2) on a set schedule (e.g., every Monday). Haulers are responsible for delivery of empty collection bins and program supplies and for picking up full bins from drop-off sites. Haulers provide PaintCare all data on the transportation and processing of PaintCare products taken from all sites to their final destination. Shipments of PaintCare products from HHW facilities that have partnered with PaintCare are arranged between the facilities and haulers, typically to coincide with the sites' regular shipments of other HHW. Contracted haulers and their downstream processors are subject to audit by PaintCare.

Various paint collection containers are used in the program. Most drop-off sites pack paint cans into cubic yard bins. A few sites pack paint cans into 55-gallon drums and large shipping containers (20 cubic yards or larger), and some bulk (pour off) paint into drums. Full collection bins of commingled paint (latex and oil-

based paint cans in the same collection container) are transported to the haulers' facilities for sorting by type. From there, latex paint is transported to a latex paint recycler and oil-based paint is transported to downstream processors. Collection containers of paint sorted by type at drop-off sites (typically by HHW programs) are either shipped to the haulers' facilities for transportation efficiency or are shipped directly to downstream processors.

Containers are shipped using either a bill of lading or a hazardous waste manifest as appropriate.

# **B2.** Latex Paint Processing

The following describes how latex paint was processed:

**Reuse.** Reuse programs generally screen for paint containers that are at least 50% full and in good condition and give them away free or sell them to the local community.

**Recycled Paint.** The largest portion of latex paint was used to manufacture recycled-content paint by HHW programs (also referred to as "reprocessing" in this report) and private paint recyclers. The following HHW programs reprocessed paint during the year: Kern, Lake, Mendocino, Riverside, Salinas Valley, San Bernardino, Santa Cruz, San Rafael, San Francisco, and Sonoma. Recycled paint was given away to the local community by HHW programs and sold through domestic and international markets by private recyclers.

**Decorative Ground Cover.** A small portion of hardened latex paint was used by Acrylatex Coatings & Recycling in Azusa, CA, to create a product sold as a decorative ground cover. The product is made by grinding dried paint into small pieces, and then finished with colorant and a protective coating.

**Concrete Products.** A portion of latex paint was used by Visions Environmental in Oroville, CA, as a raw material to manufacture retaining wall blocks, landscape stones, and parking stops for passenger and commercial vehicles.

**Energy Recovery.** A portion of latex paint processed by Amazon Environmental in Riverside, CA, was combined with sawdust to create a biomass fuel for a California-based cement kiln.

**Alternative Daily Cover.** The County of Santa Cruz used a small portion of latex paint as a component of alternative daily cover (ADC) for their landfill.

**Disposal.** Dry and unusable latex paint was sorted by Acrylatex Coatings & Recycling, Visions Paint, GDB International, and Waste Management and sent to various permitted landfills.

### **B3.** Oil-Based Paint Processing

The following describes how oil-based paint was processed:

**Reuse.** Reuse programs generally screen for paint containers that are at least 50% full and in good condition and give them away free or sell them to the local community.

**Energy Recovery.** Clean Harbors transported some oil-based paint to Crosby & Overton in Long Beach, CA, where it was bulked into tankers and blended to be used as a fuel. Clean Harbors also transported a small amount of oil-based paint in 55-gallon drums to Ash Grove Cement Company in Chanute, KS, to be used as a fuel.

Stericycle transported oil-based paint to their California facilities where it was consolidated and shipped to their facility in Avalon, TX, or to Rineco in Benton, AR, where it was bulked in drums and tankers and blended to be used as a fuel.

Veolia transported oil-based paint to their Azusa, CA, facility, where it was bulked and blended and transported to Rineco in Benton, AR, to be used as a fuel.

Waste Management transported oil-based paint to their California facilities where it was consolidated and transported to Stericycle's facilities in California for final shipment to Rineco in Benton, AR, to be used as a fuel.

**Incineration**. Clean Harbors transported some oil-based paint for use as a fuel at their own hazardous waste incinerators in Kimball, NE, Aragonite, UT, and El Dorado, AR.

### **B4.** Container Recycling

Downstream paint processors and HHW programs sent empty metal and plastic paint containers for recycling when possible. Commodity market conditions have an impact on the extent to which container recycling is feasible.

The program recycled approximately 2,603 tons of plastic and metal paint cans, an increase of 35% over the previous year.

#### C. BEST MANAGEMENT PRACTICES FOR DROP-OFF SITES

PaintCare has contract agreements with all its drop-off sites, as well as door-to-door programs, and RLVP sites. For municipal sites that do not operate their own sites, PaintCare contracted either directly with the municipality or with their site operator.

PaintCare requires all sites to be staffed during operating hours, store PaintCare products in a secure location, and follow all procedures covered in site trainings and PaintCare site guidelines.

### C1. Site Training and Guidelines

With the exception of HHW programs for which it is optional, all other sites received an on-site, in-person training. Each site receives a binder that includes program guidelines, a training presentation, record-keeping forms, and signage. The binder is required to be kept on-site and readily available. The training and guidelines cover:

- Identification of program and non-PaintCare products
- Acceptable containers
- Whom to accept paint from and how much
- Screening procedure for Very Small Quantity Generators (VSQGs) and the required log form
- Proper storage
- Spill response procedures and reporting requirements
- How to schedule a pick-up
- Required paperwork and retention schedules

Variations of these guidelines are provided to retail stores, reuse stores, transfer stations, RLVP sites, and others. Current versions of the retail site guidelines and retail training presentation are in the appendix.

Retailers and other non-HHW drop-off sites are not allowed to accept PaintCare products without original labels or not in original containers. However, HHW programs often receive unlabeled containers and products not in their original containers in the course of normal operations and have the skills and tools to identify whether the material is an acceptable program product. This sort of operational distinction forms the basis for site guidelines customized for each site type.

#### C2. Site Visits

Drop-off sites received site visits throughout the year by PaintCare regional coordinators to check on operations, answer questions, and provide additional program outreach materials. PaintCare has five regional coordinators in California and plans to add a sixth coordinator to meet program needs in Southern/Central California.

#### C3. Paint Collection Bins

Drop-off sites are equipped with collection bins in which to store PaintCare products, with sites required to ship a minimum of two bins unless otherwise granted an exception by PaintCare. Sites are required to keep collection bins in a secure location that is not directly accessible to the public. Depending on the location of the bins, and preference of the site, PaintCare supplies two types of bins: fiber bins (made of corrugated cardboard) and reusable bins (plastic).

### C4. Paint Acceptance Limits

PaintCare requires sites to accept at least 5 gallons of paint per customer per day. Some drop-off sites voluntarily accept more than 5 gallons; many accept up to 20 gallons per customer. A few stores accept up to 100 gallons, while some recyclers, transfer stations, and HHW sites accept unlimited volumes of latex paint.

# C5. Scheduling Bin Pick-Ups

All drop-off sites are advised to order a bin pick-up before they reach their storage capacity. Sites in urban areas receive pick-ups within five business days of a request; sites in rural areas receive pick-ups within ten business days. Many sites in high volume areas have also been placed on an automatic pick-up schedule.

#### D. COORDINATION WITH EXISTING HHW COLLECTION PROGRAMS & RETAILERS

# D1. HHW Programs

PaintCare has continued its efforts to partner with all HHW programs. As of the submission of this report, PaintCare is in the latter stages of formalizing partnerships with permanent HHW facilities in Kings and Modoc counties. Imperial County has chosen not to collect paint at their HHW facility and refers its residents and businesses to local PaintCare retail locations.

During this program year, PaintCare completed contracts with permanent HHW facilities in Mariposa and Tulare counties and has continued to build on relationships in counties where partnerships already exist, including work on new/expanded contracts with the counties of Lake, Plumas, and Siskiyou.

#### D2. Retailers

PaintCare maintains a comprehensive list of California paint retailers including independent and corporate stores. As the program has evolved, so have relationships with retailers. In addition to recruiting new sites through in-person site visits, PaintCare regional coordinators worked closely with store management and corporate contacts to set up new retail sites or transition stores that close or move.

# Section 4. Description of Goals and Activities

# **Statutory Citation**

Title 14. Division 7. Chapter 11. Article 2. Architectural Paint Recovery Program

Section 18954. Annual Report Compliance Criteria.

- (a) The annual report must contain the following:
- (4) Description of goals and activities based on the stewardship plan. State goals from the approved stewardship plan, the baseline from which goals were measured, and report on achievement during the reporting period. Describe any adjustments to goals stated in the approved stewardship plan that may be made for the upcoming reporting period and accompanying rationale for those changes. The annual report must include quantitative information and discussion on the following categories pursuant to PRC §48705(a) and PRC §48703(d):
- (A) The total volume of architectural paint sold, by type, in the state during the preceding reporting period.
- (B) The total volume of postconsumer architectural paint recovered, by type, in the state during the preceding reporting period.
- (C) Disposition of postconsumer paint collected, by type and by estimated volume, including name(s) and corporate address(es) for contracted processors for each

#### A. PROGRAM GOALS

The California Paint Stewardship Law requires PaintCare to establish goals to reduce the generation of postconsumer paint, to promote the reuse of postconsumer paint, and for the proper end-of-life management of postconsumer paint, based on current household hazardous waste program information.

This section of the report addresses architectural paint recovery and recycling goals. Section 6 (Education and Outreach) addresses postconsumer paint reduction and reuse goals.

## B. PROGRAM CONVENIENCE

As described in the Program Plan, to ensure adequate collection coverage, Geographic Information System (GIS) modeling was used determine the number and distribution of drop-off sites needed to provide a convenient program. A report detailing updates to the GIS modeling was included in the appendix of last year's report. The following convenience criteria were applied and resulted in a goal of 750 drop-off sites:

**Distribution Criterion.** To provide statewide coverage, establish sites within 15 miles of 90% of the state's population.

**Density Criterion.** To address densely populated areas, provide an additional site for every 50,000 residents of an Urbanized Area, as defined by the U.S. Census Bureau.

#### **B1.** Convenience Level

California had a fair number of HHW programs prior to implementation of the PaintCare program. However, service levels varied across the state, and many HHW programs did not accept paint (and other hazardous waste) from businesses. With the addition of more than 600 new year-round paint drop-off sites, PaintCare has made it significantly more convenient to recycle paint in the state, especially for businesses.

The combination of new year-round drop-off sites (primarily paint retailers) and partnerships with the existing year-round HHW programs provided a site within 15 miles of 98.5% of the state's population — satisfying the distribution target of the program.

The density criterion applies to Urbanized Areas with a population of 50,000 or greater – there are 57 such areas in California. Four of the larger Urbanized Areas have been subdivided into smaller regions, increasing the number of areas to 73. GIS modeling determined the target number of sites needed within each area.

In 54 of the 73 areas, the program is meeting the density criterion targets. PaintCare showed progress by meeting the target in 3 more areas and narrowing the shortfall in 7 of the remaining 19. When including supplemental sites in the analysis, 66 of 73 areas meet the targets — an increase of 4. The details for each area, including the target number of sites and coverage levels at the end of the year are included in the appendix.

Southern California has the most urbanized areas in need of additional sites. To aid in this effort, a new regional coordinator located near Los Angeles and San Bernardino counties will be starting in 2018.

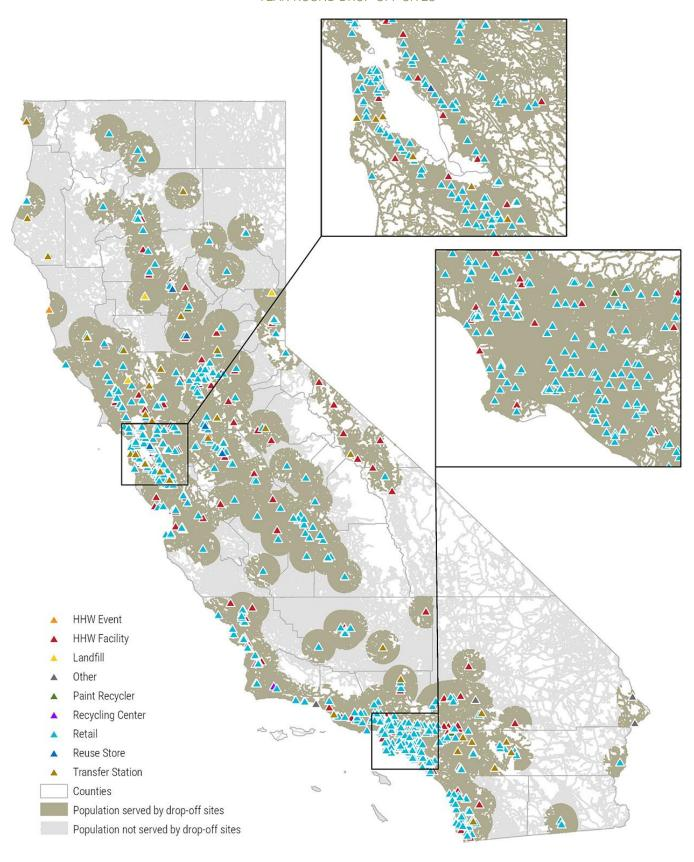
#### B2. Site Maps

Section 3 of this report described the number and types of paint drop-off sites offered by the program. The maps on the following pages show their locations.

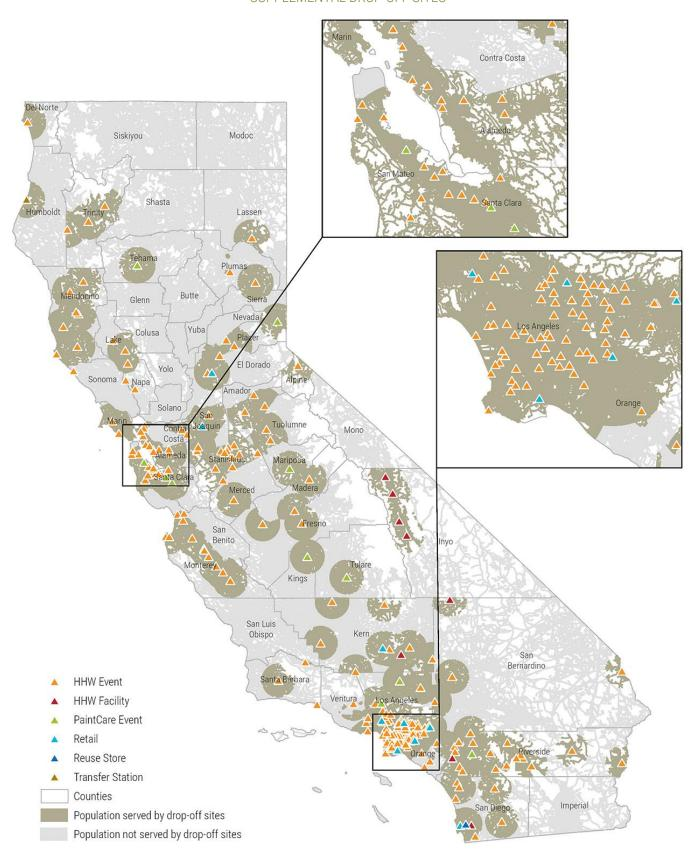
- The first map shows the locations of year-round drop-off sites and their service radius.
- The second map shows the locations of supplemental sites and their service radius.
- The third map shows both year-round and supplemental sites and their service radius.
- The fourth map shows the locations of LVP and RLVP sites.

Note: Though the LVP/RLVP service provides tremendous convenience for its users, these sites are not included in any convenience analysis because they are not public drop-off sites and therefore do not add to the program's convenience level for the general public. Similarly, door-to-door programs are also not included in any convenience analysis, nor are they included in any map since we do not track their service area.

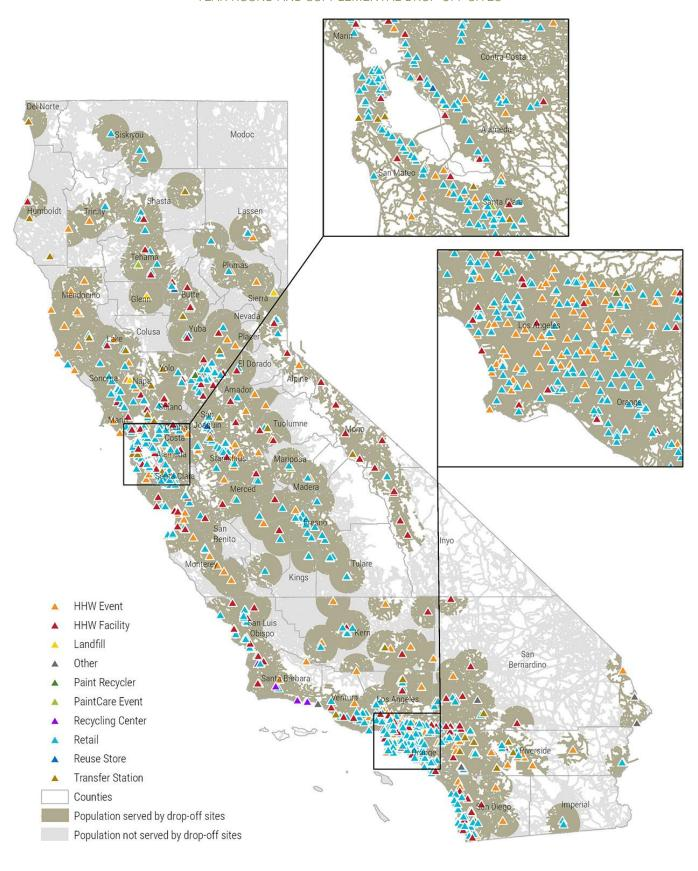
# YEAR-ROUND DROP-OFF SITES



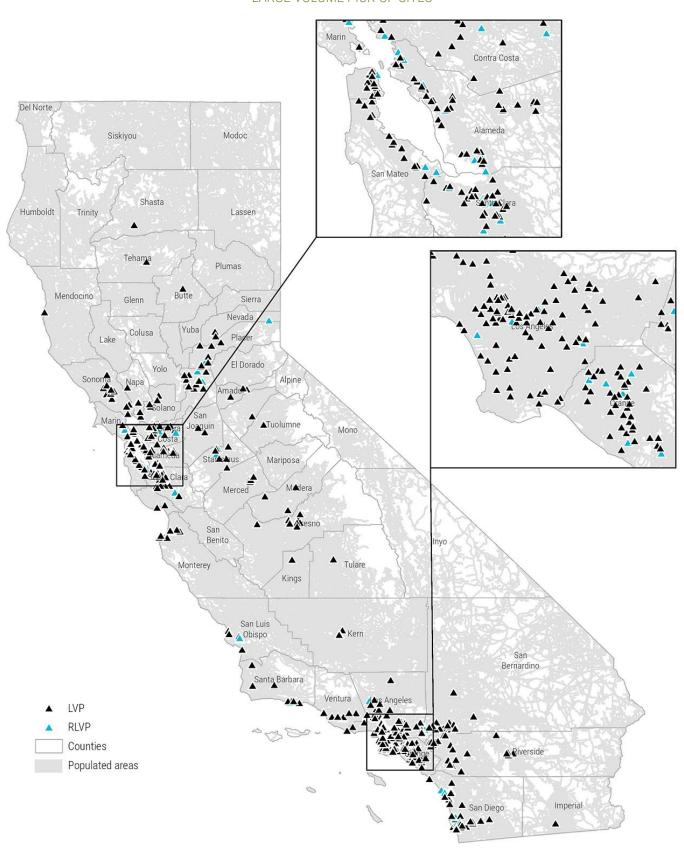
# SUPPLEMENTAL DROP-OFF SITES



# YEAR-ROUND AND SUPPLEMENTAL DROP-OFF SITES



# LARGE VOLUME PICK-UP SITES



#### C. PAINT SALES

The volume of architectural paint sold year was 71,158,122 gallons, a 2.7% increase over the previous year. The following table shows paint sales, broken out by container size categories, in each year.

#### PAINT SALES

	YEAR 2 FY2014 GALLONS	YEAR 3 FY2015 GALLONS	YEAR 4 FY2016 GALLONS	YEAR 5 FY2017 GALLONS	YEAR 6 FY2018 GALLONS	YEAR 6 FY2018 PERCENT
Half pint or smaller	34,282	39,346	39,560	32,586	27,412	<1%
Larger than half pint to less than 1 gallon	2,593,694	2,580,108	2,757,695	2,536,965	2,423,459	3%
1 Gallon	24,655,049	23,339,626	24,010,339	24,508,395	23,232,726	33%
Larger than 1 gallon up to 5 gallons	41,295,290	39,749,115	42,610,335	43,166,625	45,474,525	64%
Total Gallons	68,578,315	65,700,195	69,417,929	69,244,571	71,158,122	100%

#### D. PAINT PROCESSSED AND RECOVERY RATE

A total of 3,881,913 gallons of postconsumer architectural paint was processed during the year. A small portion of paint collected during the year has not yet been processed and is not included in this report's processing and disposition figures; a gap in the time between collection and processing occurs every year but balances out from year to year.

With nearly all HHW programs in partnership with PaintCare, year six results show steady progress toward an expected 7% recovery rate. The following tables provides the breakdown of the volume of paint processed by type and the recovery rate for each of the past five years. Recovery rate is the volume of paint collected and processed divided by the volume of paint sold in the same year. The first table also shows year-over-year changes in the volume of paint processed.

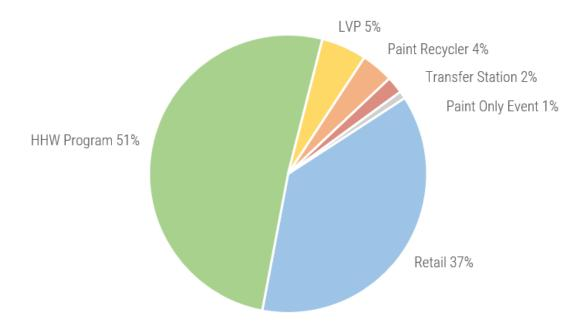
#### GALLONS PROCESSED

	YEAR 2 FY2014	YEAR 3 FY2015	YEAR 4 FY2016	YEAR 5 FY2017	YEAR 6 FY2018
Oil-Based Paint Processed, Gallons	360,949	459,079	498,277	622,417	650,988
Latex Paint Processed, Gallons	1,654,748	2,258,228	2,628,775	2,841,732	3,230,925
Total Paint Processed, Gallons	2,015, 697	2,717,307	3,127,052	3,464,149	3,881,913
Increase over Prior Year, Gallons	1,383,045	701,610	409,745	337,097	417,764
Increase over Prior Year, Percent	219%	35%	15%	11%	12%

#### RFCOVFRY RATE

	YEAR 2 FY2014	YEAR 3 FY2015	YEAR 4 FY2016	YEAR 5 FY2017	YEAR 6 FY2018
Total Paint Processed, Gallons	2,015,697	2,717,307	3,127,052	3,464,149	3,881,913
Paint Sold, Gallons	68,578,315	65,700,195	69,417,929	69,244,571	71,158,122
Recovery Rate, Percent	2.9%	4.1%	4.5%	5.0%	5.5%

This year, 53% of paint processed came from municipal programs (this includes HHW facilities and events, as well as municipal transfer stations and other municipal sites that collect paint). Paint from retail stores made up 37% of the volume, LVP/RLVPs claimed a 5% share, paint recyclers received 4% and paint-only drop-off events accounted for 0.8% as shown in the following pie chart:



### E. METHODOLOGY FOR DETERMINING VOLUMES

PaintCare was provided aggregate data by each service provider for total paint reused and processed.

For haulers, one of two methods were applied: (1) For data where the weight of paint processed was provided by recyclers to haulers, packaging weight assumptions were made by each hauler and removed from the total weights. Next, a conversion factor of 10 pounds per gallon was applied to weight data to obtain volume. (2) For data where actual volume of paint processed was provided by recyclers to haulers, no conversions were applied, and volume was reported without modification.

For HHW programs that reprocessed latex paint, data provided to PaintCare was the volume of paint reprocessed and given out to the public. If the paint was not given away in the year, even if reprocessed during the year, it was not counted in the year.

For reuse programs, data was calculated one of the following two ways: (1) containers larger than 1 quart and at least 50% full were counted and, then converted to gallons by assuming an average fullness of 75%; or, (2) containers of any size and fullness were measured and reported in gallons using an accepted methodology (with documentation provided to PaintCare upon request).

#### F. PAINT DISPOSITION AND PROCESSORS

PaintCare contracts for processing and proper end-of-life management of all PaintCare products either directly or through the program's haulers. In addition, to support the waste hierarchy of reduce, reuse, recycle, PaintCare encourages and provides financial compensation for reuse and reprocessing.

As described previously, paint was managed in the following ways:

**Latex Paint.** Reuse, recycled paint, decorative ground cover, concrete products, energy recovery, alternative daily landfill cover (ADC), and disposal.

Oil-Based Paint. Reuse, energy recovery, incineration.

The following table and figures illustrate latex and oil-based paint disposition, in order of the waste management hierarchy:

# SUMMARY OF PAINT MANAGEMENT

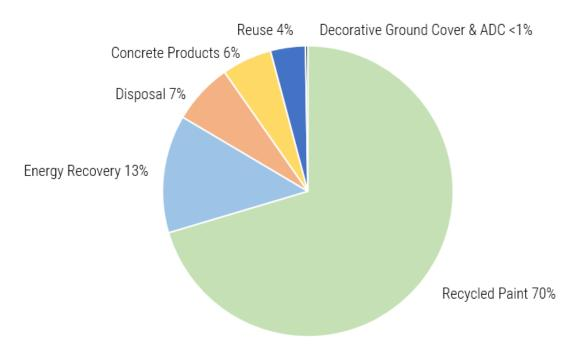
LATEX PAINT DISPOSITION	YEAR 4 FY2016 GALLONS	YEAR 4 FY2016 %	YEAR 5 FY2017 GALLONS	YEAR 5 FY2017 %	YEAR 6 FY2018 GALLONS	YEAR 6 FY2018 %
Reuse	111,843	4	131,740	5	125,669	4
Recycled Paint	1,744,380	66	1,875,586	66	2,274,397	70
Decorative Ground Cover	3,590	<1	4,844	<1	6,320	<1
Concrete Products	122,034	5	146,022	5	179,913	6
Energy Recovery	488,452	19	509,210	18	423,646	13
Alternative Daily Landfill Cover	9,700	<1	6,300	<1	1,907	<1
Disposal	148,776	6	168,030	6	219,073	7
Total Latex	2,628,775	100	2,841,732	100	3,230,925	100

# OIL-BASED PAINT DISPOSITION

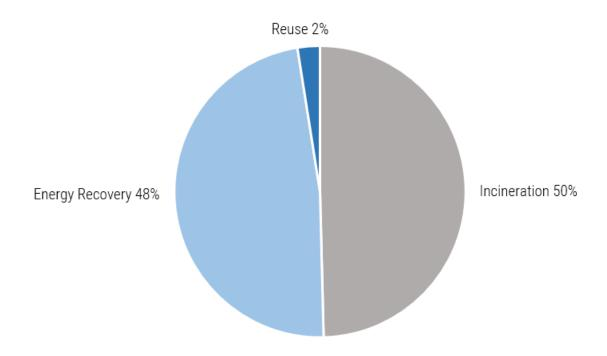
Reuse	11,444	2	17,184	3	16,181	2.5
Energy Recovery	212,229	43	261,994	42	311,884	48
Incineration	274,604	55	343,239	55	322,923	49.5
Total Oil-Based	498,277	100	622,417	100	650,988	100

# LATEX PAINT MANAGEMENT

6



# OIL-BASED PAINT MANAGEMENT



The following tables list paint processors that managed PaintCare paint during the year.

# LATEX PAINT PROCESSORS

Acrylatex Coatings & Recycling, Inc.	1000 W Kirkwall Rd, Azusa, CA 91702
Amazon Environmental, Inc.	5101 Raley Blvd, Sacramento, CA 95838
Amazon Environmental, Inc.	779 Palmyrita Ave, Riverside, CA 92507
GDB International, Inc.	6775 Speedway Blvd, Las Vegas, NV 89115
GreenSheen Paint	1626 S 51 <sup>st</sup> Ave, Phoenix, AZ 85043
Visions Environmental, LLC	4801 Feather River Blvd #20, Oroville, CA 95965
Visions Paint Recycling, Inc.	4105 S Market Ct Ste A, Sacramento, CA 95834
Visions Paint Recycling, Inc.	4481 Kilzer Ave, McClellan AFB, CA 95652
Waste Management	4785 Elati St Ste 7, Denver, CO 80216

# OIL-BASED PAINT PROCESSORS

Clean Harbors Environmental Services (Kimball Facility)	2247 South Hwy 71, Kimball, NE 69145
Clean Harbors Environmental Services (Deer Park Facility)	2027 Independence Pkwy S, La Porte, TX 77571
Clean Harbors Environmental Services (Aragonite Facility)	11600 North Aptus Road, Aragonite, UT 84029
Clean Harbors Environmental Services (El Dorado Facility)	309 American Circle, El Dorado, AR 71730
Ash Grove Cement Company	1801 North Santa Fe Ave, Chanute, KS 66720
Rineco	819 Vulcan Rd, Benton, AR 72015

# Section 5. Financing Mechanism

# **Regulatory Citation**

Title 14. Division 7. Chapter 11. Article 2. Architectural Paint Recovery Program

Section 18954. Annual Report Compliance Criteria.

- (a) The annual report must contain the following:
- (5) Financing Mechanism. The annual report shall include the total cost of implementing the architectural paint stewardship program and an evaluation of how the program's funding mechanism operated, including whether or not the funding was sufficient to recover, but not exceed, the administrative, operational, and capital costs of the manufacturer or stewardship organization's program. Include a statement that any surplus funds are put back into the program to reduce the costs of the program, including the assessment amount. Any proposed change in the amount of the architectural paint stewardship assessment must be submitted to the department for re-approval (see §18952. Submittals). If a manufacturer or stewardship organization conducts activities that are separate from the implementation and management of the California paint stewardship program, then the annual report shall include documentation on how the collection and expenditure of assessment funds shall be kept separate from other activities of the manufacturer or stewardship organization and the methodology for distribution of shared costs. Consistent with PRC §48705(a)(5), the annual report shall include the following:
- (A) Assessment amount per container
- (B) Total program cost
- (C) Capital costs
- (D) Cost(\$)/capita
- (E) Cost(\$)/gallon collected
- (F) Education/Outreach (% of total program cost)
- (G) End-of-life materials management (% of total program cost, with line items for reuse, transportation, recycling, fuel incineration, and proper disposal)
- (H) Program administration (% of total program cost, including annual administrative fee for service payments to the department)
- (I) Surplus funding, if any, and how it will be applied to reduce program costs

#### A. FINANCING MECHANISM

PaintCare maintained its financing mechanism and fully covered the cost of continuing to implement the program through the year. The funding system places an assessment (PaintCare fee) on every container of architectural paint sold in California. The fees were set at a rate to cover but not exceed the cost of implementing the California program.

Reserves have been accumulated, due to delays that took place in the first two years to sign up HHW programs. Now that nearly all the state's HHW programs take part in PaintCare, additions to the program reserve have slowed. Based on current projections, the program is likely to start using the surplus in FY2019.

#### A1. PaintCare Fee

The program utilizes the following approved fee structure.

#### PAINTCARF FFFS

CONTAINER SIZE	FEE
Half pint or smaller	\$ 0.00
Larger than half pint to smaller than 1 gallon	\$ 0.35
1 gallon	\$ 0.75
Larger than 1 gallon up to 5 gallons	\$ 1.60

### A2. Total Program Cost

Total program cost for the year was \$34,658,840

The independent financial audit of the California PaintCare program (referred to in the financial audit by its formal name, the California Architectural Paint Recovery Program) is in the appendix. Detailed information on program costs are included in the audit.

#### A3. Capital Costs

There were no capital costs during the year.

#### A4. Cost per Capita

The cost per capita for the year was \$0.87

Cost per capita was calculated using the California Department of Finance estimate of 2018 California population of 39,810,000.

# A5. Cost per Gallon

The cost per gallon (of paint processed) during the year was \$8.93, compared to \$9.36 in the previous year.

Note that PaintCare uses and reports processed volume rather than collected volume because not all paint collected during the year is delivered to a processor and/or processed during the same year.

#### A6. Education/Outreach

Education/outreach cost for the year was \$3,449,964 – 10% of total program costs.

# A7. End-of-Life Materials Management

Transportation cost for the year was \$3,497,224 – 10% of total program costs.

Processing cost for all disposition methods was \$19,592,350 for the year – 56.5% of total program costs.

Actual cost broken down by specific disposition is not available due to the format of transport and processing vendors' contract pricing, which maximizes (and charges the program for) highest-best use, generally considered to be paint-to-paint recycling at this time.

% OF TOTAL

The costs for each disposition method are estimated below:

DISPOSITION METHOD	ESTIMATED COST	PROGRAM COST (\$34,658,841)
Recycled Paint	\$11,776,549	34
Energy Recovery	\$3,807,860	11
Incineration	\$1,671,781	4.8
Disposal	\$1,144,237	3.3
Concrete Products	\$931,415	2.7
Reuse	\$219,721	0.6
Alternative Daily Landfill Cover	\$8,047	<0.1
Decorative Ground Cover	\$32,740	<0.1
Total	\$19,592,350	56.5

#### A8. Administrative Costs

Administrative costs (also called indirect costs or corporate expenses) are those that are shared by all jurisdictions that have passed a paint stewardship law, such as salaries for DC-based corporate staff who work on activities for all states. Other examples of corporate expenses include construction of data management systems, legal fees, and general communications.

The corporate allocation for each PaintCare jurisdiction is the proportion of its population relative to the population of all PaintCare jurisdictions combined. California's share of the corporate activity allocation was 64% at the end of the year. Administrative costs were \$2,679,071 or 7.7% of total program costs.

Service payments to CalRecycle are not presented as an administrative expense in the audited financial statements, but rather as a direct California operational expense. Payment to CalRecycle was \$167,633 or <1% of total program costs.

# A9. Surplus Funding

The net assets of the California program at the end of the year were \$45,853,006. Net assets are also referred to as reserves. The following table summarizes program revenue and expenses for previous years.

#### FINANCIAL SUMMARY

REVENUE	YEAR 2 FY2014	YEAR 3 FY2015	YEAR 4 FY2016	YEAR 5 FY2017	YEAR 6 FY2018
Larger than half and smaller than 1 gallon	\$ 3,631,172	\$ 3,612,151	\$ 3,860,774	\$ 3,551,751	\$ 3,392,842
1 Gallon	18,491,287	17,504,720	18,007,754	17,631,296	17,424,545
Larger than 1 gallon up to 5 gallons	13,214,493	12,719,717	13,635,307	13,813,320	14,551,848
Total revenue	35,237,602	33,834,028	35,503,835	\$34,996,367	35,369,235
EXPENSES					
Operations	16,182,408	24,280,786	29,542,078	29,860,700	31,979,769
Administrative	1,485,130	1,964,196	2,635,625	2,544,998	2,679,071
Total expenses	17,667,538	26,244,982	32,177,703	32,405,698	34,658,840
Investment allocation	n/a	62,378	1,002,624	1,728,879	1,380,251
Change in reserves	17,570,064	7,651,424	4,328,756	4,319,548	2,090,646
Reserves, beginning of the year	9,892,568	27,462,632	35,114,056	39,442,812	43,762,360
Reserves, end of the year	\$ 27,462,632	\$ 35,114,056	\$ 39,442,812	\$43,762,360	\$45,853,006

# A10. Five-Year Projections

Using observations from the Oregon program, which has continued to process more paint into its ninth year, PaintCare believes that volume in California will also continue to increase by 6-10% per year. PaintCare observed this year that paint collections increased across all site types, even with a relatively stable number of retail and HHW sites. The status of reserves and their use is reviewed below, with projections based on the following assumptions:

- Program revenue remains approximately the same as FY2018, with an estimated yearly allowance for investment allocation of approximately \$500,000.
- The cost of collection support, processing, and transportation will increase by an average of 3% per year, based on past indicators of increased expenses linked to increased collection volume.

#### FIVE YEAR PROJECTIONS

	ACTUAL	PROJECTION					
	YEAR 6 FY2018	YEAR 7 FY2019	YEAR 8 FY2020	YEAR 9 FY2021	YEAR 10 FY2022	YEAR 11 FY2023	
Revenue and Investment Allocation	\$36,749,486	\$35,691,298	\$35,779,834	\$35,779,834	\$35,779,834	\$35,779,834	
Total expenses	34,658,840	36,498,911	36,365,032	38,099,339	38,720,883	39,354,211	
Change in net assets	2,090,646	(807,613)	(855,198)	(2,319,505)	(2,941,049)	(3,574,377)	
Reserves, beginning	43,762,360	45,853,006	45,045,393	44,190,195	41,870,690	38,929,641	
Reserves, ending	\$45,853,006	\$44,045,393	\$44,190,195	\$41,870,690	\$38,929,641	\$35,355,264	
Reserves, %	132%	123%	121%	110%	100%	90%	

The projection anticipates the program achieving a 7.0% recovery rate by year 10. PaintCare continued to monitor the reserves balance closely, knowing that revenue and expenses need to be balanced over the coming years to stabilize the projected annual decline in net assets, and to maintain the target reserve amount of 100%. Current projections foresee that reserves will decline in FY2019 and each year thereafter, reaching the target amount in Year 10.

#### B. RESERVES POLICY

Reserves represent the accumulated surplus (cash and investments) of PaintCare's programs. The reserves provide each program with a balance that is sufficient to pay its bills in times of either higher than expected paint collection (higher expenses), lower than expected paint sales (lower revenue), or a combination of the two.

PaintCare's Reserves Policy establishes a target reserve as a percentage of annual expenses. It also sets a range with minimum and maximum thresholds. If the reserves fall below the minimum threshold or rise beyond the maximum threshold, an evaluation of the program's expenses and revenue will be performed to determine if changes are needed in operations, outreach, and/or the fee structure to bring the reserve balance within range.

Previously, the PaintCare Board of Directors had established a target reserve of 50% of annual expenses with a minimum threshold of 16% (i.e., two months) of expenses and a maximum of 75% (i.e., nine months).

In April 2018, the Board of Directors increased the target to 100% of annual expenses. The minimum threshold was changed to 75% (i.e., nine months) of expenses and the maximum was changed to 125% (i.e., 15 months).

This decision was made after an examination of how reserve levels have fluctuated for existing programs, particularly those with sustained growth and costs. The analysis showed that if a fee reduction were to be implemented when a 50% reserve level is reached, programs would likely need to reverse course and implement a fee increase within a few years. Therefore, a higher reserve level provides better stability for the programs and for those affected by a fee change. A larger reserve also mitigates the risk of an extensive timeframe for receiving approval of fee changes. It also provides better financial security for individual state programs as they move from utilizing an organization-wide bank account to individual limited liability companies with separate banks accounts, whereby borrowing of funds during times of deficit may be costlier.

PaintCare has also confirmed that a 12 months reserve target is not uncommon for non-profit organizations, including other stewardship organizations.

At the end of the year, the program had exceeded the target reserve. However, despite the surplus, until a consistent level of paint collection is reached, it is premature to consider changes to the current fee structure. The California program is still in a growth phase and PaintCare anticipates increasing collection volumes and costs for several years as awareness about the program increases and additional sites join the program.

# C. INVESTMENT ACTIVITY

PaintCare invests a portion of its reserves (from most PaintCare programs) in a financial portfolio. PaintCare maintains investments for all programs in a single portfolio. Claim of ownership in the investment portfolio was shared by all participating programs and allocated among them based on relative net asset balances. Programs that have positive net asset balances have a claim on the assets invested in the portfolio; programs with negative net asset balances carry a liability representing an amount due to the portfolio.

#### D. FORMATION OF LIMITED LIABILITY COMPANIES

In 2015, to better separate each state program in terms of liability and financial independence, PaintCare began implementing a plan to transition operations for each program from PaintCare Inc. to a wholly-owned subsidiary company dedicated to managing that particular program. It has completed this process for Connecticut and Rhode Island. The remaining programs continue as before. While this process has taken longer than expected, PaintCare still plans to transition the remaining jurisdictions to sole-member limited liability companies over the course of the next two to three years.

# Section 6. Education and Outreach

# **Regulatory Citation**

Title 14. Division 7. Chapter 11. Article 2. Architectural Paint Recovery Program

Section 18954. Annual Report Compliance Criteria.

- (a) The annual report must contain the following:
- (6) Education and Outreach. Describe educational and outreach activities in context of those identified in the stewardship plan. Provide a description of educational materials that were provided to retailers, consumers, and contractors during the reporting period and provide electronic examples of these materials. Identify any method(s) used to determine the effectiveness of educational and outreach efforts (e.g., surveys, hits on specific web pages, number of participants at events, etc.), if applicable. These education and outreach materials may include, but are not limited to, any of the following per PRC §48703(e):
- (A) Signage that is prominently displayed and easily visible to the consumer.
- (B) Written materials and templates of materials for reproduction by retailers to be provided to contractors and consumers at the time of purchase or delivery or both.
- (C) Promotional materials or activities, or both, that explains the purpose of paint stewardship and the means by which it is being carried out.
- (D) Links to website(s) created and maintained by the stewardship organization.

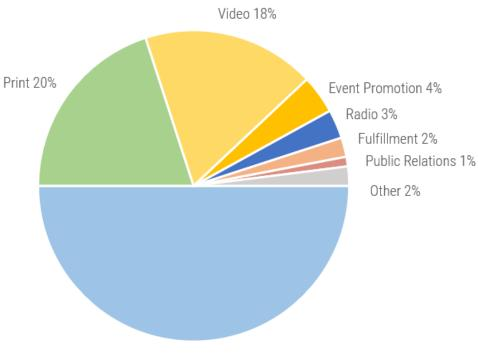
#### **INTRODUCTION**

PaintCare's education and outreach efforts focus on building awareness of the program and encompass four primary messages: reduce, reuse, recycle, which PaintCare has modified to "Buy right, Use It Up, Recycle the Rest" and proper disposal. PaintCare is committed to providing robust and successful education and outreach using a variety of communication tools. The outreach activities conducted during the year are described in this section.

Most creative work is done by PaintCare's in-house communications team. PaintCare's marketing firm for the California program, Civilian Agency of San Diego, handles most of the advertising purchases. PaintCare focuses on Demographic Market Areas (DMA) to customize the mix of media purchasing to the populations of each DMA. PaintCare, through its marketing firm, developed plans for each of the 14 DMAs incorporating all 58 counties in California. The plans considered different audiences in each market and determined the appropriate mix of media to reach the most people.

The main objective of outreach was to drive the public to PaintCare's website to find a drop-off site using PaintCare's site locator search tool. The relative amount of spending dedicated to outreach activities about the California program are summarized in the following pie chart:

#### RELATIVE SPENDING ON OUTREACH ACTIVITIES



Digital and Social 50%

#### A. SIGNAGE DISPLAYED TO CONSUMERS

PaintCare developed a number of signs for drop-off sites to help them inform the public about the program, screen PaintCare products, and address concerns they have about illegal dumping. Drop-off sites may order the following signs: PaintCare products (English/Spanish), Program Partner, Combination (program partner with simplified products list), No Dumping, and Please Wait for Assistance. These signs can now be found online at www.paintcare.org/signs.



#### B. WRITTEN MATERIALS FOR CONTRACTORS AND CONSUMERS

#### B1. Fulfillment of Orders for Written Materials

PaintCare continued to distribute printed materials to retailers to help inform consumers in their stores. These materials include program brochures, mini cards, fact sheets (for painting contractors and the LVP service), and program posters.

During the year, PaintCare fulfilled 386 requests for materials by mail, and the California regional coordinators delivered materials in person during site visits. PaintCare distributed a total of 48,314 brochures, mini cards, fact sheets, and posters during the year.

PaintCare also provided counter mats to retailers to use in the paint department to reference when customers have questions. The counter mat is popular with retailers and more likely than the poster to be seen by customers while they wait for their paint to be mixed.

Larger versions of the materials shown below are included in the appendix and available on PaintCare's website.



Brochure, Mini Card, Program Poster, Counter Mat, and Fact Sheets

#### **B2.** Translations

PaintCare translates consumer brochures and fact sheets into languages of known ethnic groups in the state, especially those in the painting business, and upon request from paint retailers or other stakeholders. During the year, PaintCare streamlined its translated brochures into universal versions (no longer state-specific) in order to make all them available to all states/jurisdictions. These include Amharic, Arabic, Armenian, Chinese, Farsi, French, Hmong, Khmer, Korean, Lao, Polish, Portuguese, Russian, Somali, Spanish, Thai, Turkish, and Vietnamese. Additionally, some widely used fact sheets have been translated and are available to all states. These include the LVP Fact Sheet, which is available in Spanish, and the Painting Contractors Fact Sheet, which is available in 11 languages other than English.

#### B3. Additional Fact Sheets for Stakeholders

Several fact sheets are available on PaintCare's website for different target audiences, and printed versions are distributed upon request. Minor updates are made throughout the year. Current versions of these fact sheets on PaintCare's website:

- How Does the California Paint Stewardship Program Affect Paint Retailers?
- How to Become a Retail Drop-Off Site
- About PaintCare Fees
- Information for HHW Programs
- Information for Solid Waste Transfer Stations, Recycling Facilities, and Landfills
- Reuse Programs Compensation and Reporting

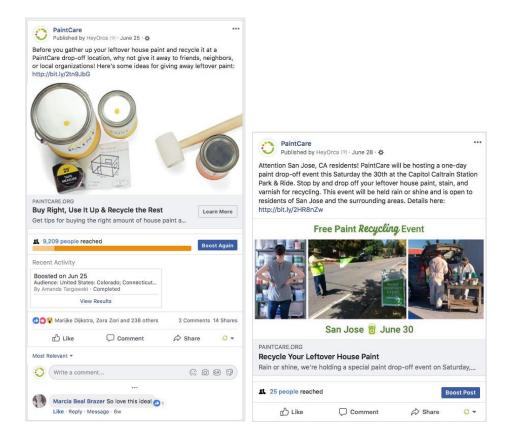
#### C. PROMOTIONAL MATERIALS/ACTIVITIES EXPLAINING PRODUCT STEWARDSHIP

#### C1. Press Releases and Earned Media

PaintCare issued a statewide press release in October 2017 to celebrate the program's five-year milestone; a statewide press release in November 2017 about the previous year's annual report; and a number of local media releases in areas where PaintCare events were being held or new drop-off sites were established. The releases garnered nine online articles and radio interviews on local news sites. They included *Moonshine Ink* in Truckee for a general article on paint recycling, *Valley News* in Hemet for an upcoming local drop-off event, and KHTS 98.1 FM in Santa Clarita for an interview with one of PaintCare's regional coordinators, Brandon Zarrahy.

#### C2. Facebook

PaintCare's Facebook presence increased during the year. Facebook posts focused on painting tips, using up leftover paint, buying the right amount of paint for a project, home improvement, PaintCare drop-off events, and program milestones, in addition to recycling paint and finding a PaintCare drop-off site. Facebook followers increased from about 88,500 to about 89,500 in the year (the FY2017 Annual Report incorrectly overstated a tally of more than 89,000). More than half of PaintCare's followers are from California. Two examples of PaintCare's Facebook posts are shown below:



### C3. Commercial Radio, Audio Streaming, and Podcasts

From July to November 2017 and March to June 2018, PaintCare utilized streaming audio and podcasts. PaintCare ran an audio commercial based on the following script:

"Is your garage full of old paint that you'll never use? I know mine is. Avocado Green, Hot Pink, Antique White? (That is a nice shade of white, though.) You know, it's easy to recycle paint all over California. Keep what you need and recycle the rest. Find a drop off site near you at PaintCare dot org"

PaintCare did not run traditional commercial radio spots this year in favor of other tactics recommended by its media agency based on optimizing return-on-investment.

#### C4. Public Radio

PaintCare sponsored KQED-FM's California Report program monthly throughout the year. Since the California Report is picked up by numerous public radio stations throughout the state, PaintCare's message ran over 1,300 times on 19 public radio organizations in over 70 cities. Additionally, an accompanying digital banner advertisement was placed on KQED's website. An example of public radio script follows:

"<Station Name> is brought to you by PaintCare. With over 800 year-round drop-off locations throughout the state, PaintCare makes it easy for households and businesses to recycle their leftover paint. PaintCare — Keep what you need and recycle the rest. Learn more at PaintCare dot org."

#### C5. Print Advertising

Shared Mail. PaintCare used RedPlum circulars wherever they were available to list local drop-off sites. RedPlum is a shared mail company that provides print-based advertising throughout most of California and has proven to be an excellent alternative to newspaper advertising. In most cases, RedPlum advertising can be more targeted than newspapers, because clusters of ZIP codes are grouped together and can receive a custom advertisement in mail circulars. A different ad design was used to list only those PaintCare drop-off sites located in the same ZIP codes as a circular's distribution area. In some areas where a large percentage of the population was Spanish-speaking and retailers had requested brochures or signage in Spanish, the ads were bilingual.

**Newspaper.** In parts of the state where shared mail advertising through Red Plum was not available, PaintCare placed ads with sites listed in local newspapers, as shown in the ad below, left. PaintCare also used newspaper advertising to promote each PaintCare event held during the year.



Newspaper (left) and Bilingual Red Plum (left) Advertisements to Promote Drop-off Sites

Magazines: This year PaintCare ran a set of magazine ads about recycling leftover paint, storing paint properly, buying the right amount of paint, and using up paint. The ads ran in a variety of magazines including MNI, a group of publications that includes *Country Living*, *Elle Décor*, *House Beautiful*, *More*, *Real Simple*, *This Old House*, and *Traditional Home*.



Sample MNI Magazine Ads

#### C6. Television and Online Video

Monthly throughout the year PaintCare ran online video commercials. PaintCare used several video assets, including its "Touch-ups" advertisement, showing a woman whose child has drawn on the wall. When she looks for paint she has been saving for touchups, she sees that she has much more leftover paint than she needs and recycles the rest. Two versions of the "Touch-ups" television commercial (15 and 30 seconds) were used as "pre-roll" videos (those that a user sees when they are on a website before they can proceed) or embedded into online advertising.

PaintCare did not run cable television spots this year due to a combination of high market costs and better performance of other tactics.



Still Frames from "Touch-ups" Video

#### C7. Online Advertising

PaintCare dedicated about 64% of its media budget to digital advertising on websites and social media during the year, including the online video campaigns mentioned above. Online banner ads in a variety of standard dimensions were also used in all markets throughout the year. Spanish language ads were run in addition to English. Two examples are shown below.



#### C8. Joint Outreach Projects with Local Government

PaintCare welcomes the opportunity to work with local HHW programs on outreach projects. PaintCare provides creative support and funding in the form of reimbursement for projects that are preapproved. PaintCare did not receive any requests for joint projects this year. Staff will continue seeking new opportunities for joint outreach in the future.

#### D. Website

Nearly all PaintCare advertising and outreach efforts direct the public to PaintCare's website for more information and to find a local paint drop-off site. PaintCare's website is updated throughout the year. The website is easy to navigate and features topics on buying the right amount of paint, storage tips, reuse tips, and recycling. It has special pages for manufacturers and a general section for retailers, explains what products are covered by the program, and has a California-specific page with tabs for different audiences (Everyone, Contractors, Retailers, Waste Facilities, and Official Docs).

The most frequently visited part of the website is the site locator tool which can be used to find a PaintCare drop-off site in California and states with PaintCare programs. In non-PaintCare states, the locator provides paint recycling or disposal programs, which are mostly HHW programs.

Website traffic from California was highest in August 2017 at the end of four months of summer advertising. Traffic was the lowest in January which is partly due to seasonality and less advertising in the winter months. The rest of the year, traffic was relatively even.

#### MONTHLY WEBSITE TRAFFIC FROM CALIFORNIA



#### E. AWARENESS SURVEY

PaintCare conducted a baseline awareness survey online in June 2013, using SurveyMonkey. The survey has been repeated in June each year. A summary of results from the most recent four surveys are included the appendix. This survey is used to evaluate changes over time in the level of awareness by the public about paint recycling options. PaintCare is especially interested in the questions related to how much paint people store in their homes and whether they know where to recycle unwanted paint. Highlights from the four annual surveys are listed below.

- The percentage of respondents who said they know that paint can be recycled has increased over time.
- The number of respondents who reported that the paint in their home came from either (1) someone they hired to paint left it behind, or (2) it was there when they moved in, has trended downward. With many easy-to-find year-round drop-off sites open several days a week, it may be that painting contractors are more likely to take away leftover paint when the job is done, and home sellers are more likely to clean out their old paint storage areas throughout the year or when they get ready to sell.
- The percentage of respondents who said they had (or would) take unwanted paint to an HHW program has trended downward and the percentage who said they had (or would) take it to a paint store has trended upward. Prior to PaintCare, very few paint stores took back paint, so this is an indicator of awareness of the options provided by PaintCare's retail partners.
- The percentage of respondents who said they know where to take paint for recycling or disposal has trended upward.

### Section 7. Audits

#### **Regulatory Citation**

Title 14. Division 7. Chapter 11. Article 2. Architectural Paint Recovery Program

Section 18954. Annual Report Compliance Criteria.

- (a) The annual report must contain the following:
- (7) Audits. The annual report shall include an independent financial audit of the California Architectural Paint Recovery Program funded from the paint stewardship assessment. The audit shall be conducted in accordance with auditing standards generally accepted in the United States of America, and standards set forth in Government Auditing Standards issued by the Comptroller General of the United States. The financial audit submitted to the department shall be prepared by an Independent Certified Public Accountant (CPA). The CPA shall not perform non-audit services for the manufacturer or stewardship organization that would impair independence as defined in the Government Auditing Standards issued by the Comptroller General of the United States (e.g., accounting services, development of internal controls, management decisions). The independent financial audit shall include:
- (A) California Architectural Paint Recovery Program financial statements, as required by GAAP.
- (B) An opinion on the manufacturer or stewardship organization's compliance with the financial aspects of PRC §48700 and Title 14, Division 7, Chapter 11, Article 2 of the California Code of Regulations.
- (C) Findings and recommendations as they relate to the financial aspects of the Architectural Paint Recovery Program.
- (D) Management Letter, if issued, by the manufacturer or stewardship organization's CPA.

#### **Audit**

An independent financial audit was conducted of the California PaintCare program by Rogers & Company PLLC. This independent CPA firm conducted the audit in accordance with auditing standards generally accepted in the United States of America. Those standards require that the firm plan and perform the audit to obtain reasonable assurance about whether the financial statements are free of material misstatements. The audit process includes examining, on a test basis, evidence supporting the amounts and disclosures in the financial statements. The audit also includes assessing the accounting principles used and significant estimates made by management, as well as evaluating the overall financial statement presentation. In Rogers & Company's opinion, the financial statements of the California PaintCare program present fairly, in all material respects, the financial position as of June 30, 2018, and the changes in its net assets and its cash flows for the year then ended in conformity with accounting principles generally accepted in the United States of America.

The independent financial audit report of the California PaintCare program is in the appendix and addresses all requirements of Title 14, Section 18954(a)(7) of the California Code of Regulations as listed above.

Appendix Section A



### FY2018 PAINTCARE SITES IN CALIFORNIA - PAGE 1 OF 52

City/Town	Site Name	Address	Туре
Year-Round Sites	827 Sites		
ALAMEDA COUNTY (2	28)		
Alameda	Kelly-Moore	649 Pacific Ave	Retail
Albany	Kelly-Moore	969 San Pablo Ave	Retail
Berkeley	Orchard Supply Hardware	1025 Ashby Ave	Retail
Castro Valley	Kelly-Moore	3090 Castro Valley Blvd	Retail
Dublin	Sherwin-Williams	6309 Dougherty Rd	Retail
Fremont	City of Fremont HHW Facility	41149 Boyce Rd	HHW Facility
Fremont	Kelly-Moore	3954 Decoto Rd	Retail
Fremont	Kelly-Moore	4640 Auto Mall Pkwy	Retail
Fremont	Orchard Supply Hardware	5130 Mowry Ave	Retail
Hayward	Alameda County HHW Facility	2091 W Winton Ave	HHW Facility
Hayward	Dunn-Edwards	22470 Foothill Blvd	Retail
Hayward	Kelly-Moore	28722 Mission Blvd	Retail
Hayward	Sherwin-Williams	20911 Foothill Blvd	Retail
Livermore	Alameda County HHW Facility	5584 La Ribera St	HHW Facility
Livermore	Kelly-Moore	3981 First St	Retail
Livermore	Orchard Supply Hardware	1450 First St	Retail
Oakland	Alameda County HHW Facility	2100 E Seventh St	HHW Facility
Oakland	Cole Hardware	5533 College Ave	Retail
Oakland	Habitat for Humanity Restore	9235 San Leandro St	Reuse Store
Oakland	Kelly-Moore	4156 Telegraph Ave	Retail
Oakland	Kelly-Moore	4917 International Blvd	Retail
Oakland	PPG Paints	3356 Piedmont Ave	Retail
Oakland	Sherwin-Williams	559 66th Ave	Retail
Pleasanton	Kelly-Moore	4877 Hopyard Rd	Retail
Pleasanton	Orchard Supply Hardware	4555 Rosewood Dr	Retail
San Leandro	Creative Paint	1120 Davis St	Retail
San Leandro	Orchard Supply Hardware	300 Floresta Blvd	Retail
San Lorenzo	Kelly-Moore	15611 Hesperian Blvd	Retail
AMADOR COUNTY (2	)		
lone	Amador County HHWCF	6500 Buena Vista Rd	HHW Facility
Jackson	Kelly-Moore	11990 W Highway 88	Retail
BUTTE COUNTY (10)			
Chico	Butte County HHWCF	1101 Marauder St	HHW Facility
Chico	Butte County HHWCF	1101 Marauder St	ŀ



### FY2018 PAINTCARE SITES IN CALIFORNIA - PAGE 2 OF 52

City/Town	Site Name	Address	Type
Chico	Habitat for Humanity Restore	220 Meyers St	Reuse Store
Chico	Kelly-Moore	1221 Mangrove Ave	Retail
Chico	Orchard Supply Hardware	231 W East Ave	Retail
Chico	Sherwin-Williams	2412 Cohasset Rd	Retail
Gridley	Ord Ranch Road Transfer Station	119 Ord Ranch Rd	Transfer Station
Oroville	Better Deal Exchange	1845 Mitchell Ave	Retail
Oroville	Butte Colusa Counties HHW Facility	2720 S Fifth Ave	HHW Facility
Oroville	Visions Environmental	4801 Feather River Blvd	Paint Recycler
Paradise	Town of Paradise HHW Facility	920 American Way	HHW Facility
CALAVERAS COUNTY (	1)		
Milton	Rock Creek Solid Waste & HHW Facility	/ 12021 Hunt Rd	HHW Facility
CONTRA COSTA COUN	TY (24)		
Antioch	Kelly-Moore	1014 Fitzuren Rd	Retail
Antioch	Sherwin-Williams	4102 Lone Tree Way	Retail
Antioch	Sherwin-Williams	3505 Deer Valley Rd	Retail
Brentwood	Kelly-Moore	2480 Sand Creek Rd	Retail
Clayton	Sherwin-Williams	5443 Clayton Rd	Retail
Concord	Kelly-Moore	5600 Imhoff Dr	Retail
Concord	Orchard Supply Hardware	5424 Ygnacio Valley Rd	Retail
Concord	PPG Paints	2260 Commerce Ave	Retail
Concord	Sherwin-Williams	1241 Diamond Way	Retail
Concord	Sherwin-Williams	1776 Arnold Industrial Way	Retail
El Cerrito	RecycleMore Satellite HHW Facility	7501 Schmidt Ln	HHW Facility
Martinez	Central Contra Costa HHW Facility	4797 Imhoff Pl	HHW Facility
Moraga	Orchard Supply Hardware	1550 Canyon Rd	Retail
Pinole	Orchard Supply Hardware	1440 Fitzgerald Dr	Retail
Pittsburg	Delta Diablo HHW Facility	2550 Pittsburg Antioch Hwy	HHW Facility
Pleasant Hill	Dunn-Edwards	555 Contra Costa Blvd	Retail
Pleasant Hill	Kelly-Moore	1725 Contra Costa Blvd	Retail
Pleasant Hill	Orchard Supply Hardware	155 Crescent Plaza	Retail
Richmond	West Contra Costa HHW Facility	101 Pittsburg Ave	HHW Facility
San Pablo	Kelly-Moore	14500 San Pablo Ave	Retail
San Ramon	Kelly-Moore	2050 San Ramon Valley Blvd	Retail
San Ramon	Orchard Supply Hardware	3181 Crow Canyon Place	Retail
Walnut Creek	Kelly-Moore	2700 N Main St	Retail



### FY2018 PAINTCARE SITES IN CALIFORNIA - PAGE 3 OF 52

City/Town	Site Name	Address	Type
Walnut Creek	Walnut Creek Hardware	2044 Mt Diablo Blvd	Retail
DEL NORTE COUNTY (1)			
Crescent City	Del Norte County Transfer Station	1700 State St	Transfer Station
EL DORADO COUNTY (7	)		
Cameron Park	Churchills Do It Best Hardware	2514 Cameo Dr	Retail
El Dorado Hills	El Dorado Hills Fire Station	3670 Bass Lake Rd	HHW Facility
El Dorado Hills	Sherwin-Williams	1091 White Rock Rd	Retail
Placerville	El Dorado Disposal	4100 Throwita Way	HHW Facility
Placerville	Sherwin-Williams	693 Main St	Retail
South Lake Tahoe	Kelly-Moore	2317 Lake Tahoe Blvd	Retail
South Lake Tahoe	South Tahoe Refuse & Recycling	2140 Ruth Ave	HHW Facility
FRESNO COUNTY (22)			
Clovis	Dunn-Edwards	1710 Clovis Ave	Retail
Clovis	Orchard Supply Hardware	147 W Shaw Ave	Retail
Coalinga	Coalinga Hardware	109 N Fifth St	Retail
Firebaugh	Firebaugh Hardware	1680 N St	Retail
Fowler	Fowler Ace Hardware	113 E Main St	Retail
Fresno	Dunn-Edwards	4916 N Blackstone Ave	Retail
Fresno	Kelly-Moore	4295 N Blackstone Ave	Retail
Fresno	Orchard Supply Hardware	1536 E Champlain Dr	Retail
Fresno	Orchard Supply Hardware	5445 N Blackstone Ave	Retail
Fresno	Orchard Supply Hardware	5653 E Kings Canyon Rd	Retail
Fresno	Orchard Supply Hardware	6055 N Figarden Dr	Retail
Fresno	PPG Paints	6679 N Blackstone Ave	Retail
Fresno	Sherwin-Williams	6584 N Blackstone Ave	Retail
Fresno	Sherwin-Williams	4424 N Blackstone Ave	Retail
Fresno	Sherwin-Williams	5459 E Lamona Ave	Retail
Kerman	Fresno HHW Facility	18950 W American Ave	HHW Facility
Prather	Canyon Fork Ace Hardware	29181 Auberry Rd	Retail
Reedley	Golden Valley Ace Hardware	975 E Manning Ave	Retail
Reedley	Reedley Lumber & Ace Hardware	1547 G St	Retail
San Joaquin	Harralson Hardware	21959 W Colorado Rd	Retail
Sanger	Sanger Paint Supply	730 N St	Retail
Selma	Nelsons Ace Hardware	2051 High St	Retail



### FY2018 PAINTCARE SITES IN CALIFORNIA - PAGE 4 OF 52

City/Town	Site Name	Address	Type
GLENN COUNTY (1)			
Artois	Glenn County Landfill	5700 County Rd 33	Landfill
HUMBOLDT COUNTY (5)			
Eureka	Humboldt County HW Facility	1059 W Hawthorne St	HHW Facility
Eureka	PPG Paints	600 J St	Retail
Eureka	Sherwin-Williams	707 E St	Retail
Fortuna	Eel River Resource Recovery	965 Riverwalk Dr	Transfer Station
Redway	Eel River Resource Recovery	3810 Conservation Camp Rd	Transfer Station
IMPERIAL COUNTY (2)			
El Centro	Sherwin-Williams	1950 S Fourth St	Retail
Imperial	Sherwin-Williams	2413 Marshall Rd	Retail
INYO COUNTY (1)			
Bishop	High Country Lumber	444 S Main St	Retail
KERN COUNTY (10)			
Bakersfield	Bakersfield Paint & Wallpaper	3500 Wible Rd	Retail
Bakersfield	Bakersfield Special Waste Facility	4951 Standard St	HHW Facility
Bakersfield	Dunn-Edwards	9680 Hageman Rd	Retail
Bakersfield	Dunn-Edwards	3929 Ming Ave	Retail
Bakersfield	PPG Paints	3000 Brundage Ln	Retail
Bakersfield	Sherwin-Williams	3528 Ming Ave	Retail
Bakersfield	Sherwin-Williams	2660 Oswell St	Retail
Ridgecrest	Ridgecrest Special Waste Facility	3301 W Bowman Rd	HHW Facility
Taft	Coopers True Value Home Center	407 Ninth St	Retail
Tehachapi	Tehachapi Recycling	416 N Dennison Rd	Transfer Station
KINGS COUNTY (1)			
Hanford	Orchard Supply Hardware	700 N 11th Ave	Retail
LAKE COUNTY (5)			
Clearlake	Four Corners True Value	14975 Olympic Dr	Retail
Clearlake	South Lake Refuse & Recycling	16015 Davis Ave	Transfer Station
Lakeport	Lakeport Transfer Station	230 Soda Bay Rd	HHW Facility
Lakeport	Plaza Paint & Supplies	555 S Main St	Retail
Middletown	Hardesters Market & Hardware	21088 Calistoga Rd	Retail



### FY2018 PAINTCARE SITES IN CALIFORNIA - PAGE 5 OF 52

City/Town	Site Name	Address	Type
LASSEN COUNTY (2)			
Susanville	Billington Ace Hardware	2950 Main St	Retail
Susanville	Susanville Paint Center	2217 Main St	Retail
LOS ANGELES COUNTY	(125)		
Agoura Hills	Agoura Paint	29130 Roadside Dr	Retail
Alhambra	Dunn-Edwards	1435 W Valley Blvd	Retail
Artesia	Dunn-Edwards	11645 South St	Retail
Artesia	Sherwin-Williams	11405 Artesia Blvd	Retail
Artesia	Shilpark Paint	11521 Artesia Blvd	Retail
Azusa	Acrylatex Coatings & Recycling	1001 W Kirkwall Rd	Paint Recycler
Burbank	Dunn-Edwards	2420 W Burbank Blvd	Retail
Burbank	Sherwin-Williams	814 N Victory Blvd	Retail
Canoga Park	Dunn-Edwards	7003 Topanga Canyon Blvd	Retail
Canoga Park	Sherwin-Williams	6849 Topanga Canyon Blvd	Retail
Canyon Country	Sherwin-Williams	21021 Soledad Canyon Rd	Retail
Cerritos	Orchard Supply Hardware	13233 South St	Retail
Cerritos	Vista Paint	10717 E South St	Retail
Chatsworth	Sherwin-Williams	10230 Mason Ave	Retail
City of Industry	Dunn-Edwards	1482 S Azusa Ave	Retail
City Of Industry	Sherwin-Williams	1165 Wright Way	Retail
Commerce	Sherwin-Williams	5461 Telegraph Rd	Retail
Culver City	Dunn-Edwards	5777 W Washington Blvd	Retail
Culver City	Orchard Supply Hardware	11441 Jefferson Blvd	Retail
Culver City	Sherwin-Williams	11513 Jefferson Blvd	Retail
Downey	Sherwin-Williams	9788 Firestone Blvd	Retail
El Monte	El Monte HHW Collection Center	3990 Arden Dr	HHW Facility
Encino	Dunn Edwards	15630 Ventura Blvd	Retail
Gardena	Scotch Paint	555 W 189th St	Retail
Gardena	Sherwin-Williams	17500 S Main St	Retail
Glendale	Dunn-Edwards	501 E Broadway	Retail
Glendale	Glendale Environmental Management	780 Flower St	HHW Facility
Glendale	Sherwin-Williams	1000 E Colorado St	Retail
Glendora	Dunn-Edwards	630 S Grand Ave	Retail
Glendora	Mission Ace Hardware	531 S Glendora Ave	Retail
Glendora	Sherwin-Williams	651 S Grand Ave	Retail



### FY2018 PAINTCARE SITES IN CALIFORNIA - PAGE 6 OF 52

City/Town	Site Name	Address	Туре
Granada Hills	Orchard Supply Hardware	18060 Chatsworth St	Retail
Hermosa Beach	Dunn-Edwards	2775 Pacific Coast Hwy	Retail
Hollywood	Anawalt Do it Best Lumber	1001 N Highland Ave	Retail
Hollywood	Orchard Supply Hardware	4905 Hollywood Blvd	Retail
La Crescenta	Orchard Supply Hardware	3100 Foothill Blvd	Retail
La Verne	Orchard Supply Hardware	2244 Foothill Blvd	Retail
Lakewood	Orchard Supply Hardware	6440 South St	Retail
Lancaster	City of Lancaster ABOP	615 W Ave H	Transfer Station
Lancaster	PPG Paints	43639 Tenth St W	Retail
Lancaster	Sherwin-Williams	1206 Commerce Center Dr	Retail
Lawndale	Dunn-Edwards	15300 Hawthorne Blvd	Retail
Lawndale	PPG Paints	16401 Hawthorne Blvd	Retail
Lawndale	Shilpark Paint	15617 Hawthorne Blvd	Retail
Lawndale	Vista Paint	16325 Hawthorne Blvd	Retail
Long Beach	Dunn-Edwards	2533 N Lakewood Blvd	Retail
Long Beach	Orchard Supply Hardware	4100 Carson St	Retail
Long Beach	Sherwin-Williams	2925 N Bellflower Blvd	Retail
Long Beach	Vista Paint	3405 E Artesia Blvd	Retail
Los Angeles	Anawalt Lumber	11060 W Pico Blvd	Retail
Los Angeles	Dunn-Edwards	11710 Santa Monica Blvd	Retail
Los Angeles	Dunn-Edwards	2001 S Hoover St	Retail
Los Angeles	Dunn-Edwards	7064 W Sunset Blvd	Retail
Los Angeles	Dunn-Edwards	401 S Vermont Ave	Retail
Los Angeles	LAG SAFE Center	4600 Colorado Blvd	HHW Facility
Los Angeles	Mega Paints	1633 W Washington Blvd	Retail
Los Angeles	Orchard Supply Hardware	2020 S Bundy Dr	Retail
Los Angeles	Orchard Supply Hardware	415 S La Brea Ave	Retail
Los Angeles	Sherwin-Williams	805 N Highland Ave	Retail
Los Angeles	Sherwin-Williams	1367 Venice Blvd	Retail
Los Angeles	Sherwin-Williams	1790 Westwood Blvd W	Retail
Los Angeles	Sherwin-Williams	883 N Western Ave	Retail
Los Angeles	Sherwin-Williams	126 S Vermont Ave	Retail
Los Angeles	Sherwin-Williams	1404 S La Cienega Blvd W	Retail
Los Angeles	Shilpark Paint	11240 W Olympic Blvd	Retail
Los Angeles	UCLA SAFE Center	550 Charles E Young Dr	HHW Facility
Los Angeles	Vista Paint	4225 W Pico Blvd	Retail



### FY2018 PAINTCARE SITES IN CALIFORNIA - PAGE 7 OF 52

City/Town	Site Name	Address	Туре
Los Angeles	Washington SAFE Center	2649 E Washington Blvd	HHW Facility
Malibu	Malibu Hardware & Supply	3730 Cross Creek Rd	Retail
Marina Del Rey	Dunn-Edwards	4082 Lincoln Blvd	Retail
Maywood	Dunn-Edwards	4869 E Slauson Ave	Retail
Mission Hills	Dunn-Edwards	15335 Chatsworth St	Retail
Mission Hills	Vista Paint	11034 Sepulveda Blvd	Retail
Monrovia	Orchard Supply Hardware	725 W Huntington Dr	Retail
North Hills	Sherwin-Williams	8311 Haskell Ave	Retail
North Hollywood	Dunn-Edwards	12861 Sherman Way	Retail
North Hollywood	Marks Paint Store	4830 Vineland Ave	Retail
North Hollywood	Sherwin-Williams	11305 Magnolia Ave	Retail
Northridge	Balboa SAFE Center	10241 Balboa Blvd	HHW Facility
Northridge	Dunn-Edwards	9167 Reseda Blvd	Retail
Norwalk	Dunn-Edwards	12125 Imperial Hwy	Retail
Palmdale	Antelope Valley Landfill (HHW Facility)	1200 W City Ranch Rd	HHW Facility
Palmdale	Dunn-Edwards	736 W Rancho Vista Blvd	Retail
Palmdale	Sherwin-Williams	550 W Avenue P	Retail
Paramount	Sherwin-Williams	7613 Somerset Blvd	Retail
Pasadena	Dunn-Edwards	3897 E Colorado Blvd	Retail
Pasadena	Orchard Supply Hardware	3425 E Colorado Blvd	Retail
Pasadena	Sherwin-Williams	3262 E Colorado Blvd	Retail
Pasadena	Vista Paint	30 S Rosemead Blvd	Retail
Playa Del Ray	Hyperion SAFE Center	7660 W Imperial Hwy	HHW Facility
Rolling Hills	Orchard Supply	43 Peninsula Center	Retail
Rosemead	Dunn-Edwards	3574 Rosemead Blvd	Retail
San Dimas	Sherwin-Williams	762 W Arrow Hwy	Retail
San Dimas	Vista Paint	173 Village Ct	Retail
San Gabriel	Mission Super Hardware	501 W Valley Blvd	Retail
San Pedro	Gaffey SAFE Center	1400 N Gaffey St	HHW Facility
San Pedro	Sherwin-Williams	603 S Gaffey St	Retail
Santa Clarita	Vista Paint	21010 Golden Triangle Rd	Retail
Santa Monica	Santa Monica HHW Facility	2500 Michigan Ave	HHW Facility
Santa Monica	Sherwin-Williams	816 Pico Blvd	Retail
Signal Hill	EDCO Recycling & Transfer Center	2755 California Ave	HHW Facility
Signal Hill	Sherwin-Williams	1000 E Willow St	Retail
Signal Hill	Smith Paint	2875 Cherry Ave	Retail



### FY2018 PAINTCARE SITES IN CALIFORNIA - PAGE 8 OF 52

City/Town	Site Name	Address	Type
South Pasadena	Orchard Supply Hardware	452 Fair Oaks Ave	Retail
Stevenson Ranch	Dunn-Edwards	25520 The Old Rd	Retail
Sun Valley	Randall SAFE Center	11025 Randall St	HHW Facility
Torrance	Dunn-Edwards	4127 Pacific Coast Hwy	Retail
Torrance	Orchard Supply Hardware	1930 Hawthorne Blvd	Retail
Torrance	Sherwin-Williams	1731 Crenshaw Blvd	Retail
Torrance	ShilPark Paint	23134 Normandie Ave	Retail
Van Nuys	Dunn-Edwards	6315 Sepulveda Blvd	Retail
Van Nuys	Orchard Supply Hardware	5960 Sepulveda Blvd	Retail
Van Nuys	PPG Paints	7554 Van Nuys Blvd	Retail
Van Nuys	Sherwin-Williams	15725 Saticoy St	Retail
Van Nuys	Shilpark Paint	6254 Sepulveda Blvd	Retail
W Hollywood	Anawalt Lumber	641 N Robertson Blvd	Retail
West Covina	Dunn-Edwards	2824 E Garvey Ave S	Retail
West Covina	Sherwin-Williams	1705 W Garvey Ave N	Retail
West Covina	Sherwin-Williams	521 N Azusa Ave	Retail
West Covina	Vista Paint	235 N Azusa Ave	Retail
Whittier	Dunn-Edwards	14870 Whittier Blvd	Retail
Whittier	Orchard Supply Hardware	15311 E Whittier Blvd	Retail
Whittier	Sherwin-Williams	11211 Washington Blvd	Retail
Woodland Hills	Orchard Supply Hardware	19800 Ventura Blvd	Retail
Woodland Hills	Vista Paint	22504 Ventura Blvd	Retail
MADERA COUNTY (3)			
Chowchilla	Fairmead Landfill HHWCF	21739 Rd 19	HHW Facility
Madera	Sherwin-Williams	1809 Howard Rd	Retail
Oakhurst	True Value Home Center	40596 Westlake Dr	Retail
MARIN COUNTY (10)			
Corte Madera	Tamalpais Paint & Color	5784 Paradise Dr	Retail
Fairfax	Fairfax Lumber Co	109 Broadway Blvd	Retail
Novato	Kelly-Moore	881 Olive Ave	Retail
Novato	Novato HHW Facility	7576 Redwood Blvd	HHW Facility
San Rafael	Dunn-Edwards	717 Francisco Blvd East	Retail
San Rafael	Kelly-Moore	601 Francisco Blvd East	Retail
San Rafael	Marin Color Service	770 Second St	Retail
San Rafael	Marin HHW Facility	565 Jacoby St	HHW Facility



### FY2018 PAINTCARE SITES IN CALIFORNIA - PAGE 9 OF 52

	City/Town	Site Name	Address	Type
	San Rafael	Orchard Supply Hardware	1151 Andersen Dr	Retail
	San Rafael	Sherwin-Williams	444 Du Bois St	Retail
N	ARIPOSA COUNTY (1)			
	Mariposa	Foster Ace Hardware	5188 CA Highway 49 N	Retail
N	MENDOCINO COUNTY (5)			
	Fort Bragg	Fort Bragg Disposal (HazMobile)	219 Pudding Creek Rd	HHW Event
	Gualala	Gualala Building Supply	38501 S Highway 1	Retail
	Ukiah	HazMobile Haz Waste Facility	3200 Taylor Dr	HHW Facility
	Ukiah	Kelly-Moore	217 E Gobbi St	Retail
	Ukiah	Ukiah Transfer Station	3151 Taylor Dr	Transfer Station
N	IERCED COUNTY (5)			
	Los Banos	Billy Wright Landfill	17173 S Billy Wright Rd	HHW Facility
	Los Banos	Sherwin-Williams	2260 E Pacheco Blvd	Retail
	Merced	Highway 59 HHW Facility	7040 N Highway 59	HHW Facility
	Merced	Kelly-Moore	1637 V St	Retail
	Merced	Sherwin-Williams	2160 G St	Retail
N	10NO COUNTY (8)			
	Benton	Benton Landfill & Transfer Station	400 Christie Ln	HHW Facility
	Bishop	Paradise Transfer Station	9749 Lower Rock Creek Rd	HHW Facility
	Bridgeport	Bridgeport Landfill & Transfer Station	50 Garbage Pit Rd	HHW Facility
	Chalfant	Chalfant Landfill & Transfer Station	500 Locust St	HHW Facility
	Coleville	Walker Landfill & Transfer Station	280 Offal Rd	HHW Facility
	Crowley Lake	Benton Crossing Landfill	899 Pit Rd	HHW Facility
	Lee Vining	Pumice Valley Landfill & Transfer Station	200 Dross Rd	HHW Facility
	Mammoth Lakes	Mammoth Disposal Transfer Station	59 Commerce Dr	Transfer Station
N	ONTEREY COUNTY (11)			
	Marina	Monterey Regional Waste Management	14201 Del Monte Blvd	HHW Facility
	Pacific Grove	Kelly-Moore	150 Country Club Gate Center	Retail
	Salinas	Dunn-Edwards	1487 N Davis Rd Unit A	Retail
	Salinas	Kelly-Moore	260 Griffin St	Retail
	Salinas	Orchard Supply Hardware	1067 N Davis Rd	Retail
	Salinas	Salinas Valley Solid Waste Authority	139 Sun St	HHW Facility
	Salinas	Sherwin-Williams	222 N Main St	Retail
	Sand City	Orchard Supply Hardware	800 Playa Ave	Retail



### FY2018 PAINTCARE SITES IN CALIFORNIA - PAGE 10 OF 52

City/Town	Site Name	Address	Type
Seaside	Kelly-Moore	1201 Fremont Blvd	Retail
Seaside	Sherwin-Williams	1121 Military Ave	Retail
Soledad	Soledad Hardware & Lumber	900 Front St	Retail
NAPA COUNTY (9)			
American Canyon	Napa-Vallejo HHW Facility	889A Devlin Rd	HHW Facility
Calistoga	Clover Flat Landfill	4380 Silverado Trail	Landfill
Napa	Berryessa Garbage Service	7400 Steele Canyon Rd	Transfer Station
Napa	Devine Paint Center	971 Lincoln Ave	Retail
Napa	Kelly-Moore	3199 Jefferson St	Retail
Napa	Orchard Supply Hardware	3980 Bel Aire Plz	Retail
Napa	The Paint Works	3213 Jefferson St	Retail
St Helena	The Paint Works	1078 Fulton Ln STE A	Retail
Yountville	Yountville Corporation Yard	7501 Solano Ave	HHW Facility
NEVADA COUNTY (6)			
Grass Valley	B & C True Value	2032 Nevada City Hwy	Retail
Grass Valley	Knights Paint	1219 Sutton Way	Retail
Grass Valley	McCourtney Rd Transfer Station & HHW Facility	14741 Wolf Mountain Rd	HHW Facility
Truckee	Kelly-Moore	40153 Truckee Airport Rd	Retail
Truckee	Mountain Hardware & Sports	11320 Donner Pass Rd	Retail
Truckee	Truckee Paint Mart	10929 Industrial Way	Retail
ORANGE COUNTY (60)			
Anaheim	Anaheim Collection Center	1071 N Blue Gum St	HHW Facility
Anaheim	Dunn-Edwards	1301 S State College Blvd	Retail
Anaheim	PPG Paints	1889 E Ball Rd	Retail
Anaheim	Sherwin-Williams	1133 N Kraemer Blvd	Retail
Anaheim	Sherwin-Williams	517 S Euclid St	Retail
Anaheim	Sherwin-Williams	5616 E Santa Ana Canyon Rd	Retail
Buena Park	Dunn-Edwards	7540 Orangethorpe Ave	Retail
Buena Park	Orchard Supply Hardware	8030 Dale ave	Retail
Buena Park	Sherwin-Williams	8061 Orangethorpe Ave	Retail
Costa Mesa	Crown Ace Hardware	2666 Harbor Blvd	Retail
Costa Mesa	Dunn-Edwards	1835 Newport Blvd	Retail
Costa Mesa	Dunn-Edwards	3015 Bristol St	Retail
Costa Mesa	Sherwin-Williams	2221 Harbor Blvd	Retail
Costa Mesa	Sherwin-Williams	2338 Harbor Blvd	Retail



### FY2018 PAINTCARE SITES IN CALIFORNIA - PAGE 11 OF 52

City/Town	Site Name	Address	Type
Costa Mesa	Vista Paint	2931 Bristol St	Retail
Dana Point	Sherwin-Williams	34222 Doheny Park Rd	Retail
Fountain Valley	Dunn-Edwards	18060 Brookhurst St	Retail
Fullerton	Dunn-Edwards	1440 S Harbor Blvd	Retail
Fullerton	Vista Paint	2020 E Orangethorpe Ave STE 2	Retail
Garden Grove	Dunn-Edwards	13011 Brookhurst St	Retail
Garden Grove	Sherwin-Williams	12852 Brookhurst St	Retail
Garden Grove	Shilpark Paint	9001 Garden Grove Blvd	Retail
Huntington Beach	Huntington Beach Collection Center	17121 Nichols St	HHW Facility
Huntington Beach	Orchard Supply Hardware	10081 Adams Ave	Retail
Huntington Beach	Sherwin-Williams	17171 Beach Blvd	Retail
Huntington Beach	Sherwin-Williams	7450 Edinger Ave	Retail
Huntington Beach	Vista Paint	17445 Beach Blvd	Retail
Irvine	Dunn-Edwards	16191 Lake Forest Dr	Retail
Irvine	Irvine Collection Center	6411 Oak Canyon Rd	HHW Facility
Irvine	Orchard Supply Hardware	5715 Alton Pkwy	Retail
Irvine	Sherwin-Williams	15475 Jeffrey Rd	Retail
La Habra	Sherwin-Williams	1620 W Whittier Blvd	Retail
Laguna Beach	Sherwin-Williams	664 N Coast Highway	Retail
Laguna Hills	Sherwin-Williams	25352 Cabot Rd	Retail
Laguna Niguel	Vista Paint	27450 Alicia Pkwy	Retail
Lake Forest	Sherwin-Williams	22500 Muirlands Blvd	Retail
Mission Viejo	Orchard Supply Hardware	24021 Marguerite Pkwy	Retail
Mission Viejo	Sherwin-Williams	25800 Jeronimo Rd	Retail
Mission Viejo	Vista Paint	24164 Alicia Pkwy	Retail
Orange	Dunn-Edwards	1915 N Tustin St	Retail
Orange	Vista Paint	2341 N Tustin St	Retail
Placentia	Dunn-Edwards	1575 N Placentia Ave	Retail
Placentia	Sherwin-Williams	1290 E Yorba Linda Blvd	Retail
Rancho Santa Margarita	Dunn-Edwards	30102 Santa Margarita Pkwy	Retail
Rancho Santa Margarita	Sherwin-Williams	22401 Antonio Pkwy	Retail
San Juan Capistrano	Dunn-Edwards	32061 Camino Capistrano	Retail
San Juan Capistrano	San Juan Capistrano Collection Center	32250 La Pata Ave	HHW Facility
San Juan Capistrano	Vista Paint	31894 Plaza Dr	Retail
Santa Ana	Dunn-Edwards	521 W 17th St	Retail
Santa Ana	Sherwin-Williams	1958 E Edinger Ave	Retail



### FY2018 PAINTCARE SITES IN CALIFORNIA - PAGE 12 OF 52

City/Town	Site Name	Address	Type
Santa Ana	Sherwin-Williams	2201 N Tustin Ave	Retail
Santa Ana	Vista Paint	2400 E 17th St	Retail
Seal Beach	Dunn-Edwards	12830 Seal Beach Blvd	Retail
Stanton	Vista Paint	8615 Katella Ave	Retail
Tustin	Dunn-Edwards	13662 Newport Ave	Retail
Tustin	Orchard Supply Hardware	1091 Old Irvine Blvd	Retail
Tustin	Sherwin-Williams	1150 Irvine Blvd	Retail
Westminster		15152 Golden West St	Retail
Westminster	Dunn-Edwards	15261 Beach Blvd	Retail
Yorba Linda	Orchard Supply Hardware	17506 Yorba Linda Blvd	Retail
PLACER COUNTY (13)			
Auburn	Kelly-Moore	431 Grass Valley Hwy	Retail
Auburn	Recology Auburn-Placer	12305 Shale Ridge Rd	Transfer Station
Auburn	Sherwin-Williams	471 Grass Valley Hwy	Retail
Auburn	Warehouse Paints	200 Palm Ave	Retail
Rocklin	Kelly-Moore	4257 Rocklin Rd	Retail
Rocklin	Vista Paint	4445 Granite Dr STE B2	Retail
Roseville	Dunn-Edwards	1850 Douglas Blvd	Retail
Roseville	Kelly-Moore	1018 Douglas Blvd	Retail
Roseville	Sherwin-Williams	212 Harding Blvd	Retail
Roseville	Sherwin-Williams	1000 Melody Ln	Retail
Roseville	Western Placer WMA (HHW Facility)	3033 Fiddyment Rd	HHW Facility
Tahoe City	Tahoe City Ace Hardware & Lumber	715 River Rd	Retail
Truckee	Eastern Regional Landfill (HHW Facility)	900 Cabin Creek Rd	HHW Facility
PLUMAS COUNTY (2)			
Chester	Chester Paint Center	201 Main St	Retail
Quincy	Quincy Paint Center	293 Lawrence St	Retail
RIVERSIDE COUNTY (38)			
Anza	Anza Transfer Station	40329 Terwilliger Rd	Transfer Station
Beaumont	Beaumont ABOP	16411 Lamb Canyon Rd	Transfer Station
Bermuda Dunes	Dunn-Edwards	78078 Country Club Dr	Retail
Blythe	Inland Builders Supply	1224 W Hobson Way	Retail
Cathedral City	Dunn-Edwards	68-955 Perez Rd	Retail
Cathedral City	Edom Hill Transfer Station	70-100 Edom Hill Rd	Transfer Station
Cathedral City	Sherwin-Williams	68-743 Perez Rd	Retail



### FY2018 PAINTCARE SITES IN CALIFORNIA - PAGE 13 OF 52

City/Town	Site Name	Address	Type
Cathedral City	Vista Paint	68956 Perez Rd	Retail
Corona	Dunn-Edwards	284 Dupont St	Retail
Corona	Sherwin-Williams	284 Dupont St	Retail
Corona	Vista Paint	1431 Rimpau Ave	Retail
Hemet	Sherwin-Williams	415 W Stetson Ave	Retail
Hemet	Vista Paint	101 E Florida Ave	Retail
La Quinta	Sherwin-Williams	79405 Hwy 111	Retail
Moreno Valley	Dunn-Edwards	23050 Hemlock Ave	Retail
Moreno Valley	Moreno Valley ABOP	31125 Ironwood Ave	Transfer Station
Moreno Valley	Vista Paint	23030 Sunnymead Blvd	Retail
Murrieta	Dunn-Edwards	26901 Jefferson Ave	Retail
Murrieta	Murrieta ABOP Facility	25315 Jefferson Ave	Other
Murrieta	Sherwin-Williams	26499 Jefferson Ave	Retail
Palm Desert	Burrtec Recycle Center	41-800 Corporate Way	Transfer Station
Palm Desert	PPG Paints	74-240 Hwy 111	Retail
Palm Desert	Sherwin-Williams	39745 Washington St	Retail
Palm Desert	Sherwin-Williams	39760 Garand Ln	Retail
Palm Desert	Vista Paint	77920 Wolf Rd	Retail
Palm Springs	Dunn-Edwards	1424-1426 N Palm Canyon Dr	Retail
Palm Springs	Palm Springs HHW Collection Facility	1100 Vella Rd	HHW Facility
Perris	CR&R Perris Transfer Station	1706 Goetz Rd	Transfer Station
Riverside	Agua Mansa HHW Collection Facility	1780 Agua Mansa Rd	HHW Facility
Riverside	Amazon Paint	779 Palmyrita Ave	Paint Recycler
Riverside	Dunn-Edwards	6891 Indiana Ave	Retail
Riverside	PPG Paints	6655 Indiana Ave	Retail
Riverside	Sherwin-Williams	8625 Indiana Ave	Retail
Riverside	Sherwin-Williams	3570 Arlington Ave	Retail
Riverside	Vista Paint	3939 Tyler Ave	Retail
Temecula	Sherwin-Williams	41662 Enterprise Cir N	Retail
Temecula	Sherwin-Williams	27355 Jefferson Ave	Retail
Temecula	Vista Paint	27250 Madison Ave	Retail
SACRAMENTO COUNTY (31	1)		
Antelope	Orchard Supply Hardware	4249 Elverta Rd	Retail
Carmichael	Kelly-Moore	4555 Manzanita Ave	Retail
Citrus Heights	Kelly-Moore	7841 Greenback Ln	Retail

8113 Auburn Blvd

Retail

Warehouse Paints

Citrus Heights



### FY2018 PAINTCARE SITES IN CALIFORNIA - PAGE 14 OF 52

City/Town	Site Name	Address	Type
Elk Grove	Elk Grove Special Waste Collection Center	9255 Disposal Ln	HHW Facility
Elk Grove	Kelly-Moore	10299 E Stockton Blvd	Retail
Elk Grove	Orchard Supply Hardware	7431 Laguna Blvd	Retail
Folsom	Kelly-Moore	435 Blue Ravine Rd	Retail
Folsom	Sherwin-Williams	306 E Bidwell St	Retail
McClellan AFB	Visions Paint Recycling	4481 Kilzer Ave	Paint Recycler
North Highlands	Sacramento County HHW Facility	4450 Roseville Rd	HHW Facility
Rancho Cordova	Dunn-Edwards	11521 Folsom Blvd	Retail
Rancho Cordova	Kelly-Moore	3068 Sunrise Blvd	Retail
Rancho Cordova	Sherwin-Williams	11076 Coloma Rd	Retail
Rancho Cordova	Vista Paint	11043 Folsom Blvd	Retail
Rancho Cordova	Warehouse Paints	10117 Mills Station Rd	Retail
Sacramento	Amazon Paint	5101 Raley Blvd	Paint Recycler
Sacramento	Dunn-Edwards	6770 Folsom Blvd	Retail
Sacramento	Emigh Ace Hardware	3555 El Camino Ave	Retail
Sacramento	Kelly-Moore	2697 Florin Rd	Retail
Sacramento	Kelly-Moore	6800 Folsom Blvd	Retail
Sacramento	Kelly-Moore	7810 Stockton Blvd	Retail
Sacramento	Kelly-Moore	2333 Arden Way	Retail
Sacramento	PPG Paints	2513 Arden Way	Retail
Sacramento	Sacramento Recycling & Transfer Stat	ion 8491 Fruitridge Rd	HHW Facility
Sacramento	Sherwin-Williams	1200 Del Paso Rd	Retail
Sacramento	Sherwin-Williams	3119 Arden Way	Retail
Sacramento	Sherwin-Williams	5122 Madison Ave	Retail
Sacramento	Sherwin-Williams	1015 N Market Blvd	Retail
Sacramento	Visions Paint Recycling	4105 S Market Ct	Paint Recycler
Sloughhouse	Kiefer Landfill ABOP	12701 Kiefer Blvd	HHW Facility
SAN BENITO COUNTY	(2)		
Hollister	Hollister Paint	57 East St	Retail
Hollister	John Smith Landfill (HHW Facility)	2650 John Smith Rd	HHW Facility
SAN BERNARDINO CO	UNTY (40)		
Apple Valley	Apple Valley HHW Facility	13450 Nomwaket Rd	HHW Facility
Barstow	Barstow Corp Yard (HHW Facility)	900 S Avenue H	HHW Facility
Big Bear	Public Service Yard (HHW Facility)	42040 Garstin Dr	HHW Facility
Big Bear City	Paradise Maintenance Yard	417 Grenfall Ln	Transfer Station



### FY2018 PAINTCARE SITES IN CALIFORNIA - PAGE 15 OF 52

City/Town	Site Name	Address	Type
Big Bear Lake	Big Bear Paint Center	42118 Big Bear Blvd	Retail
Big River	Big River Fire Station #17 (ABOP)	150260 Capistrano Way	Other
Chino	Chino Public Works (HHW Facility)	5050 Schaefer Ave	HHW Facility
Chino	Sherwin-Williams	11985 Central Ave	Retail
Chino Hills	Dunn-Edwards	3570 Grand Ave	Retail
Colton	Dunn-Edwards	1211 E Washington St	Retail
Fontana	City of Fontana HHW Facility	16454 Orange Way	HHW Facility
Hesperia	Hesperia Fire Station (HHW Facility)	17443 Lemon St	HHW Facility
Hesperia	Orchard Supply Hardware	16824 Main St	Retail
Hesperia	Sherwin-Williams	11938 Hesperia Rd	Retail
Joshua Tree	Flood Control Bldg (HHW Facility)	62499 29 Palms Hwy	HHW Facility
Lucerne Valley	County Fire Station (ABOP)	33269 Old Woman Springs Rd	Other
Montclair	Sherwin-Williams	8955 Central Ave	Retail
Needles	Havasu Landing Fire Station (ABOP)	148808 Havasu Lake Rd	Other
Ontario	City of Ontario HHW Facility	1430 S Cucamonga Ave	HHW Facility
Ontario	Dunn-Edwards	2401 S Vineyard Ave	Retail
Ontario	Sherwin-Williams	151 Kettering Dr	Retail
Ontario	Sherwin-Williams	2550 S Archibald Ave	Retail
Ontario	Shilpark Paint	2395 S Archibald Ave	Retail
Ontario	Vista Paint	2268 S Mountain Ave	Retail
Phelan	Mills True Value	3936 Phelan Rd	Retail
Rancho Cucamonga	Dunn-Edwards	12899 Foothill Blvd	Retail
Rancho Cucamonga	Rancho Cucamonga HHW Facility	8794 Lion St	HHW Facility
Rancho Cucamonga	Vista Paint	11849 Foothill Blvd	Retail
Redlands	Redlands City Yard (HHW Facility)	500 Kansas St at Park Ave	HHW Facility
Rialto	City Maintenance Yard (HHW Facility)	246 S Willow Ave	HHW Facility
San Bernardino	San Bernardino Airport (HHW Facility)	2824 East W St Bldg 302	HHW Facility
San Bernardino	Sherwin-Williams	1408 South E St	Retail
San Bernardino	Sherwin-Williams	1375 Camino Real	Retail
San Bernardino	Vista Paint	414 Redlands Blvd	Retail
Upland	Dunn-Edwards	1256 W Seventh St	Retail
Upland	Upland City Yard (HHW Facility)	1370 N Benson Ave	HHW Facility
Victorville	County Fairgrounds (HHW Facility)	14800 Seventh St	HHW Facility
Victorville	Dunn-Edwards	12475 Mariposa Ave	Retail
Wrightwood	Mountain Hardware	1390 Highway 2	Retail
Yucaipa	Crown Ace Hardware	12157 Fifth St	Retail



### FY2018 PAINTCARE SITES IN CALIFORNIA - PAGE 16 OF 52

City/Town	Site Name	Address	Туре
SAN DIEGO COUNTY (57)			
Carlsbad	Sherwin-Williams	7040 Avenida Encinas	Retail
Chula Vista	Dunn-Edwards	1552 East H St	Retail
Chula Vista	Sherwin-Williams	45 N Fourth Ave	Retail
Chula Vista	Sherwin-Williams	895 Third Ave	Retail
Chula Vista	South Bay Regional HHW Facility	1800 Maxwell Rd	HHW Facility
Chula Vista	Vista Paint	15 N Fourth Ave	Retail
Coronado	Coronado HHW Program	101 B Ave	HHW Facility
Del Mar	Dunn-Edwards	2689 Via De La Valle	Retail
El Cajon	City of El Cajon	1001 W Bradley Ave	Transfer Station
El Cajon	Dunn-Edwards	1255 E Main St	Retail
El Cajon	Sherwin-Williams	1604 N Magnolia Ave	Retail
El Cajon	Sherwin-Williams	1154 E Main St	Retail
El Cajon	Vista Paint	1220 N Magnolia Ave	Retail
Encinitas	Dunn-Edwards	237-245 N El Camino Real	Retail
Encinitas	Sherwin-Williams	208 N El Camino Real	Retail
Encinitas	Vista Paint	270 N El Camino Real	Retail
Escondido	Dunn-Edwards	505 N Broadway	Retail
Escondido	Escondido HHW Facility	1044 W Washington Ave	HHW Facility
Escondido	Sherwin-Williams	615 N Escondido Blvd	Retail
Escondido	Sherwin-Williams	574 N Tulip St	Retail
Escondido	Vista Paint	602 N Escondido Blvd	Retail
La Mesa	Dunn-Edwards	5250 Jackson Dr	Retail
La Mesa	Sherwin-Williams	8784 Grossmont Blvd	Retail
Lemon Grove	Sherwin-Williams	6941 Federal Blvd	Retail
National City	Dunn-Edwards	1747 Sweetwater Rd	Retail
Oceanside	Sherwin-Williams	1793 Oceanside Blvd	Retail
Poway	City of Poway HHW Facility	12325 Crosthwaite Circle	HHW Facility
Poway	Dunn-Edwards	12344 Poway Rd	Retail
Poway	Sherwin-Williams	13355 Midland Rd	Retail
Ramona	Ramona HHW Facility	324 Maple St	HHW Facility
San Diego		1220 Garnet Ave	Retail
San Diego		7070 Miramar Rd	Retail
San Diego	Dunn-Edwards	2011 El Cajon Blvd	Retail
San Diego	Dunn-Edwards	3191 Sports Arena Blvd	Retail
San Diego	Dunn-Edwards	5180 Mission Blvd	Retail



San Francisco

# **PAINTCARE SITES**

### FY2018 PAINTCARE SITES IN CALIFORNIA - PAGE 17 OF 52

City/Town	Site Name	Address	Type
San Diego	Dunn-Edwards	7347 Clairemont Mesa Blvd	Retail
San Diego	Dunn-Edwards	8400 Miramar Rd	Retail
San Diego	HHW Transfer Facility	5161 Convoy St	HHW Facility
San Diego	Orchard Supply Hardware	8780 Navajo Rd	Retail
San Diego	PPG Paints	7570 Clairemont Mesa Blvd	Retail
San Diego	Sherwin-Williams	6625 Miramar Rd	Retail
San Diego	Sherwin-Williams	2231 Morena Blvd	Retail
San Diego	Sherwin-Williams	4925 Convoy St	Retail
San Diego	Sherwin-Williams	6080 Miramar Rd	Retail
San Diego	Sherwin-Williams	4802 Convoy St	Retail
San Diego	Sherwin-Williams	3301 El Cajon Blvd	Retail
San Diego	Sherwin-Williams	3677 Sports Arena Blvd	Retail
San Diego	Sherwin-Williams	980 Hornblend St	Retail
San Diego	Vista Paint	5700 Kearny Villa Rd	Retail
San Diego	Vista Paint	1228 Knoxville St	Retail
San Marcos	Orchard Supply Hardware	177 South Las Posas Rd	Retail
Santee	Sherwin-Williams	9567 Mission Gorge Rd	Retail
Vista	Dunn-Edwards	1970-1972 Hacienda Dr	Retail
Vista	Sherwin-Williams	1919 W Vista Way	Retail
Vista	Sherwin-Williams	2070 Hacienda Dr	Retail
Vista	Vista HHW Facility	1145 E Taylor St	HHW Facility
Vista	Vista Paint	611 Sycamore Ave	Retail
SAN FRANCISCO COUN	TY (23)		
San Francisco	Brownies Hardware	1563 Polk St	Retail
San Francisco	California Paint Co	1833 Egbert Ave	Retail
San Francisco	Center Hardware	3003 Third St	Retail
San Francisco	Cliffs Variety	479 Castro St	Retail
San Francisco	Cole Hardware	2254 Polk St	Retail
San Francisco	Cole Hardware	70 Fourth St	Retail
San Francisco	Cole Hardware	956 Cole St	Retail
San Francisco	Cole Hardware	345 Ninth St	Retail
San Francisco	Cole Hardware	627 Vallejo St	Retail
San Francisco	Creative Paint	5435 Geary Blvd	Retail
San Francisco	Dunn Edwards	750 Bryant St	Retail
San Francisco	Fredericksen Hardware	3029 Fillmore St	Retail

1279 Pacific Ave

Retail

Golden City Building Supply



### FY2018 PAINTCARE SITES IN CALIFORNIA - PAGE 18 OF 52

City/Town	Site Name	Address	Type
San Francisco	Kelly-Moore	1020 Harrison St	Retail
San Francisco	Kelly-Moore	445 Taraval St	Retail
San Francisco	Kelly-Moore	565 S Van Ness Ave	Retail
San Francisco	Kelly-Moore	701 Bayshore Blvd	Retail
San Francisco	Lasts Paint	2141 Mission St	Retail
San Francisco	Orchard Supply Hardware	2598 Taylor St	Retail
San Francisco	PPG Paints	548 Seventh St	Retail
San Francisco	Recology San Francisco HHWCF	501 Tunnel Ave	HHW Facility
San Francisco	Sherwin-Williams	320 Fourth St	Retail
San Francisco	Sherwin-Williams	1503A Sloat Blvd	Retail
SAN JOAQUIN COUNT	Y (21)		
Escalon	Strands Ace Hardware Inc	3360 McHenry Ave	Retail
Escalon	True Value Hardware	1436 Main St	Retail
Lathrop	Sherwin-Williams	15390 S Harlan Rd	Retail
Lodi	Kelly-Moore	350 E Kettleman Ln	Retail
Lodi	North County Recycling Center	17720 E Harney Ln	Transfer Station
Manteca	Kelly-Moore	210 S Main St	Retail
Manteca	Lovelace Transfer Station	2323 E Lovelace Rd	Transfer Station
Manteca	Orchard Supply Hardware	189 W Louise Ave	Retail
Ripon	Schempers Ace Hardware	150 N Wilma Ave	Retail
Stockton	Habitat for Humanity Restore	4933 West Ln	Reuse Store
Stockton	Kelly-Moore	2225 Monte Diablo Ave	Retail
Stockton	Kelly-Moore	3206 E Hammer Ln	Retail
Stockton	Orchard Supply Hardware	1015 W Hammer Ln	Retail
Stockton	PPG Paints	2504 Monte Diablo Ave	Retail
Stockton	San Joaquin HHW Facility	7850 R A Bridgeford St	HHW Facility
Stockton	Sherwin-Williams	3304 E Hammer Ln	Retail
Stockton	Stockton Color Center	2104 Pacific Ave	Retail
Stockton	Velvacon & Pittsburgh Paints	706 E Main St	Retail
Tracy	Kelly-Moore	2630 N Tracy Blvd	Retail
Tracy	Orchard Supply Hardware	1975 W 11th St	Retail
Tracy	Van's Ace Hardware	2695 N Tracy Blvd	Retail
SAN LUIS OBISPO COU	INTY (30)		
Arroyo Grande	Miners Ace Hardware	186 Station Way	Retail
Arroyo Grande	Walmart	1168 W Branch St	Retail



### FY2018 PAINTCARE SITES IN CALIFORNIA - PAGE 19 OF 52

City/Town	Site Name	Address	Type
Atascadero	Chicago Grade Landfill HHW Facility	2290 Homestead Rd	HHW Facility
Atascadero	Home Depot	905 El Camino Real	Retail
Atascadero	Miners Ace Hardware	9370 El Camino Real	Retail
Atascadero	Sherwin-Williams	5995 Entrada Ave	Retail
Atascadero	Terra Paints	8384 El Camino Real	Retail
Cambria	Cambria True Value Hardware	2345 Village Ln	Retail
Grover Beach	Miners Ace Hardware	1056 W Grand Ave	Retail
Los Osos	Miners Ace Hardware	1080 Los Osos Valley Rd	Retail
Morro Bay	Miners Ace Hardware	510 Atascadero Rd	Retail
Morro Bay	Morro Bay HHW Facility	160 Atascadero Rd	HHW Facility
Nipomo	Miners Ace Hardware	553 W Tefft St	Retail
Nipomo	Nipomo HHW Facility	509 Southland St	HHW Facility
Paso Robles	Blakes True Value Home Center	1701 Riverside Ave	Retail
Paso Robles	Heritage Ranch CSD	4860 Heritage Rd	HHW Facility
Paso Robles	Kelly-Moore	611 Creston Rd	Retail
Paso Robles	Orchard Supply Hardware	2005 Theatre Dr	Retail
Paso Robles	Paso Robles Landfill HHW Facility	9000 Highway 46 E	HHW Facility
Paso Robles	Sherwin-Williams	1313 Riverside Ave	Retail
Paso Robles	Walmart	180 Niblick Rd	Retail
Pismo Beach	Orchard Supply Hardware	825 Oak Park Blvd	Retail
San Luis Obispo	Cold Canyon Landfill HHW Facility	2268 Carpenter Canyon Rd	HHW Facility
San Luis Obispo	Home Depot	1551 Froom Ranch Way	Retail
San Luis Obispo	Kelly-Moore	187 Tank Farm Rd	Retail
San Luis Obispo	Miners Ace Hardware	2034 Santa Barbara Rd	Retail
San Luis Obispo	Sherwin-Williams	102 Cross St	Retail
San Luis Obispo	Sherwin-Williams	3281 S Higuera St	Retail
San Luis Obispo	Warnes Paint	153 Cross St Ste 110	Retail
Templeton	Hewitt Hardware	428 S Main St	Retail
SAN MATEO COUNTY (2	7)		
Belmont	Grays Paint & Wallpaper	601 Ralston Ave	Retail
Burlingame	Grays Paint & Wallpaper	783 California Dr	Retail
Burlingame	Sherwin-Williams	1525 Rollins Rd	Retail
Daly City	Dunn-Edwards	2201 Junipero Serra Blvd	Retail
Daly City	Kelly-Moore	6835 Mission St	Retail
Daly City	Sherwin-Williams	7298 Mission St	Retail
Foster City	Orchard Supply Hardware	1010 Metro Center Blvd	Retail



Santa Maria

Santa Maria

Kelly-Moore

Orchard Supply Hardware

### **PAINTCARE SITES**

#### **FY2018 PAINTCARE SITES IN CALIFORNIA - PAGE 20 OF 52**

	City/Town	Site Name	Address	Type
	Half Moon Bay	Hassett Ace Hardware	111 Main St	Retail
	Millbrae	Kelly-Moore	1497 El Camino Real	Retail
	Millbrae	Orchard Supply Hardware	900 El Camino Real	Retail
	Pacifica	Recology of the Coast	1046 Palmetto Ave	Transfer Station
	Redwood City	Hassett Ace Hardware	282 Woodside Plaza	Retail
	Redwood City	Kelly-Moore	1391 Woodside Rd	Retail
	Redwood City	Orchard Supply Hardware	2110 Middlefield Rd	Retail
	San Bruno	Recology of San Bruno	101 Tanforan Ave	Transfer Station
	San Carlos	Kelly-Moore	1075 Commercial St	Retail
	San Carlos	Orchard Supply Hardware	360 Industrial Rd	Retail
	San Carlos	PPG Paints	476 Industrial Rd	Retail
	San Carlos	South Bay Recycling	333 Shoreway Rd	Transfer Station
	San Mateo	Dunn-Edwards	3580 S El Camino Real	Retail
	San Mateo	Hassett Ace Winsom	545 First Ave	Retail
	San Mateo	Kelly-Moore	616 South B St	Retail
	San Mateo	San Mateo HHW Collection Facility	32 Tower Rd	HHW Facility
	San Mateo	Sherwin-Williams	2240 S El Camino Real	Retail
	South San Francisco	Blue Line Transfer Station	500 E Jamie Ct	Transfer Station
	South San Francisco	Kelly-Moore	113 Hickey Blvd	Retail
	South San Francisco	Orchard Supply Hardware	2245 Gellert Blvd	Retail
9	SANTA BARBARA COUNTY	(19)		
	Buellton	HSS Recycling Center	97 Commerce Dr	Recycling Center
	Carpinteria	City of Carpinteria	5775 Carpinteria Ave	Other
	Goleta	Goleta Recycle Center	20 David Love Pl	Recycling Center
	Goleta	Orchard Supply Hardware	125 N Fairview Ave	Retail
	Lompoc	Lompoc HHW Facility	1585 North V St	HHW Facility
	Lompoc	Sherwin-Williams	137 W Central Ave	Retail
	Santa Barbara	Community Haz Waste Center	USCB EH&S Bldg - 565 Mesa Rd	HHW Facility
	Santa Barbara	Dunn-Edwards	233 W Carrillo St	Retail
	Santa Barbara	PPG Paints	132 E Montecito St	Retail
	Santa Barbara	Santa Barbara Recycle Center	725 Cacique St	Recycling Center
	Santa Barbara	Sherwin-Williams	617 Chapala St	Retail
	Santa Barbara	Vista Paint	516 E Gutierrez St #4	Retail
	Santa Maria	HSS Recycling Center	1850 W Betteravia Rd	Recycling Center

1760 S Broadway

1950 S Broadway

Retail

Retail



### FY2018 PAINTCARE SITES IN CALIFORNIA - PAGE 21 OF 52

	City/Town	Site Name	Address	Type
	Santa Maria	PPG Paints	721 S Miller St	Retail
	Santa Maria	Santa Maria Landfill & HHW Facility	2065 E Main St	HHW Facility
	Santa Maria	Sherwin-Williams	2049 S Broadway	Retail
	Solvang	Valley Hardware & Garden Center	1665 Mission Dr	Retail
9	SANTA CLARA COUNTY (50	)		
	Campbell	Kelly-Moore	1501 W Campbell Ave	Retail
	Campbell	Sherwin-Williams	1825 S Bascom Ave	Retail
	Cupertino	Kelly-Moore	1505 S De Anza Blvd	Retail
	Gilroy	Kelly-Moore	8565 Monterey St	Retail
	Gilroy	Sherwin-Williams	8589 Monterey St	Retail
	Los Gatos	Los Gatos Ace Hardware	15300 Los Gatos Blvd	Retail
	Milpitas	Kelly-Moore	301 W Calaveras Blvd	Retail
	Milpitas	Orchard Supply Hardware	125 N Milpitas Blvd	Retail
	Milpitas	Sherwin-Williams	15 N Milpitas Blvd	Retail
	Morgan Hill	Kelly-Moore	820 E Dunne Ave	Retail
	Morgan Hill	Sherwin-Williams	257 Vineyard Town Center	Retail
	Mountain View	Dunn-Edwards	1949 W El Camino Real	Retail
	Mountain View	Kelly-Moore	180 E El Camino Real E	Retail
	Mountain View	Kelly-Moore	411 Fairchild Dr	Retail
	Mountain View	Orchard Supply Hardware	2555 Charleston Rd	Retail
	Palo Alto	Kelly-Moore	411 Page Mill Rd	Retail
	Palo Alto	Regional Water Quality Control	2501 Embarcadero Way	HHW Facility
	San Jose	Creative Paint	3159 Alum Rock Ave	Retail
	San Jose	Dunn-Edwards	1029 Blossom Hill Rd	Retail
	San Jose	Dunn-Edwards	690 N Winchester Blvd	Retail
	San Jose	Kelly-Moore	1145 S Bascom Ave	Retail
	San Jose	Kelly-Moore	1650 E Capitol Expressway	Retail
	San Jose	Kelly-Moore	2910 Alum Rock Ave	Retail
	San Jose	Kelly-Moore	469 Blossom Hill Rd	Retail
	San Jose	Kelly-Moore	710 Auzerais Ave	Retail
	San Jose	Kelly-Moore	1912 Camden Ave	Retail
	San Jose	Kelly-Moore	375 Saratoga Ave	Retail
	San Jose	Leo Recycle	215 Leo Ave	Transfer Station
	San Jose	Orchard Supply Hardware	1375 Blossom Hill Rd	Retail
	San Jose	Orchard Supply Hardware	1751 E Capitol Expy	Retail
	San Jose	Orchard Supply Hardware	3000 Alum Rock Ave	Retail



### FY2018 PAINTCARE SITES IN CALIFORNIA - PAGE 22 OF 52

City/Town	Site Name	Address	Type
San Jose	Orchard Supply Hardware	5365 Prospect Rd	Retail
San Jose	Orchard Supply Hardware	5651 Cottle Rd	Retail
San Jose	Orchard Supply Hardware	377 Royal Ave	Retail
San Jose	PPG Paints	1090 S Bascom Ave	Retail
San Jose	Santa Clara County HHW Facility	1608 Las Plumas Ave	HHW Facility
San Jose	Sherwin-Williams	960 S Bascom Ave	Retail
San Jose	Sherwin-Williams	2606 Alum Rock Rd	Retail
San Jose	Sherwin-Williams	850 The Alameda	Retail
San Jose	Sherwin-Williams	3019 Monterey Rd	Retail
San Jose	Sherwin-Williams	840 Willow St	Retail
San Martin	Santa Clara County HHW Facility	13055 Murphy Ave	HHW Facility
Santa Clara	Centrihouse Paints	2050 Duane Ave	Retail
Santa Clara	Kelly-Moore	2057 El Camino Real	Retail
Santa Clara	Kelly-Moore	901 Laurelwood Rd	Retail
Santa Clara	Sherwin-Williams	1717 El Camino Real	Retail
Sunnyvale	Kelly-Moore	999 E El Camino Real	Retail
Sunnyvale	Orchard Supply Hardware	777 Sunnyvale Saratoga Rd	Retail
Sunnyvale	Orchard Supply Hardware	1601 Hollenbeck Ave	Retail
Sunnyvale	Smart Station	301 Carl Rd	Transfer Station
SANTA CRUZ COUNTY (10)			
Ben Lomond	Ben Lomond Transfer Station (HHW Facility)	9835 Newell Creek Rd	HHW Facility
Capitola	Orchard Supply Hardware	1601 41st Ave	Retail
Freedom	Sherwin-Williams	110 Airport Blvd	Retail
Santa Cruz	GreenSpace	719 Swift St 56-A	Retail
Santa Cruz	Kelly-Moore	1001 Ocean St	Retail
Santa Cruz	Santa Cruz Resource Recovery (HHW Facility)	605 DiMeo Ln	HHW Facility
Santa Cruz	Sherwin-Williams	408 Front St	Retail
Watsonville	Buena Vista Landfill (HHW Facility)	1231 Buena Vista Dr	HHW Facility
Watsonville	Kelly-Moore	1405 Freedom Blvd	Retail
Watsonville	Watsonville Waste & Recycle Center	320 Harvest Dr	HHW Facility
SHASTA COUNTY (10)			
Anderson	Hardware Express	1900 Marx Way	Retail
Anderson	Paint Mart	3101 E St	Retail
Burney	Burney Transfer station	21105 Black Ranch Rd	Transfer Station



### FY2018 PAINTCARE SITES IN CALIFORNIA - PAGE 23 OF 52

City/Town	Site Name	Address	Туре
Redding	City of Redding HHWCF	2255 Abernathy Ln	HHW Facility
Redding	Hardware Express	2225 Eureka Way	Retail
Redding	Kelly-Moore	2686 Hilltop Dr	Retail
Redding	Orchard Supply Hardware	2340 Athens Ave	Retail
Redding	Paint Mart	2330 Larkspur Ln	Retail
Redding	Sherwin-Williams	2365 Athens Ave	Retail
Shasta Lake	Hardware Express	3020 Cascade Blvd	Retail
SIERRA COUNTY (1)			
Loyalton	Loyalton Landfill	1 Garbage Pit Rd	Landfill
SISKIYOU COUNTY (3)			
Fort Jones	Fort Jones Lumber	12325 Marble View Dr	Retail
Mount Shasta	Solanos Alpine Hardware	128 Morgan Way	Retail
Weed	Solanos Home Improvement	700 Shastina Dr	Retail
SOLANO COUNTY (9)			
Benicia	City of Benicia Corp Yard	2400 E Second St	Transfer Station
Fairfield	Kelly-Moore	1240 Oliver Rd	Retail
Fairfield	Solano Garbage	2901 Industrial Ct	HHW Facility
Suisun City	Suisun Ace Hardware	250 Sunset Ave # I	Retail
Vacaville	Kelly-Moore	105 Elmira Rd	Retail
Vacaville	Sherwin-Williams	141 Elmira Rd	Retail
Vacaville	Vacaville HHW Facility	855 1/2 Davis St	HHW Facility
Vallejo	Kelly-Moore	815 Tennessee St	Retail
Vallejo	Recology Vallejo	2021 Broadway St	Transfer Station
SONOMA COUNTY (19	))		
Cloverdale	Ace Hardware Cloverdale	750 S Cloverdale Blvd	Retail
Cotati	Dunn-Edwards	407 Aaron St	Retail
Healdsburg	Garrett Ace Hardware	1340 Healdsburg Ave	Retail
Petaluma	Kelly-Moore	905 Lakeville St	Retail
Petaluma	Orchard Supply Hardware	1390 N McDowell Blvd	Retail
Petaluma	Petersons Paint & Decorating	800 Lindberg Ln STE 140	Retail
Petaluma	Sherwin-Williams	905 E Washington St	Retail
Petaluma	Sonoma County Household Toxics Facility	500 Mecham Rd	HHW Facility
Rohnert Park	Kelly-Moore	480 Rohnert Park Expy	Retail



### FY2018 PAINTCARE SITES IN CALIFORNIA - PAGE 24 OF 52

	188			
	City/Town	Site Name	Address	Туре
	Rohnert Park	Sherwin-Williams	5673 Redwood Dr	Retail
,	Santa Rosa	Kelly-Moore	1026 Fourth St	Retail
,	Santa Rosa	Kelly-Moore	1478 Guerneville Rd	Retail
,	Santa Rosa	Kelly-Moore	217 Roberts Ave	Retail
,	Santa Rosa	Orchard Supply Hardware	2230 Cleveland Ave	Retail
,	Santa Rosa	Sherwin-Williams	3310 Airway Dr	Retail
,	Santa Rosa	Sherwin-Williams	1350 Farmers Ln	Retail
,	Sebastopol	Sebastopol Hardware Center	660 Gravenstein Hwy N	Retail
,	Sonoma	Kelly-Moore	18506 Hwy 12	Retail
,	Windsor	Garrett Ace Hardware	10540 Old Redwood Hwy	Retail
ST	ANISLAUS COUNTY (13)			
	Modesto	Dunn-Edwards	2000 W Orangeburg Ave	Retail
	Modesto	Habitat for Humanity Restore	630 Kearney Ave	Reuse Store
	Modesto	Kelly-Moore	1004 McHenry Ave	Retail
	Modesto	Orchard Supply Hardware	1800 Oakdale Rd STE A	Retail
	Modesto	Orchard Supply Hardware	2800 Sisk Rd	Retail
	Modesto	PPG Paints	1447 Coldwell Ave	Retail
	Modesto	Sherwin-Williams	3301 McHenry Ave	Retail
	Modesto	Stanislaus HHW Facility	1710 Morgan Rd	HHW Facility
	Modesto	Vista Paint	1944 W Orangeburg Ave	Retail
	Patterson	Sherwin-Williams	1065 Sperry Ave	Retail
,	Salida	Kelly-Moore	5382 Pirrone Rd	Retail
-	Turlock	Kelly-Moore	2100 W Monte Vista Ave	Retail
•	Turlock	Orchard Supply Hardware	3051 Geer Rd	Retail
SU	TTER COUNTY (1)			
,	Yuba City	Sherwin-Williams	1191 Bridge St	Retail
TEI	HAMA COUNTY (5)			
(	Corning	Corning Ace Hardware	2020 Solano St	Retail
(	Corning	Tehama County Landfill (HHW Facility)	3281 Highway 99 W	HHW Facility
	Los Molinos	Los Molinos Ace Hardware	7930 State Highway 99E	Retail
	Red Bluff	Paint Mart	435 Antelope Blvd	Retail
l	Red Bluff	Tehama County Landfill	19995 Plymire Rd	HHW Facility
TR	INITY COUNTY (1)			
١	Weaverville	Trinity Lumber & Building Supply	230 Washington St	Retail



### FY2018 PAINTCARE SITES IN CALIFORNIA - PAGE 25 OF 52

City/Town	Site Name	Address	Туре
TULARE COUNTY (5)			
Dinuba	Dinuba Ace Lumber	441 W Tulare St	Retail
Porterville	Sherwin-Williams	1212 W Olive Ave	Retail
Visalia	Kelly-Moore	3220 Mooney Blvd	Retail
Visalia	Orchard Supply Hardware	2230 W Walnut Ave	Retail
Visalia	PPG Paints	2010 E Mineral King Ave	Retail
TUOLUMNE COUNTY (5)			
Groveland	Groveland Transfer Station (HHW Facility)	10700 Merrell Rd	HHW Facility
Jamestown	Jamestown HHW Facility	17855 High School Rd	HHW Facility
Sonora	Cal Sierra Transfer Station (ABOP)	19309 Industrial Dr	Transfer Station
Sonora	Kelly-Moore	880 Sanguinetti Rd	Retail
Sonora	Orchard Supply Hardware	750 Mono Way	Retail
VENTURA COUNTY (19)			
Camarillo	Camarillo HHW Facility	880 Verdulera St	HHW Facility
Camarillo	City of Oxnard HHW Facility	880 Verdulera St	HHW Facility
Camarillo	Decor West	2124 Ventura Blvd	Retail
Moorpark	Sherwin-Williams	275 W Los Angeles Ave	Retail
Newbury Park	Thousand Oaks HHW Facility	2010 Conejo Center Dr	HHW Facility
Ojai	Frontier Paint & Wallcovering	227 Baldwin Rd	Retail
Oxnard	Dunn-Edwards	685 E Ventura Blvd	Retail
Oxnard	Sherwin-Williams	2011 Auto Center Dr	Retail
Oxnard	Vista Paint	2100 Outlet Center Dr	Retail
Simi Valley	Dunn-Edwards	50 West Easy St	Retail
Simi Valley	Sherwin-Williams	3200 E Los Angeles Ave	Retail
Simi Valley	Sherwin-Williams	540 E Los Angeles Ave	Retail
Thousand Oaks	Decor Color & Design	2820 E Thousand Oaks Blvd	Retail
Thousand Oaks	Dunn-Edwards	360 E Thousand Oaks Blvd	Retail
Thousand Oaks	Orchard Supply Hardware	1934 E Avenida De Los Arboles	Retail
Thousand Oaks	Sherwin-Williams	2994 E Thousand Oaks Blvd	Retail
Ventura	City of Ventura HHW Facility	5275 Colt St	HHW Facility
Ventura	Gold Coast Recycling	5275 Colt St	Transfer Station
Ventura	Ventura County Pollution Prevention Center (HHW Facility)	5777 N Ventura Ave	HHW Facility
YOLO COUNTY (6)			

4120 Chiles Rd

Retail

Kelly-Moore

Davis



### FY2018 PAINTCARE SITES IN CALIFORNIA - PAGE 26 OF 52

City/Town	Site Name	Address	Type
Esparto	Esparto Convenience Center	27075 County Rd 19A	Transfer Station
West Sacramento	Kelly-Moore	831 Harbor Blvd	Retail
Woodland	Orchard Supply Hardware	1350 E Main St	Retail
Woodland	Sherwin-Williams	1392 E Main St	Retail
Woodland	Yolo County Central Landfill	44090 County Rd	HHW Facility
YUBA COUNTY (2)			
Marysville	Habitat for Humanity Restore	202 D St	Reuse Store
Yuba City	Yuba-Sutter HHW Facility	134 Burns Dr	HHW Facility



### FY2018 PAINTCARE SITES IN CALIFORNIA - PAGE 27 OF 52

City/Town	Site Name	Address	Type	
Supplemental Sites	243 Sites			
ALAMEDA COUNTY (8)				
Alameda	Former Alameda Naval Air Station (County Event)	Apron and Taxiway	HHW Event	2
Albany	Golden Gate Fields (County Event)	1100 Eastshore Hwy	HHW Event	2
Castro Valley	Canyon Middle School (County Event)	19600 Cull Canyon Rd	HHW Event	1
Dublin	Micro Dental Parking Lot (City Event)	5601 Arnold Dr	HHW Event	1
Oakland	Oakland Coliseum (County Event)	7000 Coliseum Way	HHW Event	1
Pleasanton	County Fairgrounds (County Event)	4501 Pleasanton Ave	HHW Event	1
San Leandro	San Leandro Public Works (County Event	) 14200 Chapman St	HHW Event	1
San Lorenzo	Arroyo High School (County Event)	15701 Lorenzo Ave	HHW Event	1
ALPINE COUNTY (1)				
Markleeville	Alpine County Public Works (County Event)	50 Diamond Valley Rd	HHW Event	2
CALAVERAS COUNTY (3	)			
Arnold	Arnold Calaveras County Rd Yard (County Event)	/ 1191 Linebaugh Rd	HHW Event	1
San Andreas	San Andreas Government Ctr Parking Lot (County Event)	891 Mountain Ranch Rd	HHW Event	1
West Point	West Point CalTrans Yard (County Event)	22412 Hwy 26	HHW Event	1
CONTRA COSTA COUNT	Y (5)			
Brentwood	Brentwood Transfer Station (Delta Diablo Event)	2301 Elkins Way	HHW Event	1
Discovery Bay	Discovery Bay Elementary School (Delta Diablo Event)	1700 Willow Lake Rd	HHW Event	1
El Sobrante	El Sobrante Christian School (WCC Event	) 5070 Appian Way	HHW Event	1
Hercules	Hercules Corp Yard (WCC Event)	1000 Sycamore Ave	HHW Event	2
Richmond	Parking Lot (WCC Event)	2400 Barrett Ave	HHW Event	1
DEL NORTE COUNTY (1)				
Crescent City	Del Norte County (County Event)	1700 State St	HHW Event	1
FRESNO COUNTY (2)				
Fresno	Fresno County Fairgrounds (County Event)	1121 S Chance Ave	HHW Event	1
Mendota	Mendota City Hall (County Event)	643 Quince St	HHW Event	1



### FY2018 PAINTCARE SITES IN CALIFORNIA - PAGE 28 OF 52

City/Town	Site Name	Address	Туре	
HUMBOLDT COUNTY (1)				
Samoa	Eel River Resource Recovery (Dropped July 2017)	555 Vance Ave	Transfer Station	
INYO COUNTY (4)				
Big Pine	Big Pine Transfer Station (HHW Facility)	Big Pine Dump Rd	HHW Facility	
Bishop	Bishop Landfill (HHW Facility)	110 Sunland Rd	HHW Facility	
Independence	Independence Landfill (HHW Facility)	Dump Rd	HHW Facility	
Lone Pine	Lone Pine Landfill (HHW Facility)	450 Substation Rd	HHW Facility	
KERN COUNTY (9)				
Boron	Boron Landfill (County Event)	11400 Boron Ave	HHW Event	1
California City	California City Airport (County Event)	22636 Airport Way	HHW Event	1
Delano	McFarland Delano Transfer Station (County Event)	11249 Stradley Ave	HHW Event	2
Kernville	Kern Valley Transfer Station Kernville (County Event)	6092 Wulstein Ave	HHW Event	3
Lebec	Lebec Transfer Station (County Event)	300 Landfill Rd	HHW Event	4
Mojave	Mojave Special Waste Facility	17035 Finnin St	HHW Facility	
Taft	Taft Landfill (County Event)	13351 Elk Hills Rd	HHW Event	2
Tehachapi	Henrys Home for Less (Closed Nov 2017)	430 W J St	Retail	
Tehachapi	Tehachapi Landfill (County Event)	12001 Tehachapi Blvd	HHW Event	6
KINGS COUNTY (1)				
Hanford	Hanford High School West (PaintCare Event)	1150 West Lacey Blvd	PaintCare Event	1
LAKE COUNTY (3)				
Clearlake	Quackenbush Mountain Compost Facility (County Event)	16520 Davis St	HHW Event	5
Hidden Valley	Hidden Valley Fire Station (County Event)	19287 Hartman Rd	HHW Event	1
Lucerne	Lucerne Harbor (County Event)	6319 E Hwy 20	HHW Event	1
LASSEN COUNTY (1)				
Susanville	Bass Hill Landfill (County Event)	469-700 Johnstonville Dump Rd	HHW Event	1
LOS ANGELES COUNTY (82)				
Agoura	Calabasas Landfill (County Event)	5300 Lost Hills Rd	HHW Event	1
Alhambra	DPW Parking Lot (County Event)	900 S Fremont Ave	HHW Event	1
Altadena	LA County DPW Fleet Maintenance Yard (County Event)	252 W Mountain View Ave	HHW Event	1



### FY2018 PAINTCARE SITES IN CALIFORNIA - PAGE 29 OF 52

City/Town	Site Name	Address	Туре	
Arcadia	City of Arcadia (County Event)	285 W Huntington Dr	HHW Event	1
Arleta	Branford Recreation Center (City Event)	13306 Branford St	HHW Event	2
Artesia	Artesia Park (County Event)	18750 Clarkdale Ave	HHW Event	1
Azusa	Northrop-Grumman Corp (County Event)	1111 W Third St	HHW Event	1
Baldwin Park	City of Baldwin Park (HHCountyW Event)	4100 Baldwin Park Blvd	HHW Event	1
Bell Gardens	Bell City Yard (County Event)	5320 Gage Ave	HHW Event	1
Bellflower	Simms Park (County Event)	16614 Clark Ave	HHW Event	1
Beverly Hills	City of Beverly Hills (County Event)	Foothill Rd (Alden Dr & W 3rd)	HHW Event	1
Burbank	City of Burbank (County Event)	1845 Ontario St	HHW Event	1
Carson	Joint Water Pollution Control Plant (County Event)	24501 S Figueroa St	HHW Event	1
Claremont	Claremont Corporate Yard (County Event	) 1616 Monte Vista Ave	HHW Event	1
Compton	Compton College (County Event)	1111 E Artesia Blvd	HHW Event	1
Covina	City of Covina City Yard (County Event)	534 N Barranca Ave	HHW Event	1
Culver City	Bill Botts Field (County Event)	9700 Jefferson Blvd	HHW Event	1
Culver City	Culver City (County Event)	10808 Culver Blvd	HHW Event	1
Diamond Bar	City Streets Gateway Corporate Center (County Event)	1300 Block of Bridge Gate Dr	HHW Event	1
Downey	City of Downey (County Event)	9300 Imperial Hwy	HHW Event	1
Duarte	City of Duarte Civic Center (County Event	) 1600 Huntington Dr	HHW Event	1
El Monte	El Monte Airport (County Event)	4233 N Santa Anita Ave	HHW Event	1
Gardena	Arthur Johnson Park (County Event)	1200 W 170th st	HHW Event	1
Glendora	Citrus College Stadium Parking Lot (County Event)	1000 W Foothill Blvd	HHW Event	1
Hacienda Heights	Dibble Adult School (County Event)	1600 Pontenova Ave	HHW Event	1
Hawthorne	Sports Center (County Event)	3851 W El Segundo Blvd	HHW Event	1
Hermosa Beach	Clark Field (County Event)	861 Valley Dr	HHW Event	1
Huntington Park	Huntington Park City Yard (County Event)	6900 Bissell St	HHW Event	1
Inglewood	Lennox Park & Ride Lot (County Event)	11230 South Acacia St	HHW Event	1
Irwindale	City of Irwindale (County Event)	160 E Longden Ave	HHW Event	1
La Habra Heights	Hacienda Park (County Event)	1885 N Hacienda Blvd	HHW Event	1
La Mirada	La Mirada Regional Park (County Event)	13701 Adelfa Dr	HHW Event	1
La Puente	La Puente Park (County Event)	501 N Glendora Ave	HHW Event	1
La Verne	City of La Verne (County Event)	Fairplex Dr and W McKinley Ave	HHW Event	1
Lake Los Angeles	Vista San Gabriel Elementary (County Event)	18020 E Ave 0	HHW Event	1
Lake View Terrace	Hansen Dam Rec Center (City Event)	11770 Foothill Blvd	HHW Event	1
Lancaster	Jet Hawk Stadium (PaintCare Event)	45116 Valley Central Way	PaintCare Event	1



### FY2018 PAINTCARE SITES IN CALIFORNIA - PAGE 30 OF 52

City/Town	Site Name	Address	Type	
Lawndale	Lawndale High School (County Event)	14901 S Inglewood Ave	HHW Event	1
Lomita	City of Lomita (County Event)	24300 Narbonne Ave	HHW Event	1
Long Beach	Sherwin-Williams (Dropped Jul 2017)	1168 Harbor Ave	Retail	
Los Angeles	Eagle Rock Rec Center (City Event)	1100 Eagle Vista Dr	HHW Event	1
Los Angeles	Harvard Rec Center (City Event)	1535 W 62nd St	HHW Event	1
Los Angeles	Los Angeles City of RSM (City Event)	3800 S Crenshaw Blvd	HHW Event	1
Los Angeles	Montecito Heights Rec Center (City Event)	4545 Homer St	HHW Event	1
Los Angeles	Roosevelt Park Senior Center (County Event)	7600 Graham Ave	HHW Event	2
Los Angeles	South Park Recreation Center (City Event	c) 345 E 51st St	HHW Event	2
Los Angeles	Yosemite Recreation Center (City Event)	1840 Yosemite Dr	HHW Event	1
Lynwood	Lynwood City Streets (County Event)	1790 Bellinger St	HHW Event	1
Malibu	City of Malibu (County Event)	23519 W Civic Center Way	HHW Event	1
Marina Del Rey	Boat Yard Parking Lot (County Event)	13501 Fiji Way	HHW Event	1
Maywood	Maywood Parks & Rec (County Event)	57th St @ Heliotrope Ave	HHW Event	1
Monrovia	City of Monrovia (County Event)	181 W Huntington Dr	HHW Event	1
Monterey Park	City of Monterey Park (County Event)	Bleakwood Ave and Floral Dr	HHW Event	1
North Hollywood	North Hollywood Recreation Center (City Event)	11430 Chandler Blvd	HHW Event	1
Norwalk	Cerritos College (County Event)	11110 Alondra Blvd	HHW Event	1
Paramount	Paramount Swap Meet (County Event)	7900 All American City Way	HHW Event	1
Pasadena	PPG Paints (Closed Feb 2018)	2180 E Walnut St (closed 2/2/18)	Retail	
Pasadena	Rose Bowl Parking Lot K (County Event)	1001 Rose Bowl Blvd	HHW Event	2
Pico Rivera	SoCal Gas (County Event)	8101 Rosemead Blvd	HHW Event	1
Pomona	LA County Fair (County Event)	1101 W McKinley Ave	HHW Event	1
Rancho Palos Verdes	Rancho Palos Verdes (County Event)	30940 Hawthorne Blvd	HHW Event	1
Redondo Beach	Performing Arts Center (County Event)	1935 Manhattan Beach Blvd	HHW Event	1
Rosemead	Southern California Edison (County Event)	2255 Walnut Grove Ave	HHW Event	1
Rowland Heights	Rowland High School (County Event)	2000 S Otterbein St	HHW Event	2
S El Monte	South El Monte (County Event)	1415 Santa Anita Ave	HHW Event	1
S Pasadena	South Pasadena School District (County Event)	1020 El Centro St	HHW Event	1
San Gabriel	San Gabriel Public Works Yard (County Event)	917 E Grand Ave	HHW Event	1
Santa Clarita	City of Santa Clarita Park & Ride (County Event)	19201 Via Princessa	HHW Event	1



### FY2018 PAINTCARE SITES IN CALIFORNIA - PAGE 31 OF 52

City/Town	Site Name	Address	Туре	
Santa Clarita	City of Santa Clarita Park & Ride (PaintCare Event)	19201 Via Princessa	PaintCare Event	1
Santa Clarita	College of the Canyons (County Event)	26455 Rockwell Canyon Rd	HHW Event	2
Santa Fe Springs	Rio Hondo College Fire Academy (County Event)	11400 Greenstone Ave	HHW Event	1
Sherman Oaks	Van Nuys Sherman Oaks Rec Ctr (City Event)	14201 Huston St	HHW Event	1
Sherman Oaks	Vista Paint (Dropped Mar 2018)	5840 Sepulveda Blvd	Retail	
Sierra Madre	City of Sierra Madre (County Event)	45 Mariposa St	HHW Event	1
South Gate	South Gate Park (County Event)	4701 Tweedy Blvd	HHW Event	1
Sunland	Sunland Rec Center (City Event)	8651 Foothill Blvd	HHW Event	1
Sylmar	Sylmar Recreation Center (City Event)	13109 Borden Ave	HHW Event	1
Torrance	Normandale Playground (City Event)	22400 Halldale Ave	HHW Event	1
Torrance	Parking Lot at Honda in Torrance (County Event)	1919 Torrance Blvd	HHW Event	1
West Covina	West Covina Maintenance Dept (County Event)	825 Sunset Ave	HHW Event	1
Whittier	Liberty Community Plaza (County Event)	14181 Telegraph Rd	HHW Event	1
Whittier	Rio Hondo College (County Event)	3600 Workman Mill Rd	HHW Event	1
MADERA COUNTY (2)				
Madera	Madera Ranchos (County Event)	37398 Berkshire Dr	HHW Event	1
Oakhurst	Yosemite High School (County Event)	50200 Rd 427	HHW Event	1
MARIN COUNTY (2)				
Bolinas	Bolinas Fire Dept Mesa Park (City Event)	100 Mesa Rd	HHW Event	1
Point Reyes Station	Point Reyes Fire Station (City Event)	101 Fourth St	HHW Event	1
MARIPOSA COUNTY (1)				
Mariposa	Mariposa County Fairgrounds (PaintCare Event)	5007 Fairgrounds Rd	PaintCare Event	1
MENDOCINO COUNTY (8)				
Boonville	Mendocino County Fair & Apple Show (HazMobile)	14400 Highway 128	HHW Event	2
Comptche	Comptche Fire Department (HazMobile)	8491 Flynn Creek Rd	HHW Event	1
Covelo	Covelo Transfer Station (HazMobile)	90500 Refuse Rd	HHW Event	1
Laytonville	Laytonville Fire Department (HazMobile)	44950 Willis Ln	HHW Event	3
Point Arena	Point Arena Pier (HazMobile)	810 Port Rd	HHW Event	1
Sea Ranch	Sea Ranch North Fire Station (HazMobile)	960 Annapolis Rd	HHW Event	5



### FY2018 PAINTCARE SITES IN CALIFORNIA - PAGE 32 OF 52

	City/Town	Site Name	Address	Type	
	Willits	Brooktrails Community Services District (HazMobile)	24860 Birch St	HHW Event	1
	Willits	Willits Corporation Yard (HazMobile)	380 E Commercial St	HHW Event	4
N	IERCED COUNTY (1)				
	Los Banos	Los Banos Fairgrounds (County Event)	403 F Street	HHW Event	2
N	ONTEREY COUNTY (15)				
	Aromas	A R Wilson Community Park (SVSWA Event)	300 Aromas Rd	HHW Event	1
	Chualar	Chualar School Parking Lot (SVSWA Event)	24285 Lincoln St	HHW Event	1
	Gonzales	Fairview Middle School (SVSWA Event)	401 Fouth St	HHW Event	3
	Greenfield	Greenfield Memorial Hall (SVSWA Event)	615 El Camino Real	HHW Event	2
	Greenfield	Tri-Cities Disposal Yard (SVSWA Event)	621 El Camino Real	HHW Event	1
	King City	King City High School (SVSWA Event)	720 Broadway St	HHW Event	4
	Monterey	Monterey Peninsula College (District Event)	980 Fremont St	HHW Event	1
	Pajaro	Berry Bowl Parking Lot (SVSWA Event)	416 Salinas Rd	HHW Event	2
	Pebble Beach	Pebble Beach Community Services District (District Event)	3101 Forest Lake Rd	HHW Event	1
	Prunedale	Ace Hardware Prunedale Shopping Center (SVSWA Event)	8065 San Miguel Canyon Rd	HHW Event	2
	San Ardo	Monterey County Public Works (SVSWA Event)	62544 Main St	HHW Event	1
	San Lucas	San Lucas Elementary School (SVSWA HHW Event)	53675 San Benito St	HHW Event	1
	Soledad	Soledad City Corp Yard (SVSWA Event)	1060 State St	HHW Event	1
	Soledad	Soledad High School (SVSWA Event)	425 Gabilan Dr	HHW Event	1
	Soledad	Soledad Mission Shopping Center (SVSWA Event)	3016 H De La Rosa Sr St	HHW Event	1
N	APA COUNTY (2)				
	Calistoga	Napa County Fairgrounds (Upper Valley WMA Event)	1435 N Oak St	HHW Event	1
	St Helena	Rutherford Grove Winery (Upper Valley WMA Event)	1673 St Helena Hwy	HHW Event	1
N	EVADA COUNTY (1)				
	Truckee	Truckee Tahoe Airport (PaintCare Event)	10356 Truckee Airport Rd	PaintCare Event	1
0	RANGE COUNTY (6)				
	Cypress	Cypress Civic Center (City Event)	5275 Orange Ave	HHW Event	1



### FY2018 PAINTCARE SITES IN CALIFORNIA - PAGE 33 OF 52

City/Town	Site Name	Address	Type	
La Habra	La Habra Parks Maintenance Division (City Event)	621 W Lambert Rd	HHW Event	2
La Habra	Vista Paint (Closed Dec 2017)	1450 S Harbor Blvd	Retail	
Laguna Beach	Laguna Beach Maintenance Yard (City Event)	1900 Laguna Canyon Rd	HHW Event	1
Lake Forest	El Toro High School (City Event)	25255 Toledo Way	HHW Event	2
Tustin	Main Street Water Facility (City Event)	235 E Main St	HHW Event	1
PLACER COUNTY (3)				
Auburn	Gold Country Fairgrounds (Western Placer WMA Event)	1273 High St	HHW Event	1
Colfax	Colfax High School (Recology Event)	25995 Ben Taylor Rd	HHW Event	1
Foresthill	Foresthill High School (Recology Event)	23319 Foresthill Rd	HHW Event	1
PLUMAS COUNTY (2)				
Portola	Delleker Transfer Station (County Event)	73980-A Industrial Way	HHW Event	1
Quincy	Quincy Transfer Station (County Event)	50 Abernathy Ln	HHW Event	2
RIVERSIDE COUNTY (19)				
Anza	Anza Transfer Station (County Event)	40329 Terwilliger Rd	HHW Event	2
Beaumont	Lamb Canyon Landfill (County Event)	16411 Lamb Canyon Rd	HHW Event	4
Blythe	County Administration Center (County Event)	260 N Broadway St	HHW Event	2
Cathedral City	Edom Hill Transfer Station (County Event)	70-100 Edom Hill Rd	HHW Event	4
Coachella	Bagdouma Park (County Event)	84625 Bagdad Ave	HHW Event	2
Corona	City of Corona City Hall (County Event)	400 S Vicentia Ave	HHW Event	4
Desert Center	Desert Center Landfill (County Event)	17 991 Kaiser Rd	HHW Event	1
Hemet	City of Hemet Corp Yard (PaintCare Event)	3777 Industrial Ave	PaintCare Event	2
ldyllwild	Riverside County Trans Maint Facility (County Event)	25780 Johnson Rd	HHW Event	2
Indio	Riverside County Fair Grounds (County Event)	46-350 Arabia St	HHW Event	2
La Quinta	La Quinta City Hall Parking Lot (County Event)	78495 Calle Tampico	HHW Event	2
Lake Elsinore	Lake Elsinore HHW Collection Facility	512 N Langstaff St	HHW Facility	
Mecca	Riverside County Sheriffs Substation (County Event)	91-260 Ave 66	HHW Event	2
Moreno Valley	Moreno Valley City Maintenance Facility (County Event)	15670 Perris Blvd	HHW Event	2
Murrieta	Murrieta City Hall (County Event)	24601 Jefferson Ave	HHW Event	2



### FY2018 PAINTCARE SITES IN CALIFORNIA - PAGE 34 OF 52

City/Town	Site Name	Address	Type	
Perris	Good Hope / Meadowbrook Fire Station (County Event)	21565 Steele Peak Dr	HHW Event	1
Perris	Mead Valley Community Center (County Event)	21091 Rider St	HHW Event	2
Pinyon Pines	Pinyon Flats Transfer Station (County Event)	South End of Pinyon Flats Rd	HHW Event	2
Temecula	City Public Works Parking Lot (County Event)	43200 Business Pk Dr	HHW Event	2
SACRAMENTO COUNTY (2)				
Citrus Heights	City of Citrus Heights (City Event)	6041 Sunrise Mall Rd	HHW Event	1
Folsom	American River Ace Hardware (Dropped Mar 2018)	9500 Greenback Ln ste 10	Retail	
SAN BERNARDINO COUNTY	(6)			
Helendale	Helendale Fire Station (County Event)	27089 Helendale Rd	HHW Event	1
Montclair	Sherwin-Williams (Closed Apr 2018)	5350 Olive St	Retail	
Needles	Needles City Yard (County Event)	112 Robuffa St	HHW Event	2
Phelan	CR&R (County Event)	9828 Buckwheat Rd	HHW Event	1
Trona	County Fire Station (HHW Facility)	83732 Trona Rd	HHW Facility	
Yucaipa	Yucaipa Equestrian Center (County Event)	13273 California St	HHW Event	1
SAN DIEGO COUNTY (9)				
Bonsall	Bonsall Community Center (County Event)	31505 Old River Rd	HHW Event	1
Carlsbad	City of Carlsbad (RSWA Event)	5815 El Camino Real	HHW Event	1
Chula Vista	Camarena Elementary School (City Event)	1650 Exploration Falls Dr	HHW Event	1
Fallbrook	Ingold Sports Park (County Event)	2551 Olive Hill Rd	HHW Event	1
La Mesa	City of La Mesa HHW Facility	8184 Commercial St	HHW Facility	
Pine Valley	Pine Valley County Park (County Event)	28810 Old Hwy 80	HHW Event	1
San Diego	Habitat for Humanity ReStore (Moved Oct 2017)	t 10222 San Diego Mission Rd	Reuse Store	
San Diego	Vista Paint (Closed Oct 2017)	1103 Morena Blvd	Retail	
Warner Springs	Warner Springs Community Center (County Event)	30950 Highway 79	HHW Event	1
SAN JOAQUIN COUNTY (4)				
Lodi	Lodi Transfer Station (County Event)	1333 E Turner Rd	HHW Event	1
Stockton	Stockton Ace Hardware (Dropped Dec 2017)	3201 W Benjamin Holt Dr	Retail	
Tracy	Tracy Airport (County Event)	5749 S Tracy Blvd	HHW Event	1



### FY2018 PAINTCARE SITES IN CALIFORNIA - PAGE 35 OF 52

City/Town	Site Name	Address	Туре	
Tracy	Tracy City Hall (County Event)	333 Civic Center Dr	HHW Event	1
SAN MATEO COUNTY (9)				
Daly City	Daly City City Hall (County Event)	333 90th St	HHW Event	4
East Palo Alto	East Palo Alto City Hall (County Event)	2415 University Ave	HHW Event	4
La Honda	La Honda Corporation Yard (County Event)	59 Entrada Way	HHW Event	1
Menlo Park	Menlo Park Public Works (County Event)	333 Burgees Dr	HHW Event	2
Pacifica	Recology of the Coast (County Event)	1046 Palmetto Ave	HHW Event	11
Portola Valley	Portola Valley Town Hall (County Event)	765 Portola Valley Rd	HHW Event	1
Redwood City	Redwood City Maintenance Yard (County Event)	1400 Broadway	HHW Event	4
San Mateo	San Mateo County Event Center (PaintCare Event)	1346 Saratoga Dr	PaintCare Event	1
South San Francisco	Blue Line Transfer Station (County Event)	500 E Jamie Ct	HHW Event	11
SANTA BARBARA COUNTY	(3)			
Carpinteria	City Hall & Police Station Parking Lot (City Event)	5775 Carpinteria Ave	HHW Event	1
Los Olivos	Santa Ynez ValleyTransfer Station (County Event)	404 Foxen Canyon Rd	HHW Event	2
New Cuyama	New Cuyama Transfer Station (County Event)	5073 Highway 166	HHW Event	1
SANTA CLARA COUNTY (7)				
Los Altos	Egan Junior High School (County Event)	102 West Portola Ave	HHW Event	1
Milpitas	Milpitas High School (County Event)	1285 Escuela Pkwy	HHW Event	1
Mountain View	Mountain View Corp Yard (County Event)	231 N Whishman Rd	HHW Event	1
San Jose	Capitol Caltrain Station Park & Ride (PaintCare Event)	3400 Monterey Hwy @ Fehren Dr	PaintCare Event	2
Santa Clara	City of Santa Clara Public Works (County Event)	1700 Walsh Ave	HHW Event	2
Santa Clara	Santa Clara Transit Center (PaintCare Event)	500 Benton St	PaintCare Event	1
Sunnyvale	Sunnyvale Coirporation Yard (County Event)	221 Commercial St	HHW Event	3
STANISLAUS COUNTY (11)				
Hughson	Vacant Lot in Hughson (County Event)	3700 Walker Ln	HHW Event	1
La Grange	Parking Area in La Grange (County Event)	S Old La Grande Rd (at Floto St)	HHW Event	1
Modesto	Grogan Community Park (County Event)	3601 Litt Rd	HHW Event	1
Modesto	Modesto City (County Event)	1625 McHenry Ave	HHW Event	1



### FY2018 PAINTCARE SITES IN CALIFORNIA - PAGE 36 OF 52

Type	
HHW Event	1
HHW Event	4
HHW Event	2
HHW Event	1
o PaintCare Event	1
HHW Event	1
HHW Event	1
HHW Event	1
PaintCare Event	1
HHW Event	1
HHW Event	1
HHW Event	2
HHW Event	2
	HHW Event



### FY2018 PAINTCARE SITES IN CALIFORNIA - PAGE 37 OF 52

City/Town	Site Name	Address	Туре
arge Volume Pick-Up Sites	519 Sites		
LAMEDA COUNTY (41)			
Berkeley	[Painting Contractor]		RLVP
Castro Valley	[Church]		LVP
Castro Valley	[Property Management]		LVP
Dublin	[Painting Contractor]		LVP
Fremont	[Construction]		LVP
Fremont	[Construction]		LVP
Fremont	[Drywall Contractor]		RLVP
Fremont	[Drywall Contractor]		RLVP
Fremont	[Painting Contractor]		LVP
Fremont	[Painting Contractor]		LVP
Fremont	[Storage Facility]		LVP
Hayward	[Apartment Building Management]		LVP
Hayward	[Construction]		RLVP
Hayward	[Construction]		LVP
Hayward	[Household]		LVP
Hayward	[Painting Contractor]		LVP
Livermore	[Painting Contractor]		LVP
Livermore	[Painting Contractor]		LVP
Livermore	[Painting Contractor]		LVP
Livermore	[Painting Contractor]		LVP
Livermore	[Property Management]		LVP
Newark	[Apartment Building Management]		LVP
Newark	[Freight Carrier]		LVP
Oakland	[Construction]		LVP
Oakland	[Painting Contractor]		RLVP
Oakland	[Painting Contractor]		LVP
Oakland	[Painting Contractor]		RLVP
Oakland	[Painting Contractor]		LVP
Oakland	[Property Management]		LVP
Oakland	[Property Management]		LVP
Oakland	[Property Management]		LVP
Oakland	[State Government]		LVP
Pleasanton	[City Government]		LVP



### **PAINTCARE SITES**

### FY2018 PAINTCARE SITES IN CALIFORNIA - PAGE 38 OF 52

City/Town	Site Name	Address	Туре
Pleasanton	[Construction]		LVP
Pleasanton	[Painting Contractor]		RLVP
Pleasanton	[Painting Contractor]		LVP
San Francisco	[Property Management]		LVP
San Leandro	[Construction]		LVP
San Leandro	[Construction]		LVP
San Leandro	[Construction]		LVP
San Lorenzo	[Sports Organization]		LVP
AMADOR COUNTY (3	)		
Jackson	[Hardware Store]		LVP
Pioneer	[Painting Contractor]		LVP
Volcano	[Household]		LVP
BUTTE COUNTY (1)			
Paradise	[Construction]		LVP
CALAVERAS COUNTY	(1)		
Murphys	[Painting Contractor]		LVP
CONTRA COSTA COU	NTY (26)		
Antioch	[Household]		LVP
Antioch	[Painting Contractor]		LVP
Antioch	[Property Management]		LVP
Brentwood	[Painting Contractor]		LVP
Brentwood	[Painting Contractor]		RLVP
Clayton	[Detention Facility]		LVP
Concord	[Construction]		LVP
Concord	[Construction]		LVP
Concord	[Painting Contractor]		LVP
Concord	[Painting Contractor]		RLVP
Concord	[Painting Contractor]		LVP
Concord	[Painting Contractor]		LVP
Concord	[School District]		LVP
Martinez	[Construction]		LVP
Martinez	[Painting Contractor]		RLVP
Moraga	[School District]		LVP
Pacheco	[Construction]		LVP
Pacheco	[Painting Contractor]		LVP



### FY2018 PAINTCARE SITES IN CALIFORNIA - PAGE 39 OF 52

City/Town	Site Name	Address	Туре
Pittsburg	[Household]		LVP
Richmond	[Furniture Manufacturer]		LVP
Richmond	[Painting Contractor]		LVP
Richmond	[Property Management]		LVP
Richmond	[Painting Contractor]		RLVP
San Ramon	[Painting Contractor]		LVP
Walnut Creek	[Construction]		LVP
Walnut Creek	[Senior Living]		LVP
FRESNO COUNTY (8)			
Clovis	[City Government]		LVP
Clovis	[Painting Contractor]		LVP
Fresno	[Apartment Building Management	t]	LVP
Fresno	[Apartment Building Management	t]	LVP
Fresno	[Contractor]		LVP
Fresno	[Painting Contractor]		LVP
Fresno	[University]		LVP
Mendota	[City Government]		LVP
IMPERIAL COUNTY (1	.)		
El Centro	[Detention Facility]		LVP
KERN COUNTY (3)			
Bakersfield	[Painting Contractor]		LVP
Bakersfield	[Painting Contractor]		LVP
Bakersfield	[Painting Contractor]		LVP
KINGS COUNTY (1)			
NAS Lemoore	[Military Housing]		LVP
LOS ANGELES COUNT	TY (110)		
Alhambra	[Assisted Living Facility]		LVP
Arcadia	[Apartment Building Management	t]	LVP
Azusa	[Graffiti Abatement]		LVP
Baldwin Park	[Construction]		LVP
Bellflower	[Construction]		LVP
Beverly Hills	[Property Management]		LVP
Beverly Hills	[Property Management]		LVP
Calabasas	[Property Management]		LVP



### FY2018 PAINTCARE SITES IN CALIFORNIA - PAGE 40 OF 52

City/Town	Site Name	Address	Type
Canoga Park	[Signs]		LVP
Canyon Country	[Household]		LVP
Chatsworth	[Painting Contractor]		RLVP
Chatsworth	[Painting Contractor]		LVP
Chatsworth	[Painting Contractor]		LVP
Culver City	[Household]		LVP
Duarte	[Hospital]		LVP
El Monte	[School District]		LVP
El Segundo	[Construction]		LVP
Gardena	[Construction]		LVP
Gardena	[Painting Contractor]		LVP
Hacienda Heights	[Construction]		LVP
Harbor City	[Hospital]		LVP
Huntington Park	[Property Management]		LVP
Inglewood	[Property Management]		LVP
La Mirada	[Painting Contractor]		LVP
La Verne	[County Government]		LVP
Lancaster	[Detention Facility]		LVP
Lancaster	[Painting Contractor]		LVP
Long Beach	[Apartment Building Management]		LVP
Long Beach	[Construction]		LVP
Long Beach	[Property Management]		LVP
Long Beach	[Property Management]		LVP
Long Beach	[University]		LVP
Los Angeles	[Apartment Building Management]		LVP
Los Angeles	[City Government]		LVP
Los Angeles	[City Government]		LVP
Los Angeles	[Clothing Store]		LVP
Los Angeles	[Construction for Film/TV]		LVP
Los Angeles	[County Government]		LVP
Los Angeles	[County Government]		LVP
Los Angeles	[County Government]		LVP
Los Angeles	[Home Organizer]		LVP
Los Angeles	[Hospital]		LVP
Los Angeles	[Hospital]		LVP
Los Angeles	[Hospital]		LVP



#### FY2018 PAINTCARE SITES IN CALIFORNIA - PAGE 41 OF 52

City/Town	Site Name	Address	Туре
Los Angeles	[Hospital]		LVP
Los Angeles	[Household]		LVP
Los Angeles	[Household]		LVP
Los Angeles	[Household]		LVP
Los Angeles	[Nonprofit School Support]		LVP
Los Angeles	[Paint Store]		LVP
Los Angeles	[Painting Contractor]		RLVP
Los Angeles	[Painting Contractor]		LVP
Los Angeles	[Painting Contractor]		LVP
Los Angeles	[Painting Contractor]		LVP
Los Angeles	[Painting Contractor]		LVP
Los Angeles	[Painting Contractor]		LVP
Los Angeles	[Property Management]		LVP
Los Angeles	[Property Management]		LVP
Los Angeles	[Property Management]		LVP
Los Angeles	[Property Management]		LVP
Los Angeles	[Property Management]		LVP
Los Angeles	[Property Management]		LVP
Los Angeles	[Property Management]		LVP
Los Angeles	[Property Management]		LVP
Los Angeles	[Property Management]		LVP
Los Angeles	[Seminary]		LVP
Los Angeles	[University]		RLVP
Los Angeles	[University]		RLVP
Malibu	[Detention Facility]		LVP
Malibu	[State Government]		LVP
Manhattan Beach	[Entertainment]		LVP
Monrovia	[Household]		LVP
Monrovia	[Painting Contractor]		LVP
Montebello	[Household]		LVP
North Hollywood	[Paint Store]		LVP
North Hollywood	[Property Management]		LVP
Northridge	[Painting Contractor]		LVP
Pasadena	[Construction]		LVP
Pasadena	[Graffiti Abatement]		LVP
Pasadena	[Property Management]		LVP



### FY2018 PAINTCARE SITES IN CALIFORNIA - PAGE 42 OF 52

City/Town	Site Name	Address	Type
Pico Rivera	[Painting Contractor]		LVP
Pomona	[Household]		LVP
Redondo Beach	[Shopping Center]		LVP
Rosemead	[Painting Contractor]		LVP
San Dimas	[Construction]		LVP
Santa Clarita	[Detention Facility]		LVP
Santa Clarita	[School District]		LVP
Santa Fe Springs	[Janitorial]		LVP
Santa Monica	[Property Management]		LVP
Santa Monica	[Property Management]		LVP
Sierra Madre	[Church]		LVP
South Gate	[Construction]		LVP
Studio City	[Post Production Service]		LVP
Sylmar	[Construction]		LVP
Torrance	[Construction]		LVP
Torrance	[Event Production]		LVP
Tujunga	[Painting Contractor]		LVP
Tujunga	[Painting Contractor]		LVP
Valencia	[Painting Contractor]		RLVP
Valencia	[Property Management]		LVP
Van Nuys	[Painting Contractor]		LVP
Van Nuys	[Painting Contractor]		LVP
Venice	[Property Management]		LVP
West Covina	[Painting Contractor]		LVP
West Hollywood	[Property Management]		LVP
West Hollywood	[Property Management]		LVP
Whittier	[Household]		LVP
Whittier	[Household]		LVP
Whittier	[Painting Contractor]		RLVP
Whittier	[Painting Contractor]		LVP
MADERA COUNTY (3)			
Chowchilla	[Construction]		LVP
Coarse Gold	[Painting Contractor]		LVP
Madera	[Painting Contractor]		LVP



### FY2018 PAINTCARE SITES IN CALIFORNIA - PAGE 43 OF 52

City/Town	Site Name	Address	Туре
MARIN COUNTY (5)			
San Rafael	[Painting Contractor]		RLVP
San Rafael	[Painting Contractor]		RLVP
San Rafael	[Property Management]		LVP
San Rafael	[School District]		LVP
Tiburon	[Apartment Building Managemer	nt]	LVP
MENDOCINO COUNTY (1	)		
Fort Bragg	[Painting Contractor]		LVP
MERCED COUNTY (4)			
Merced	[Painting Contractor]		LVP
Merced	[Property Management]		LVP
Merced	[University]		LVP
Merced	[University]		LVP
MONTEREY COUNTY (8)			
Marina	[Property Management]		LVP
Marina	[Property Management]		LVP
Marina	[Property Management]		LVP
Monterey	[Property Management]		LVP
Pacific Grove	[Property Management]		LVP
Pebble Beach	[School]		LVP
Salinas	[Painting Contractor]		LVP
Salinas	[Painting Contractor]		LVP
NAPA COUNTY (6)			
American Canyon	[Construction]		LVP
American Canyon	[Painting Contractor]		RLVP
Napa	[Apartment Building Managemer	nt]	LVP
Napa	[Painting Contractor]		LVP
Napa	[School District]		LVP
St Helena	[School District]		LVP
<b>NEVADA COUNTY (4)</b>			
Auburn	[Household]		LVP
Grass Valley	[Painting Contractor]		LVP
Grass Valley	[Painting Contractor]		LVP
Truckee	[Painting Contractor]		RLVP



### FY2018 PAINTCARE SITES IN CALIFORNIA - PAGE 44 OF 52

City/Town	Site Name	Address	Туре
ORANGE COUNTY (47)	)		
Aliso Viejo	[School]		LVP
Anaheim	[Construction]		LVP
Anaheim	[Construction]		LVP
Anaheim	[Hotel]		LVP
Anaheim	[Painting Contractor]		RLVP
Anaheim	[Painting Contractor]		RLVP
Anaheim	[Property Management]		LVP
Anaheim	[Realtor]		LVP
Anaheim	[Shed Manufacturer]		LVP
Buena Park	[Amusement Park]		RLVP
Buena Park	[Painting Contractor]		LVP
Costa Mesa	[Apartment Building Manage	ment]	LVP
Costa Mesa	[Hospital]		LVP
Foothill Ranch	[Construction]		LVP
Fullerton	[Apartment Building Manage	ment]	LVP
Fullerton	[City Government]		LVP
Fullerton	[Painting Contractor]		LVP
Fullerton	[Painting Contractor]		LVP
Garden Grove	[Church]		LVP
Garden Grove	[Painting Contractor]		LVP
Irvine	[Business Plaza]		LVP
Irvine	[Construction]		LVP
Irvine	[Construction]		LVP
Irvine	[Construction]		LVP
Irvine	[Painting Contractor]		LVP
Irvine	[Property Management]		LVP
Irvine	[Property Management]		LVP
Irvine	[University]		RLVP
Laguna Hills	[Painting Contractor]		LVP
Laguna Hills	[Retirement Community]		RLVP
Newport Beach	[Hotel]		LVP
Orange	[Construction]		LVP
Orange	[Construction]		LVP
Orange	[Hospital]		LVP
Orange	[Household]		LVP



### FY2018 PAINTCARE SITES IN CALIFORNIA - PAGE 45 OF 52

City/Town	Site Name	Address	Туре
Orange	[Painting Contractor]		RLVP
Orange	[Painting Contractor]		LVP
Santa Ana	[Apartment Building Managemer	nt]	LVP
Santa Ana	[Fencing]		LVP
Santa Ana	[Painting Contractor]		LVP
Santa Ana	[Painting Contractor]		LVP
Santa Ana	[Painting Contractor]		LVP
Santa Ana	[Property Management]		LVP
Santa Ana	[Property Management]		LVP
Santa Ana	[Rehabilitation]		LVP
Stanton	[Painting Contractor]		LVP
Yorba Linda	[Painting Contractor]		LVP
PLACER COUNTY (7)			
Colfax	[Household]		LVP
Lincoln	[Painting Contractor]		LVP
Loomis	[Construction]		LVP
Newcastle	[Painting Contractor]		LVP
Rocklin	[Painting Contractor]		RLVP
Roseville	[County Fair]		LVP
Roseville	[Shopping Center]		LVP
RIVERSIDE COUNTY (24)			
Corona	[Apartment Building Managemer	nt]	LVP
Corona	[Painting Contractor]		LVP
Corona	[Painting Contractor]		LVP
Corona	[Painting Contractor]		LVP
Corona	[Painting Contractor]		LVP
Corona	[Property Management]		LVP
Desert Hot Springs	[Household]		LVP
Hemet	[School District]		LVP
Indian Wells	[Hotel]		LVP
Indian Wells	[Painting Contractor]		LVP
Indio	[Timeshare]		LVP
Lake Elsinore	[Painting Contractor]		LVP
Menifee	[Painting Contractor]		LVP
Moreno Valley	[Construction]		LVP



### FY2018 PAINTCARE SITES IN CALIFORNIA - PAGE 46 OF 52

City/Town	Site Name	Address	Type
Murrieta	[Painting Contractor]		LVP
Palm Desert	[Homeowners Association]		LVP
Palm Desert	[Hotel]		LVP
Palm Desert	[Painting Contractor]		LVP
Perris	[Church]		LVP
Perris	[Tire Store]		LVP
Riverside	[Painting Contractor]		LVP
Riverside	[Painting Contractor]		LVP
Riverside	[Property Management]		LVP
Wildomar	[Painting Contractor]		LVP
SACRAMENTO COUNT	Y (11)		
Elk Grove	[Painting Contractor]		LVP
Orangevale	[Household]		LVP
Rancho Cordova	[Painting Contractor]		LVP
Rancho Cordova	[School District]		RLVP
Sacramento	[Painting Contractor]		LVP
Sacramento	[Painting Contractor]		LVP
Sacramento	[Painting Contractor]		LVP
Sacramento	[Painting Contractor]		LVP
Sacramento	[Painting Contractor]		LVP
Sacramento	[Property Management]		RLVP
Sacramento	[School District]		LVP
SAN BERNARDINO CO	UNTY (25)		
Angelus Oaks	[Camp]		LVP
Apple Valley	[Property Management]		LVP
Big Bear Lake	[Resort]		LVP
Chino	[Apartment Building Manageme	nt]	LVP
Chino	[Painting Contractor]		LVP
Chino	[Painting Contractor]		LVP
Fontana	[Construction]		LVP
Fontana	[Painting Contractor]		LVP
Fontana	[Painting Contractor]		LVP
Highland	[Tribe]		LVP
Loma Linda	[Construction]		LVP
Montclair	[Painting Contractor]		LVP



### FY2018 PAINTCARE SITES IN CALIFORNIA - PAGE 47 OF 52

	City/Town	Site Name	Address	Type
	Norco	[Painting Contractor]		RLVP
	Ontario	[Painting Contractor]		RLVP
	Rancho Cucamonga	[Apartment Building Management]		LVP
	Rancho Cucamonga	[Construction]		LVP
	Rancho Cucamonga	[Painting Contractor]		RLVP
	Rancho Cucamonga	[Painting Contractor]		RLVP
	Rancho Cucamonga	[Property Management]		LVP
	Rancho Cucamonga	[Property Manger/Owner]		LVP
	Rancho Cucamonga	[Solid Waste & Recycling Facility]		LVP
	Redlands	[Painting Contractor]		LVP
	Rialto	[Painting Contractor]		LVP
	San Bernardino	[Department Store]		LVP
	San Bernardino	[Painting Contractor]		LVP
9	SAN DIEGO COUNTY (42)			
	Alpine	[School District]		LVP
	Carlsbad	[Communications]		LVP
	Carlsbad	[Hospitality]		LVP
	Carlsbad	[Property Management]		LVP
	Descanso	[Property Management]		LVP
	El Cajon	[Church]		LVP
	El Cajon	[Household]		LVP
	El Cajon	[Painting Contractor]		LVP
	El Cajon	[Property Management]		LVP
	Encinitas	[Household]		LVP
	Escondido	[Painting Contractor]		LVP
	Fallbrook	[School]		LVP
	La Jolla	[Medical Institute]		LVP
	La Jolla	[University]		RLVP
	La Mesa	[Property Manger/Owner]		LVP
	Lakeside	[Construction]		LVP
	Oceanside	[Apartment Building Management]		LVP
	Oceanside	[Construction]		LVP
	Oceanside	[Painting Contractor]		RLVP
	Oceanside	[Painting Contractor]		LVP
	Oceanside	[Painting Contractor]		RLVP
	San Diego	[Apartment Building Management]		LVP



Site Name

### **PAINTCARE SITES**

### FY2018 PAINTCARE SITES IN CALIFORNIA - PAGE 48 OF 52

Address

Type

San Diego	[City Government]	LVP
San Diego	[Construction]	LVP
San Diego	[Hotel]	LVP
San Diego	[Household]	LVP
San Diego	[Landscape Contractor]	LVP
San Diego	[Military Housing]	RLVP
San Diego	[Military Housing]	RLVP
San Diego	[Painting Contractor]	RLVP
San Diego	[Property Management]	LVP
San Diego	[Property Management]	LVP
San Diego	[Property Management]	LVP
San Diego	[Property Management]	LVP
San Diego	[Property Management]	LVP
San Diego	[Property Management]	LVP
San Diego	[Property Management]	LVP
San Diego	[Property Management]	LVP
San Diego	[Recreational Facility]	LVP
San Diego	[School District]	RLVP
Vista	[Painting Contractor]	RLVP
Vista	[Painting Contractor]	LVP
SAN FRANCISCO COUNTY	(16)	
Emeryville	[Painting Contractor]	LVP
San Francisco	[Apartment Building Management]	LVP
San Francisco	[City Government]	RLVP
San Francisco	[Construction]	LVP
San Francisco	[Household]	LVP
San Francisco	[Painting Contractor]	RLVP
San Francisco	[Painting Contractor]	LVP
San Francisco	[Painting Contractor]	LVP
San Francisco	[Painting Contractor]	LVP
San Francisco	[Property Management]	LVP
San Francisco	[Property Management]	LVP
San Francisco	[School]	LVP



### FY2018 PAINTCARE SITES IN CALIFORNIA - PAGE 49 OF 52

	City/Town	Site Name	Address	Type
	San Francisco	[University]		LVP
S	AN JOAQUIN COUNTY (2)			
	Stockton	[Construction]		LVP
	Stockton	[Painting Contractor]		LVP
S	AN LUIS OBISPO COUNTY	(6)		
	Grover Beach	[Painting Contractor]		LVP
	Los Osos	[Painting Contractor]		LVP
	Morro Bay	[Painting Contractor]		LVP
	San Luis Obispo	[Construction]		RLVP
	San Luis Obispo	[Painting Contractor]		RLVP
	San Luis Obispo	[Property Management]		LVP
S	AN MATEO COUNTY (17)			
	Atherton	[School]		LVP
	Belmont	[Household]		LVP
	Brisbane	[Construction]		LVP
	Burlingame	[Building Maintenance]		LVP
	Colma	[Apartment Building Management]		LVP
	Daly City	[Property Management]		LVP
	Daly City	[School District]		LVP
	Redwood City	[Church]		LVP
	Redwood City	[Furniture Store]		LVP
	Redwood City	[Painting Contractor]		RLVP
	Redwood City	[Property Management]		LVP
	S San Francisco	[Paint Store]		LVP
	San Mateo	[Apartment Building Management]		LVP
	San Mateo	[Painting Contractor]		LVP
	San Mateo	[Property Management]		LVP
	South San Francisco	[Construction]		LVP
	South San Francisco	[Painting Contractor]		RLVP
S	ANTA BARBARA COUNTY (	(8)		
	Goleta	[Painting Contractor]		LVP
	Lompoc	[Painting Contractor]		LVP
	Los Olivos	[School]		LVP
	Santa Barbara	[Property Management]		LVP
	Santa Barbara	[School]		LVP



### FY2018 PAINTCARE SITES IN CALIFORNIA - PAGE 50 OF 52

City/Town	Site Name	Address	Туре
Santa Barbara	[School]		LVP
Santa Barbara	[University]		RLVP
Santa Maria	[Painting Contractor]		LVP
SANTA CLARA COUNT	Y (46)		
Campbell	[Homeowners Association]		LVP
Campbell	[Painting Contractor]		LVP
Campbell	[Painting Contractor]		RLVP
Fremont	[Painting Contractor]		RLVP
Los Gatos	[Apartment Building Manageme	ent]	LVP
Milpitas	[Painting Contractor]		LVP
Monte Sereno	[Household]		LVP
Morgan Hill	[Fabricator]		RLVP
Morgan Hill	[Painting Contractor]		LVP
Mountain View	[Painting Contractor]		LVP
Mountain View	[Painting Contractor]		RLVP
Mountain View	[Technology]		LVP
Palo Alto			RLVP
Palo Alto	[Property Management]		LVP
Palo Alto	[School]		LVP
Sacramento	[Painting Contractor]		LVP
San Jose	[Apartment Building Manageme	ent]	LVP
San Jose	[Construction]		LVP
San Jose	[Construction]		LVP
San Jose	[construction]		LVP
San Jose	[Construction]		LVP
San Jose	[Graffiti Abatement]		LVP
San Jose	[Painting Contractor]		RLVP
San Jose	[Painting Contractor]		RLVP
San Jose	[Painting Contractor]		LVP
San Jose	[Painting Contractor]		LVP
San Jose	[Painting Contractor]		LVP
San Jose	[Painting Contractor]		LVP
San Jose	[Painting Contractor]		LVP
San Jose	[Property Management]		LVP
San Jose	[Property Management]		LVP
San Jose	[Solid Waste & Recycling Facilit	y]	LVP



### FY2018 PAINTCARE SITES IN CALIFORNIA - PAGE 51 OF 52

City/Town	Site Name	Address	Туре
Santa Clara	[Apartment Building Management]		LVP
Santa Clara	[Data Storage]		LVP
Santa Clara	[Painting Contractor]		RLVP
Santa Clara	[Painting Contractor]		RLVP
Santa Clara	[Painting Contractor]		LVP
Santa Clara	[Painting Contractor]		LVP
Santa Clara	[Painting Contractor]		LVP
Santa Clara	[Shopping Center]		LVP
Santa Clara	[Technology]		LVP
Sunnyvale	[Apartment Building Management]		LVP
Sunnyvale	[Painting Contractor]		LVP
Sunnyvale	[Property Management]		LVP
Sunnyvale	[School]		LVP
Sunnyvale	[Software]		LVP
SANTA CRUZ COUNTY (2)			
Aptos	[Household]		LVP
Santa Cruz	[Painting Contractor]		LVP
SHASTA COUNTY (1)			
Redding	[Construction]		LVP
SOLANO COUNTY (5)			
Fairfield	[Hauling]		LVP
Fairfield	[Paint Store]		LVP
Vacaville	[Apartment Building Management]		LVP
Vacaville	[Painting Contractor]		LVP
Vallejo	[Hospital]		LVP
SONOMA COUNTY (14)			
Forestville	[Painting Contractor]		LVP
Healdsburg	[School]		LVP
Rohnert Park	[Painting Contractor]		RLVP
Rohnert Park	[Shed Manufacturer]		LVP
Santa Rosa	[Apartment Building Management]		LVP
Santa Rosa	[Church]		LVP
Santa Rosa	[Painting Contractor]		LVP
Santa Rosa	[Painting Contractor]		LVP



### FY2018 PAINTCARE SITES IN CALIFORNIA - PAGE 52 OF 52

City/Town	Site Name	Address	Type
Santa Rosa	[Painting Contractor]		LVP
Santa Rosa	[Property Management]		LVP
Santa Rosa	[Property Management]		LVP
Sonoma	[Construction]		LVP
Sonoma	[Raceway]		LVP
Windsor	[Property Management]		LVP
STANISLAUS COUNTY (8	3)		
Hughson	[Painting Contractor]		LVP
Modesto	[Painting Contractor]		RLVP
Modesto	[Painting Contractor]		RLVP
Modesto	[Painting Contractor]		LVP
Modesto	[Painting Contractor]		LVP
Oakdale	[Painting Contractor]		LVP
Salida	[Painting Contractor]		LVP
Turlock	[Construction]		LVP
TEHAMA COUNTY (1)			
Gerber	[Nonprofit Youth Support]		LVP
TULARE COUNTY (1)			
Exeter	[Painting Contractor]		LVP
TUOLUMNE COUNTY (1	.)		
Sonora	[Painting Contractor]		LVP
VENTURA COUNTY (8)			
Camarillo	[Household]		LVP
Camarillo	[Property Management]		LVP
Camarillo	[Property Management]		LVP
Moorpark	[Painting Contractor]		LVP
Oxnard	[Painting Contractor]		LVP
Simi Valley	[School District]		LVP
Ventura	[Painting Contractor]		LVP
Ventura	[Painting Contractor]		LVP
YOLO COUNTY (1)			
West Sacramento	[Painting Contractor]		LVP

Appendix Section B

Financial Statements
Including Report Required by
Public Resources Code Section 48700,
and Independent Auditors' Report

June 30, 2018

### Financial Statements June 30, 2018

### Contents

Independent Auditors' Report	1-2
Financial Statements	
Statement of Financial Position Statement of Activities Statement of Cash Flows Notes to Financial Statements	3 4 5 6-9
Supplementary Reports	
Independent Auditors' Report on Internal Control Over Financial Reporting and on Compliance and Other Matters Based on an Audit of Financial Statements  Performed in Accordance with Government Auditing Standards	10-11
Examination Report Over Compliance with the Financial Aspects of the Public Resources Code Section 48700, and Title 14, Division 7,	10
Chapter 11, Article 2 of the California Code of Regulations	
Schedule of Findings	13





8300 Boone Boulevard Suite 600 Vienna, Virginia 22182

703.893.0300 voice 703.893.4070 facsimile www.rogerspllc.com

#### INDEPENDENT AUDITORS' REPORT

To the Board of Directors PaintCare Inc.

We have audited the accompanying financial statements of PaintCare Inc. ("PaintCare") California Architectural Paint Recovery Program ("the Program"), which comprise the statement of financial position as of June 30, 2018, the related statements of activities and cash flows for the year then ended, and the related notes to the financial statements.

#### Management's Responsibility for the Financial Statements

Management is responsible for the preparation and fair presentation of these financial statements in accordance with accounting principles generally accepted in the United States of America; this includes the design, implementation, and maintenance of internal control relevant to the preparation and fair presentation of financial statements that are free from material misstatement, whether due to fraud or error.

#### Auditor's Responsibility

Our responsibility is to express an opinion on these financial statements based on our audit. We conducted our audit in accordance with auditing standards generally accepted in the United States of America and the standards applicable to financial audits contained in *Government Auditing Standards*, issued by the Comptroller General of the United States. Those standards require that we plan and perform an audit to obtain reasonable assurance about whether the financial statements are free of material misstatement.

An audit involves performing procedures to obtain audit evidence about the amounts and disclosures in the financial statements. The procedures selected depend on the auditor's judgment, including the assessment of the risks of material misstatement of the financial statements, whether due to fraud or error. In making those risk assessments, the auditor considers internal control relevant to the entity's preparation and fair presentation of the financial statements in order to design audit procedures that are appropriate in the circumstances, but not for the purpose of expressing an opinion on the effectiveness of the entity's internal control. Accordingly, we express no such opinion. An audit also includes evaluating the appropriateness of accounting policies used and the reasonableness of significant accounting estimates made by management, as well as evaluating the overall presentation of the financial statements.



#### Auditor's Responsibility (continued)

We believe that the audit evidence we have obtained is sufficient and appropriate to provide a basis for our audit opinion.

#### **Opinion**

In our opinion, the financial statements referred to above present fairly, in all material respects, the financial position of the Program as of June 30, 2018, and the changes in its net assets and its cash flows for the year then ended in accordance with accounting principles generally accepted in the United States of America.

#### Other Reporting Required by Government Auditing Standards

2 overs + Company PLIC

In accordance with Government Auditing Standards, we have also used our report dated September 20, 2018, on our consideration of PaintCare's internal control over the Program's financial reporting and on our tests of its compliance with certain provisions of laws, regulations, contracts, and grant agreements and other matters. The purpose of that report is to describe the scope of our testing of internal control over financial reporting and compliance and the results of that testing, and not to provide an opinion on internal control over financial reporting or on compliance. That report is an integral part of an audit performed in accordance with Government Auditing Standards in considering PaintCare's internal control over the Program's financial reporting and compliance.

Vienna, Virginia

September 20, 2018

### Statement of Financial Position June 30, 2018

Assets	
Accounts receivable, net	\$ 4,155,260
Due from PaintCare Inc.	46,414,275
Prepaid expenses	825
Total assets	\$ 50,570,360
Liabilities and Net Assets	
Liabilities	
Accounts payable and accrued expenses	\$ 4,717,354
Total liabilities	 4,717,354
Net Assets	
Unrestricted	 45,853,006
Total net assets	 45,853,006
Total liabilities and net assets	\$ 50,570,360

### Statement of Activities For the Year Ended June 30, 2018

Operating Revenue and Support	
Paint recovery fees	\$ 35,369,235
Total operating revenue and support	 35,369,235
Expenses	
Program and delivery:	
Transportation and processing	23,089,573
Communication	3,449,964
Legal fees	1,231,975
State agency administrative fees	167,633
Collection support	3,088,155
Other program expenses	 952,469
Total program and delivery	 31,979,769
General and administrative	 2,679,071
Total expenses	 34,658,840
Change in Net Assets from Operations	710,395
Non-Operating Activities	
Investment allocation	 1,380,251
Change in Net Assets	2,090,646
Net Assets, beginning of year	 43,762,360
Net Assets, end of year	\$ 45,853,006

### Statement of Cash Flows For the Year Ended June 30, 2018

Cash Flows from Operating Activities	
Change in net assets	\$ 2,090,646
Adjustments to reconcile change in net assets to	
net cash used in operating activities:	
Change in allowance for doubtful accounts receivable	18,787
Change in operating assets and liabilities:	
(Increase) decrease in:	
Accounts receivable	(208,660)
Due from PaintCare Inc.	(2,560,646)
Prepaid expenses	54,055
Increase in:	
Accounts payable and accrued expenses	605,818
Net cash used in operating activities	 
Net Change in Cash	-
Cash, beginning of year	 
Cash, end of year	\$ 

Notes to Financial Statements June 30, 2018

#### 1. Nature of Operations

The California Architectural Paint Recovery Program ("the Program") is authorized by Public Resources Code Section 48700 to implement measures to require paint manufactures to develop and implement a program to collect, transport, and process postconsumer paint to reduce the costs and environmental impacts of the disposal of postconsumer paint in California. The Program is administered by PaintCare Inc. ("PaintCare").

PaintCare Inc., a not-for-profit 501(c)(3) organization, was created in October 2009 by the American Coatings Association (ACA), who, working with state and local government stakeholders, passed the first ever paint product stewardship law in the United States in the state of Oregon in 2009 with implementation of the Oregon Program beginning July 1, 2010. The legislation pilots an industry-led, end-of-life management program for post-consumer paint, which PaintCare operates. The PaintCare Board is made up of architectural paint manufacturers and participation in PaintCare is not limited to ACA members, but open to all architectural paint manufacturers. There are no dues or registration fees associated with PaintCare.

#### 2. Summary of Significant Accounting Policies

#### Basis of Accounting and Presentation

The Program's financial statements are prepared on the accrual basis of accounting. Unrestricted net assets represent funds that are not subject to donor-imposed stipulations and are available for support of the Program's operations. There were no temporarily or permanently restricted net assets as of June 30, 2018.

#### Accounts Receivable

Accounts receivable are recorded at net realizable value and represent amounts due for post-consumer paint recovery fees. The Program provides an allowance for bad debts using the allowance method, which is based on management's judgment considering historical information. Accounts are individually analyzed for collectability, and will be reserved based on individual evaluation and specific circumstances. When all collection efforts have been exhausted, the accounts are written-off against the related allowance. At June 30, 2018, an allowance of \$37,369 was recognized.

Notes to Financial Statements June 30, 2018

#### 2. Summary of Significant Accounting Policies (continued)

#### **Investment Allocation**

PaintCare invests a portion of its accumulated surplus in a portfolio with Bank of America/Merrill Lynch. The sole objective of the portfolio is to earn a return equal to the rate of inflation and thus preserve the purchasing power of its capital. Interest, dividends, changes in market value, and other investment activities are allocated to each state program based on the relative net asset balances of each state program. Oversight of the investments is provided by the PaintCare Budget and Finance Committee and by the PaintCare Board of Directors.

#### **Communications Costs**

On behalf of the Program, PaintCare holds communication-related contracts for advertising, marketing, and consumer awareness. Communications costs are charged to operations when incurred. Communications expenses were \$3,449,964 for the year ended June 30, 2018, and are included in the accompanying statement of activities.

#### Revenue Recognition

The Program recognizes revenue from post-consumer paint recovery fees at the time the architectural paint product is sold by a manufacturer participant of the paint product stewardship program. Manufacturer participants in the Program pay the PaintCare recovery fee to PaintCare based on the amount of program products they sell on a monthly basis.

Program participants report their monthly unit sales of paint through a secure, HTTPS online system using their unique user ID and password. The participant must pay a paint recovery fee per unit sold, based on container size, according to the established fee schedule. As the PaintCare recovery fee is added to the wholesale price of paint and passed through uniformly to the retail purchase price of paint—so that the manufacturer, distributor, and/or retailer is made whole—in some cases, distributors or retailers have elected to undertake the obligation of the manufacturer for these fees. Thus, PaintCare has allowed remitter agreements in the Program, whereby a distributor or retailer reports and remits directly to PaintCare on behalf of a participant manufacturer's brand or brands. Reports and payment are due by the end of the month following the reporting period.

## PaintCare Inc. California Architectural Paint Recovery Program

Notes to Financial Statements June 30, 2018

#### 2. Summary of Significant Accounting Policies (continued)

#### Functional Allocation of Expenses

The costs of providing the various program and supporting activities have been summarized on a functional basis in the accompanying financial statements. Accordingly, certain costs have been allocated among the programs and supporting services benefited.

#### Use of Estimates

The preparation of financial statements in conformity with accounting principles generally accepted in the United States of America requires management to make estimates and assumptions that affect the amounts reported in the financial statements and accompanying notes. Actual results could differ from those estimates.

#### Subsequent Events

In preparing these financial statements, the Program has evaluated events and transactions for potential recognition or disclosure through September 20, 2018, the date the financial statements were available to be issued.

#### 3. Related Party

ACA, a related party, is a separate, 501(c)(6) nonprofit organization working to advance the needs of the paint and coatings industry and the professionals who work in it. ACA serves its members as an advocate on legislative, regulatory, and judicial issues at the federal, state, and local levels. ACA also provides members with such services as research and technical information, statistical management information, legal guidance, and community service project support and acts as a forum for the exchange of information and ideas among the industry and its business partners. ACA incorporated PaintCare for the sole purpose of implementing programs for post-consumer architectural paint including the recovery program pursuant to Public Resources Code Section 48700. ACA maintains a controlling interest in PaintCare through the ability to appoint its Board of Directors.

## PaintCare Inc. California Architectural Paint Recovery Program

Notes to Financial Statements June 30, 2018

#### 3. Related Party (continued)

In February 2011, ACA and PaintCare entered into an affiliation agreement whereby ACA charges PaintCare an administrative fee, annually, to cover the following expense categories: allocation of time incurred by PaintCare officers, allocation of other direct labor, and allocation of occupancy and infrastructure costs. The term of the agreement is for one year and automatically renews for one-year terms unless canceled by either party.

For the year ended June 30, 2018, total administrative fees charged by ACA to PaintCare were \$2,146,079, and of this amount, \$1,364,906 related to the Program. At June 30, 2018, PaintCare owed the Program \$46,414,275 related to paint recovery fees that are being held on behalf of the Program and are included in the accompanying statement of financial position.

#### 4. Income Taxes

The Program itself is not subject to income taxes. The steward of the Program, PaintCare, is recognized as a tax-exempt organization under Internal Revenue Code Section 501(c)(3), and is exempt from income taxes except for taxes on unrelated business activities.

#### SUPPLEMENTARY REPORTS





8300 Boone Boulevard Suite 600 Vienna, Virginia 22182

703.893.0300 voice 703.893.4070 facsimile www.rogerspllc.com

#### INDEPENDENT AUDITORS' REPORT ON INTERNAL CONTROL OVER FINANCIAL REPORTING AND ON COMPLIANCE AND OTHER MATTERS BASED ON AN AUDIT OF FINANCIAL STATEMENTS PERFORMED IN ACCORDANCE WITH GOVERNMENT AUDITING STANDARDS

To the Board of Directors PaintCare Inc.

We have audited, in accordance with the auditing standards generally accepted in the United States of America and the standards applicable to financial audits contained in *Government Auditing Standards* issued by the Comptroller General of the United States, the financial statements of PaintCare Inc. ("PaintCare") California Architectural Paint Recovery Program ("the Program"), which comprise the statement of financial position as of June 30, 2018, the related statements of activities and cash flows for the year then ended, and the related notes to the financial statements, and have issued our report thereon dated September 20, 2018.

#### Internal Control over Financial Reporting

In planning and performing our audit of the financial statements, we considered PaintCare's internal control over financial reporting ("internal control") over the Program to determine the audit procedures that are appropriate in the circumstances for the purpose of expressing our opinion on the financial statements, but not for the purpose of expressing an opinion on the effectiveness of PaintCare's internal control over the Program. Accordingly, we do not express an opinion on the effectiveness of PaintCare's internal control over the Program.

A deficiency in internal control exists when the design or operation of a control does not allow management or employees, in the normal course of performing their assigned functions, to prevent, or detect and correct, misstatements on a timely basis. A material weakness is a deficiency, or a combination of deficiencies, in internal control, such that there is a reasonable possibility that a material misstatement of the entity's financial statements will not be prevented, or detected and corrected on a timely basis. A significant deficiency is a deficiency, or a combination of deficiencies, in internal control that is less severe than a material weakness, yet important enough to merit attention by those charged with governance.



#### Internal Control over Financial Reporting (continued)

12 overs + Commy PLIC

Our consideration of internal control was for the limited purpose described in the first paragraph of this section and was not designed to identify all deficiencies in internal control that might be material weaknesses or significant deficiencies. Given these limitations, during our audit we did not identify any deficiencies in internal control that we consider to be material weaknesses. However, material weaknesses may exist that have not been identified.

#### Compliance and Other Matters

As part of obtaining reasonable assurance about whether the Program's financial statements are free from material misstatement, we performed tests of its compliance with certain provisions of laws, regulations, contracts, and grant agreements, noncompliance with which could have a direct and material effect on the determination of financial statement amounts. However, providing an opinion on compliance with those provisions was not an objective of our audit, and accordingly, we do not express such an opinion. The results of our tests disclosed no instances of noncompliance or other matters that are required to be reported under *Government Auditing Standards*.

#### Purpose of this Report

The purpose of this report is solely to describe the scope of our testing of internal control and compliance and the results of that testing, and not to provide an opinion on the effectiveness of the entity's internal control or on compliance. This report is an integral part of an audit performed in accordance with *Government Auditing Standards* in considering the entity's internal control and compliance. Accordingly, this communication is not suitable for any other purpose.

Vienna, Virginia September 20, 2018



8300 Boone Boulevard Suite 600 Vienna, Virginia 22182

703.893.0300 voice 703.893.4070 facsimile www.rogerspllc.com

# EXAMINATION REPORT OVER COMPLIANCE WITH THE FINANCIAL ASPECTS OF THE PUBLIC RESOURCES CODE SECTION 48700, AND TITLE 14, DIVISION 7, CHAPTER 11, ARTICLE 2 OF THE CALIFORNIA CODE OF REGULATIONS

To the Board of Directors PaintCare Inc.

We have examined PaintCare Inc.'s ("PaintCare") California Architectural Paint Recovery Program's ("the Program") compliance with the financial aspects of the Public Resources Code Section 48700, and Title 14, Division 7, Chapter 11, Article 2 of the California Code of Regulations during the year ended June 30, 2018. Management is responsible for PaintCare's compliance with those requirements. Our responsibility is to express an opinion on PaintCare's compliance based on our examination.

Our examination was conducted in accordance with attestation standards established by the American Institute of Certified Public Accountants and, accordingly, included examining, on a test basis, evidence about PaintCare's compliance with those requirements and performing such other procedures as we considered necessary in the circumstances. We believe that our examination provides a reasonable basis for our opinion. Our examination does not provide a legal determination on PaintCare's compliance with specified requirements.

In our opinion, PaintCare complied, in all material respects, with the financial aspects of the Public Resources Code Section 48700, and Title 14, Division 7, Chapter 11, Article 2 of the California Code of Regulations during the year ended June 30, 2018.

This report is intended solely for the information and use of the Board of Directors, management, and the California Department of Resources Recycling and Recovery, and is not intended to be and should not be used by anyone other than these specified parties.

Vienna, Virginia September 20, 2018

2 overs + Commy PLIC

## PaintCare Inc. California Architectural Paint Recovery Program

Schedule of Findings For the Year Ended June 30, 2018

#### Section I – Summary of Independent Auditors' Results

#### Financial Statements

Type of auditor's report issued:	Unmodified		
Internal control over financial reporting:			
• Material weakness(es) identified?	Yes	X	No
• Significant deficiency(ies) identified that are not considered to be material weaknesses?	Yes	X	None reported
Noncompliance material to financial statements noted?	Yes	X	No

#### **Section II – Financial Statement Findings**

There were no financial statement findings reported during the 2018 audit.

#### PaintCare Note on FY2018 Statement of Activities

99% of the expenses listed un	der Legal Fees on page	4 of the audit are re	lated to the defense of a
lawsuit aga	inst the California prog	gram by GreenCycle I	Paint.

Appendix Section C



### California Paint Stewardship Program

Each year about 780 million gallons of architectural paint is sold in the United States. Did you know that about 10 percent goes unused and is available for recycling?

California's Paint Stewardship Law requires the paint manufacturing industry to develop a financially sustainable and environmentally responsible program to manage postconsumer architectural paint.

The program includes education about buying the right amount of paint, tips for using up remaining paint and setting up convenient recycling locations throughout the state.

Paint manufacturers established PaintCare, a nonprofit organization, to run paint stewardship programs in states with applicable laws.

#### PaintCare Products

These products have fees when you buy them and are accepted for free at drop-off sites:

- Interior and exterior architectural paints: latex, acrylic, water-based, alkyd, oil-based, enamel (including textured coatings)
- Deck coatings, floor paints (including elastomeric)
- · Primers, sealers, undercoaters
- Stains
- Shellacs, lacquers, varnishes, urethanes (single component)
- Waterproofing concrete/masonry/wood sealers and repellents (not tar or bitumen-based)
- Metal coatings, rust preventatives
- · Field and lawn paints

Leaking, unlabeled and empty containers are not accepted at drop-off sites.

#### 

- · Paint thinners, mineral spirits, solvents
- · Aerosol paints (spray cans)
- · Auto and marine paints
- · Art and craft paints
- · Caulk, epoxies, glues, adhesives
- · Paint additives, colorants, tints, resins
- Wood preservatives (containing pesticides)
- · Roof patch and repair
- · Asphalt, tar and bitumen-based products
- 2-component coatings
- Deck cleaners
- Traffic and road marking paints
- · Industrial Maintenance (IM) coatings
- Original Equipment Manufacturer (OEM) (shop application) paints and finishes

For information about recycling and proper disposal of non-PaintCare products, please contact your garbage hauler, local environmental health agency, household hazardous waste program or public works department.







CALIFORNIA

#### Places to Take Old Paint

Paint recycling is more convenient with PaintCare. We set up paint drop-off sites throughout California. To find your nearest drop-off site, use PaintCare's search tool at www.paintcare.org or call our hotline at (855) 724-6809.

#### How to Recycle

PaintCare sites accept all brands of old house paint, stain and varnish — even if they are 20 years old!

Containers must be five gallons or smaller, and a few types of paint are not accepted. See back panel for a list of what you can recycle.

All PaintCare drop-off sites accept up to five gallons of paint per visit. Some sites accept more. Please call the site in advance to make sure they can accept the amount of paint you would like to recycle.

Make sure all containers of paint have lids and original labels, and load them securely in your vehicle. Take them to a drop-off site during their regular business hours. We'll take it from there.

#### What Happens to the Paint?

PaintCare will make sure that your leftover paint is remixed into recycled paint, used as a fuel, made into other products or properly disposed.

#### Who Can Use the Program?

**People** bringing paint from their homes can bring as much latex or oil-based paint as the site is willing to accept.

Businesses (painting contractors and others) can use this program with one restriction: If your business produces more than 220 pounds (about 20-30 gallons) of hazardous waste per month, you may use the drop-off sites for your latex paint only but not for your oil-based paint. Contact PaintCare to learn more about this restriction.

#### Large Volume Pick-Up

If you have at least 200 gallons of paint to recycle at your business or home, ask about our free pick-up service. Please call for more details or to request an appointment.



#### PaintCare Fee

PaintCare is funded by a fee paid by paint manufacturers for each can of paint they sell in the state. Manufacturers pass the fee to retailers, who then apply it to the price of paint. Stores can choose whether or not to show the fee on their receipts. Fees are based on the size of the container as follows:

\$0.00 Half pint or smaller

\$0.35 Larger than half pint and smaller than 1 gallon

\$0.75 1 Gallon

\$1.60 Larger than 1 gallon up to 5 gallons

#### Not a Deposit

The fee is not a deposit — it is part of the purchase price. The fees are used to pay the costs of running the program: recycling, public education, staffing and other expenses.

#### **Contact Us**

To learn more or find a drop-off site, please visit www.paintcare.org or call (855) 724-6809.

#### Mini Card



### Buy right. Use it up. Recycle the rest.

Manufacturers of paint created PaintCare, a nonprofit organization, to set up convenient places for you to recycle leftover paint. We're working to provide environmentally sound and cost-effective recycling programs in your state and others with paint stewardship laws.

#### LEARN MORE

Visit www.paintcare.org or follow us on Facebook for tips on how to buy the right amount of paint, store paint properly, use up leftover paint, and find a drop-off site. We also have a free pick-up service for businesses or households with at least 300 gallons of paint to recycle.



## Paint Recycling Program

#### About the PaintCare Program

#### **PAINTCARE**

Paint manufacturers created PaintCare, a non-profit organization, to set up convenient places for households and businesses to recycle leftover paint. PaintCare sets up paint drop-off sites throughout states that adopt paint stewardship laws.

#### **❷** PAINTCARE PRODUCTS

These products have fees when purchased and will be accepted for free at PaintCare drop-off sites:

- Latex house paints (acrylic, water-based)
- Oil-based house paints (alkyd)
- Stains
- Primers and undercoaters
- Shellacs, lacquers, varnishes, urethanes
- · Deck and floor paints
- Sealers and waterproofing coatings for wood, concrete and masonry

#### **S** NON-PAINTCARE PRODUCTS

- · Paint thinners and solvents
- Aerosol paints (spray cans)
- · Auto and marine paints
- · Paint additives, colorants, tints, resins
- Wood preservatives (containing pesticides)
- · Asphalt, tar and bitumen-based products
- · 2-component coatings
- Coatings used for Original Equipment Manufacturing or shop application
- Any non-coatings (caulk, spackle, cleaners, etc.)

#### FEES

PaintCare fees are applied to the purchase price of architectural paint sold in the state as required by state law. Fees are applied to each container and vary by the size of the container as follows:

Half pint or smaller	\$ 0.00
Larger than half pint and smaller than 1 gallon	\$ 0.35
1 gallon	\$ 0.75
More than 1 gallon up to 5 gallons	\$ 1.60

For more information or to find a place to take your unwanted paint for recycling, please ask for the PaintCare brochure, visit www.paintcare.org or call (855) 724-6809.



Recycle with PaintCare

# Recycle YOUR PAINT

www.paintcare.org

#### Paint Recycling Made Easy

Paint manufacturers formed PaintCare, a nonprofit organization, to make paint recycling more convenient, cost effective, and environmentally sound. Paint doesn't belong in the trash or down the drain. If you can't use it up, recycle it with PaintCare.

We're setting up locations in your state where you can bring old paint for free all year-round.



## What types of paint products can be recycled with PaintCare?



#### PAINTCARE PRODUCTS

#### (YOU CAN RECYCLE THESE)

These products have fees when you buy them and are accepted for free when you drop them off for recycling:

- Water-based paints (latex, acrylic)
- Oil-based paints (alkyd)
- Stains
- PrimersVarnishes
- Shellacs
- Lacquers
- Urethanes
- Deck paintsFloor paints
- Sealers
- Waterproofing coatings

#### 8

#### NON-PAINTCARE PRODUCTS

Leaking, unlabeled, and empty containers are not accepted.

- · Paint thinners and solvents
- Aerosol paints (spray cans)
- Auto and marine paints
- Paint additives, colorants, tints, resins
- Wood preservatives (containing pesticides)
- Asphalt, tar, and
- bitumen-based products
- 2-component coatingsCoatings used for Original
- Equipment Manufacturing or shop application
- Any non-coatings (caulk, spackle, cleaner, etc.)

#### PROGRAM FUNDING

The PaintCare Fee is applied to the purchase price of architectural paint sold in your state as required by law. Fees are based on container size:

Half pint or smaller	\$0.00
Larger than half pint and smaller than 1 gallon	\$0.35
1 gallon	\$0.75
More than 1 gallon up to 5 gallons	\$1.60

LEARN MORE: Please ask for a PaintCare program brochure, visit www.paintcare.org, or call (855) 724-6809.



## Information for Painting Contractors

UPDATED — APRIL 2017

## California's Paint Stewardship Program began October 2012.

The California Paint Stewardship law requires paint manufacturers to set up and operate a paint stewardship program in California. The program is funded by a fee on each container of architectural paint sold in the state. The program sets up drop-off sites at retail stores and other sites throughout the state where households and businesses are able to take most types of leftover paint for recycling, free of charge.

#### **Paint Stewardship**

The American Coatings Association (ACA) worked with various stakeholders interested in the management of postconsumer paint to develop a Paint Stewardship Program in the United States. PaintCare Inc. is a nonprofit organization established by ACA to implement the program on behalf of paint manufacturers in states that adopt paint stewardship laws. PaintCare operates programs in California, Colorado, Connecticut, the District of Columbia, Maine, Minnesota, Oregon, Rhode Island, and Vermont.

The main goals of the program are to decrease paint waste and recycle more postconsumer paint by setting up convenient drop-off sites in each PaintCare state.



#### Fees and Funding

As required by state law, a paint stewardship assessment (PaintCare Fee) must be added by manufacturers to the wholesale price of all architectural paint sold in the state. This fee is paid by manufacturers to PaintCare to fund setting up drop-off sites for leftover, postconsumer paint, and for the transportation, recycling, and proper disposal of that paint. The fees also pay for consumer education and program administrative costs.

The fees are based on container size as follows:

\$ 0.00 — Half pint or smaller

\$ 0.35 — Larger than half pint and smaller than 1 gallon

\$ 0.75 — 1 Gallon

\$ 1.60 — Larger than 1 gallon to 5 gallons

The law also requires that each distributor and retailer include the PaintCare Fee with their sale price of architectural paint sold in the state. Displaying the fee on invoices and receipts is not mandatory for distributors or retailers; however, PaintCare encourages them to show the fee and list it as PaintCare Fee to aid in customer and dealer education and to ensure transparency.

#### **Notice for Painting Contractors**

It is expected that contractors will pass the fees on to their customers in order to recoup the fees they pay on the product.

When estimating jobs, contractors should take these fees into account by checking with your suppliers to make sure the quotes for paint products include the fees. You should also let your customers know that you will be including these fees in your quotes.

#### **New Paint Drop-Off Sites**

PaintCare has established more than 750 paint drop-off sites across California. Most drop-off sites are at paint stores. Other sites include certain solid waste transfer stations, recycling centers, and government-sponsored household hazardous waste programs. Participation as a drop-off site is voluntary.

#### Use of Retail Drop-Off Sites by Businesses

Retail drop-off sites provide a convenient and no cost recycling option for painting contractors and other businesses. Businesses that generate less than 220 pounds of hazardous waste\* per month will be able to use these sites to recycle all program products (both water and oil-based) with some restrictions on quantities per month.

Larger businesses (those that generate more than 220 pounds of hazardous waste per month) may use the drop-off sites for their water-based program products only; they are not able to use the sites for oil-based paint or other solvent-based products.

\*220 pounds is about 20-30 gallons of paint. When counting how much hazardous waste you generate in a month, oil-based paint counts (because by law it is a hazardous waste), but latex and other water-based paint does not count toward the 220 pound monthly total.



#### Pick-Up Service for Large Volumes

Businesses with at least 200 gallons of postconsumer paint to recycle may qualify to have their paint picked up by PaintCare at no additional cost. To learn more about this service or to request an appointment, please visit www.paintcare.org/pickup or call (855) 724-6809.

#### WHAT PRODUCTS ARE COVERED?

The products accepted at PaintCare drop-off sites are the same products that have a fee when they are sold. PaintCare Products include interior and exterior architectural coatings sold in containers of 5 gallons or less. However, they do not include aerosol products (spray cans), industrial maintenance (IM), original equipment manufacturer (OEM), or specialty coatings.

#### **PaintCare Products**

- Interior and exterior architectural paints: latex, acrylic, water-based, alkyd, oil-based, enamel (including textured coatings)
- Deck coatings, floor paints (including elastomeric)
- Primers, sealers, undercoaters
- Stains
- Shellacs, lacquers, varnishes, urethanes (single component)
- Waterproofing concrete/masonry/wood sealers and repellents (not tar or bitumen-based)
- Metal coatings, rust preventatives
- Field and lawn paints

#### Non-PaintCare Products

- Paint thinners, mineral spirits, solvents
- Aerosol paints (spray cans)
- Auto and marine paints
- Art and craft paints
- Caulking compounds, epoxies, glues, adhesives
- Paint additives, colorants, tints, resins
- Wood preservatives (containing pesticides)
- Roof patch and repair
- Asphalt, tar, and bitumen-based products
- 2-component coatings
- Deck cleaners
- Traffic and road marking paints
- Industrial Maintenance (IM) coatings
- Original Equipment Manufacturer (OEM) (shop application) paints and finishes



## Large Volume Pick-Up (LVP) Service

PaintCare offers a free pick-up service to painting contractors, property managers, and others with large amounts of leftover architectural paint.

#### Who is PaintCare?

PaintCare Inc. is a non-profit organization established by the American Coatings Association to operate paint stewardship programs on behalf of paint manufacturers in states that pass paint stewardship laws.

#### **Paint Drop-Off Sites**

In states with a paint stewardship program, PaintCare's primary effort is to set up conveniently located drop-off sites—places where residents and businesses may take their unwanted paint for no charge. Sites set their own limits on the volume of paint they accept from customers per visit (usually from 5 to 20 gallons). To find a drop-off site near you, please use PaintCare's site locator at www.paintcare.org or call (855) 724-6809.

#### Large Volume Pick-Ups

For those who have accumulated a large volume or stockpile of paint, PaintCare also offers a pick-up service. Large volume means at least 200 gallons, measured by container size (not content). On a case-by-case basis, PaintCare may approve a pick-up for less than 200 gallons if there are no drop-off sites in your area. After two or three pick-ups, you may be switched to a regular service (see next page).

#### **Drums and Bulked Paint Are Not Accepted**

PaintCare only accepts paint in containers that are 5 gallons or smaller in size. Leave paint in original cans with original labels; do not combine or bulk paint from small cans into larger ones. If you have unwanted paint in drums or containers larger than 5 gallons, please contact a licensed paint recycling company or a hazardous waste transportation company to assist you.

#### **HOW TO REQUEST A LARGE VOLUME PICK-UP**

#### 1. Sort and count your paint

We need to know the number of each container size and the type of products you have, sorted into two categories: (1) water-based paints and stains and (2) oil-based paint and stains and any other program products (sealers and clear top-coat products, such as varnish and shellac).

2. Fill out the LVP Request Form and send it in Fill out a paper or electronic version of the "Large Volume Pick-Up Request Form" and return it to PaintCare by email, fax, or regular mail. (Visit www.paintcare.org or call PaintCare for the form.)

#### Scheduling

After reviewing your form, PaintCare staff will either approve your site for a pick-up or inform you of the best place to take your paint if you do not meet the volume requirement. If approved, you will be put in contact with our licensed hauler to schedule a pick-up. It may be several weeks before your pick-up occurs.

#### On the Day of Your Pick-Up

Sort your products into the two categories noted above and store them in an area that has easy access. If the paint is a far distance from where the hauler parks, the path between should be at least four feet wide to accommodate movement of the boxes.



Please plan to have staff available to pack the paint cans into the boxes. The hauler may be able to provide some assistance, but we require your staff to be present and provide labor to pack boxes. Once your paint is properly packed and loaded onto the hauler's truck, you will sign a shipping document and receive a copy for your records. Your paint will then be taken to an authorized processing facility for recycling.

Note: Paint must be in original containers and not leaking.

#### **Repeat Service for Large Volume Users**

For businesses that generate large volumes of unwanted paint on a regular basis, a service for recurring direct pick-ups is available. With this service, you will be provided with empty bins, then request a pick-up when at least three bins are filled. PaintCare will provide onsite training on how to properly pack the paint, and you will be required to sign a contract with PaintCare.

#### **Limits on Businesses**

To use the program for oil-based products, your waste must qualify as exempt under federal (40 CFR § 262.14) and state/local hazardous waste generator rules. Most notably, these rules require that your business (a) generates no more than 220 pounds (about 20-30 gallons, depending on type) of hazardous waste per month, and (b) accumulates no more than 2,200 pounds (approximately 220 gallons) of hazardous waste at any given time. If your business fails to qualify as an exempt generator, it will not be able to use the program for oil-based products. For more information on the federal hazardous generator rules, please go to www.paintcare.org/limits.

Note: When calculating how much hazardous waste you generate in a month, do not count latex paint.

#### If You Have Products We Don't Accept

The program does not accept all paints (such as aerosols and automotive finishes) or other hazardous waste. If you have solvents, thinners, pesticides, or any non-PaintCare products (see list to right for examples), we recommend that residents contact their local household hazardous waste (HHW) program. Some HHW programs allow businesses to use their program for a modest fee. Otherwise, businesses should contact a licensed hazardous waste transportation company.

#### What Products Are Covered?

The products accepted at PaintCare drop-off sites are the same products that have a fee when they are sold. PaintCare Products include interior and exterior architectural coatings sold in containers of 5 gallons or less. However, they do not include aerosol products (spray cans), industrial maintenance (IM), original equipment manufacturer (OEM), or specialty coatings.

#### **PAINTCARE PRODUCTS**

- Interior and exterior architectural paints: latex, acrylic, water-based, alkyd, oil-based, enamel (including textured coatings)
- · Deck coatings, floor paints
- Primers, sealers, undercoaters
- Stains
- Shellacs, lacguers, varnishes, urethanes
- Waterproofing concrete/masonry/wood sealers and repellents (not tar or bitumen-based)
- Metal coatings, rust preventatives
- Field and lawn paints

#### **NON-PAINTCARE PRODUCTS**

- Paint thinners, mineral spirits, solvents
- Aerosol paints (spray cans)
- Auto and marine paints
- Art and craft paints
- Caulking compounds, epoxies, glues, adhesives
- Paint additives, colorants, tints, resins
- Wood preservatives (containing pesticides)
- Roof patch and repair
- Asphalt, tar, and bitumen-based products
- 2-component coatings
- Deck cleaners
- Traffic and road marking paints
- Industrial Maintenance (IM) coatings
- Original Equipment Manufacturer (OEM) (shop application) paints and finishes

#### **California Paint Use & Disposal Surveys**

Notes:

Online surveys conducted using SurveyMonkey. Blue numbers indicate the number of people who responded.

0 indicates the question was asked, but there were no responses with that answer.

Surveys were conducted in June each year.

Data from only the most recent 4 years are shown.

Two questions that have been previously reported were removed this year:

"How far is the closest paint store?" and "How far would you drive to recycle or dispose of paint?"

416 126 97 122 36
126 97 122 36
97 122 36
122 36
36
10
3
22
290
205
44
20
3
. 7
11
.7 .9 .0

Other Responses for June 2018 Survey:

Bought paint for project that was never done (2)

Previous owners (1)

Did a DYI painting project and had leftovers (2)

Contractor painted and had leftovers (1)

3. What did you do with leftover paint?		345		405		408		416
Poured it down the drain	0.6	2	2.7	11	1.2	5	1.4	6
Put can(s) of liquid paint in the trash	3.8	13	4.7	19	3.9	16	8.2	34
Dried out the paint and put it in the trash	11.0	38	12.1	49	14.7	60	14.4	60
Stored it in the basement or garage intend to use	21.4	74	23.2	94	29.7	121	28.6	119
Took it to a paint store	7.0	24	6.4	26	7.1	29	7.9	33
Took it to a household hazardous waste event or facility	24.1	83	15.8	64	15.7	64	18.3	76
Gave it away to a family, friend or community organization	5.5	19	5.7	23	4.9	20	4.6	19
Left it behind when I moved	1.4	5	2.5	10	3.4	14	2.2	9
I don't know	4.9	17	4.9	20	4.9	20	3.1	13
I have never stored or disposed of leftover/unwanted paint	19.7	68	19.5	79	13.2	54	10.3	43
Other	0.6	2	2.5	10	1.2	5	1.0	4

Other Responses for June 2018 Survey:

Dried out the paint and then recycled it (1)

Left the paint for the new home owners (1)

4. If you had unwanted paint, what would you do with it?		345		405		407		416
Pour it down the drain	0.6	2	2.0	8	1.5	6	1.4	6
Put can(s) of liquid paint in the trash	2.0	7	5.2	21	3.4	14	5.5	23
Dry out the paint and put it in the trash	12.5	43	10.9	44	11.3	46	9.4	39
Take it to a paint store	17.4	60	18.8	76	19.4	79	18.8	78

Take it to a household hazardous waste event or facility	35.4	122	28.6	116	30.5	124	36.3	151
Give it away to a family, friend or organization	13.6	47	14.8	60	16.5	67	15.9	66
I don't know	16.2	56	18.0	73	14.0	57	11.3	47
Other	2.3	8	1.7	7	3.4	14	1.4	6
Other Responses for June 2018 Survey:								-
Keep leftover paint for future use (2)								
Dry out the paint and recycle it (1)								
5. Did you know that paint can be recycled?		345		224		409		416
Yes	37.4	129	59.4	133	48.2	197	51.2	213
No	62.6	216	40.6	91	51.8	212	48.8	203
6. Have you ever taken paint to be recycled/disposed?		251		267		405		416
Yes, at some point during the past year	9.0	31	14.1	57	8.4	34	15.9	66
Yes, more than one year ago	18.3	63	20.0	81	21.0	85	21.4	89
No	72.8	251	65.9	267	70.6	286	62.7	261
7. Do you know where to take unwanted paint?		345		405		407		416
No	72.2	249	66.7	270	37.3	152	57.7	240
Yes	27.8	96	33.3	135	62.7	255	42.3	176
If yes, where?	-	49	-	71	-	130	-	176
Responses to "Where?" for June 2018 Survey:						.00		

Paint or hardware store (58)

Reuse store (1)
Responded with "PaintCare" (3)
Local recycling facility or company (24)
Local/regional HHW or recycling event (10)
Local HHW facility or program (34)

8. What county do you live in?		344		404		414		416
Alameda	6.4	22	3.7	15	2.2	9	1.0	4
Alpine	0.0	0	0.0	0	0.0	0	0.0	0
Amador	0.3	1	0.2	1	0.0	0	0.5	2 7
Butte	0.6	2	0.5	2	1.4	6	1.7	7
Calaveras	0.3	1	0.0	0	0.2	1	0.0	0
Colusa	0.0	0	0.0	0	0.0	0	0.0	0
Contra Costa	3.2	11	2.7	11	3.4	14	1.7	7
Del Norte	0.0	0	0.0	0	0.2	1	0.2	1
El Dorado	1.7	6	0.5	2	0.0	0	1.0	4
Fresno	1.7	6	2.2	9	3.9	16	3.6	15
Glenn	0.3	1	0.0	0	0.0	0	0.2	1
Humboldt	0.0	0	1.2	5	0.7	3	0.2	1
Imperial	0.0	0	0.5	2	0.5	2	0.0	0
Inyo	0.0	0	0.0	0	0.2	1	0.2	1
Kern	0.9	3	2.0	8	1.9	8	2.4	10
Kings	0.3	1	0.5	2	0.2	1	0.2	1
Lake	0.3	1	0.0	0	0.2	1	0.2	1
Lassen	0.0	0	0.5	2	0.0	0	0.0	0
Los Angeles	26.7	92	25.4	103	20.0	83	28.1	117
Madera	0.0	0	0.0	0	0.5	2	0.2	1
Marin	0.9	3	0.2	1	0.7	3	0.7	3
Mariposa	0.0	0	0.0	0	0.0	0	0.0	0
Mendocino	0.0	0	0.2	1	0.2	1	0.2	1
Merced	0.3	1	0.2	1	0.7	3	1.0	4
Modoc	0.0	0	0.0	0	0.0	0	0.0	0

Mono	0.0	0	0.0	0	0.0	0	0.0	0
Monterey	1.4	5	0.5	2	1.0	4	0.7	3
Napa	0.0	0	0.0	0	0.0	0	0.5	2
Nevada	0.6	2	0.0	0	0.2	1	0.0	0
Orange	6.7	23	7.7	31	8.7	36	7.5	31
Placer	1.2	4	0.2	1	1.0	4	1.4	6
Plumas	0.0	0	0.0	0	0.0	0	0.0	0
Riverside	1.7	6	6.4	26	6.3	26	6.5	27
Sacramento	3.8	13	6.2	25	4.8	20	5.0	21
San Benito	0.0	0	0.2	1	0.0	0	0.0	0
San Bernardino	3.8	13	4.4	18	4.8	20	4.6	19
San Diego	8.7	30	10.6	43	12.3	51	10.3	43
San Francisco	5.2	18	2.5	10	3.1	13	3.1	13
San Joaquin	1.2	4	2.0	8	1.9	8	1.2	5
San Luis Obispo	0.9	3	1.0	4	1.0	4	1.2	5
San Mateo	3.2	11	1.0	4	2.2	9	2.4	10
Santa Barbara	1.2	4	0.5	2	0.7	3	0.5	2
Santa Clara	8.1	28	4.7	19	3.1	13	2.9	12
Santa Cruz	1.4	5	0.7	3	0.2	1	0.5	2
Shasta	0.0	0	1.0	4	1.2	5	0.7	3
Sierra	0.0	0	0.0	0	0.0	0	0.0	0
Siskiyou	0.0	0	1.0	4	0.0	0	0.0	0
Solano	1.2	4	1.5	6	1.2	5	0.7	3
Sonoma	2.9	10	0.7	3	1.2	5	1.7	7
Stanislaus	0.0	0	1.7	7	1.9	8	1.2	5
Sutter	0.0	0	0.2	1	0.2	1	0.0	0
Tehama	0.3	1	0.2	1	0.2	1	0.0	0
Trinity	0.0	0	0.0	0	0.0	0	0.0	0
Tulare	0.9	3	0.7	3	0.5	2	2.6	11
Tuolumne	0.3	1	0.0	0	0.0	0	0.0	0
Ventura	1.4	5	2.0	8	4.1	17	1.0	4
Yolo	0.0	0	0.5	2	0.5	2	0.2	1
Yuba	0.0	0	0.7	3	0.0	0	0.0	0

9. How would you describe the place where you live?		345		405		400		416
Urban / Major City	37.7	130	33.1	134	35.3	141	36.8	153
Suburban	39.4	136	40.7	165	40.5	162	42.8	178
Small City or Town	13.3	46	18.0	73	16.5	66	13.9	58
Rural / Countryside	8.7	30	7.2	29	7.3	29	5.8	24
Other	0.0	3	1.0	4	0.5	2	0.7	3
10. What type of dwelling do you live in?		345		405		400		416
Single-family house	60.9	210	58.8	238	55.0	220	60.6	252
Two or Three-family house	6.1	21	5.7	23	6.0	24	4.6	19
Condominium or apartment building with many units	30.7	106	29.6	120	33.8	135	28.1	117
Manufacturered or Mobile Home	2.0	7	4.2	17	4.0	16	3.6	15
Other	0.3	1	1.7	7	1.3	5	3.1	13
11. Do you paint professionally?		345		405		407		414
Yes	3.8	13	11.9	48	4.9	20	7.7	32
No	96.2	332	88.1	357	95.1	387	92.3	382
12. What is your age?		345		405		414		416
Under 21	5.5	19	4.2	17	0.2	1	0.0	0
21-40	36.2	125	37.0	150	49.8	206	42.1	175
41-60	30.7	106	35.8	145	29.2	121	33.9	141
Over 60	25.2	87	23.0	93	17.4	72	24.0	100
Prefer not to say	2.3	8	0.0	0	3.4	14	0.0	0
13. Gender		345		405		400		416
Male	64.9	224	64.7	262	46.3	185	62.0	258
Female	32.5	112	35.1	142	53.8	215	38.0	158
Prefer not to say	2.6	9	0.2	1	0.0	0	0.0	0
14. Educational Level		345		405		400		416
Some High School	1.7	6	3.0	12	1.5	6	1.2	5
High School Graduate	8.4	29	13.6	55	10.0	40	18.0	75
Some College, Vocational, Trade, or Technical	30.4	105	44.0	178	44.8	179	36.5	152
4 year degree or higher	57.4	198	39.0	158	43.8	175	44.2	184
Prefer not to say	2.0	7	0.5	2	0.0	0	0.0	0
15. What is your household income?		345		405		400		416
Less than \$50K	27.0	93	48.6	197	48.8	195	43.3	180
\$50 - 100K	25.5	88	29.6	120	36.3	145	31.5	131
\$100 - 150K	16.5	57	12.1	49	9.0	36	13.0	54
Over \$150K	17.7	61	4.0	16	3.8	15	10.1	42

Appendix Section D



# CALIFORNIA ARCHITECTURAL PAINT RECOVERY PROGRAM 901 New York Avenue NW, Suite 300W Washington DC 20001 (855) 724-6809

Fax: (855) 385-2020

www.paintcare.org

### **Guidelines for Retailer Drop-Off Sites**

July 28, 2017

Contents

	·							
	2. Accepting Program Products		5					
	3. What Is Acceptable		7					
	4. Operations		8					
	5. Working with Haulers		10					
	6. Inspections and Records		11					
	7. Training and Safety		12					
	8. Spill Response		13					
Appendices	A. Paint Drop-Off Log		15					
	B. Training Record for Drop-Off Site S	B. Training Record for Drop-Off Site Staff						
	C. Emergency Contact Information		18					
Contact	Site Name:							
Information	Site Address:							
	Mailing Address (if different):							
	Site Contact 1. Name/Phone:							
	Site Contact 2. Name/Phone:							
	PaintCare Contact Name:							
	PaintCare Contact Phone/Email:							
	Hauler Company Name:							
	Hauler Contact Name:							
	Hauler Contact Phone/Email:							
	CUPA Contact Name/Phone:	Haz Mat Business Plan? (y/n)						

### Section 1 PaintCare® Drop-Off Sites

#### Legislation

In 2010, Governor Schwarzenegger signed Assembly Bill 1343 creating the California Architectural Paint Recovery Program. The new law requires paint manufacturers to develop and implement a program to collect, transport, and process post-consumer paint and other architectural coatings to reduce the costs and environmental impacts of their disposal in California. The program's primary goals are to: (1) reduce the generation of post-consumer architectural coatings; (2) promote reuse/using up post-consumer architectural coatings; and (3) ensure proper recycling and disposal at their end-of-life.

#### About PaintCare

The law allows for the formation of a non-profit stewardship organization to implement the program. To serve this purpose, PaintCare Inc. was formed by the American Coatings Association (ACA), the non-profit trade association for the paint and coatings industry. PaintCare submitted a management plan to the California Department of Resources Recycling and Recovery (CalRecycle) on behalf of paint manufacturers in April 2012. The Department approved the Plan on July 19, 2012. The California program began 90 days after Plan approval – on October 19, 2012.

Various studies have demonstrated that between 3% and 10% of all paint purchased is "leftover" – goes unused. To capture this paint, PaintCare will pay for storage containers, transportation and recycling/proper disposal for leftover paint delivered to contracted collection locations like yours. PaintCare will also conduct extensive public outreach about the Program, and promote your store as a Drop-Off Site.

Before the PaintCare Program ("Program"), California residents and businesses recycled or disposed of paint through government-sponsored household hazardous waste (HHW) programs or through a hazardous waste management company. The PaintCare Program increases recycling opportunities for California consumers by partnering with hundreds of retail and reuse stores throughout the state to serve as paint Drop-Off Sites.

#### PaintCare Provides

Once a contract is established between PaintCare and the Drop-Off Site, the Program will provide the following:

- Paint storage Collection Bins (usually 1 cubic yard containers)
- Labels for paint Collection Bins
- Spill kit (upon request)
- Recordkeeping forms and/or log book
- Poster identifying your site as a PaintCare Drop-Off Site
- Educational print materials for your customers

## PaintCare Does Not Provide

The Program does not provide personal protective equipment (PPE) or gear that may be required by the U.S. Occupational Safety and Health Administration (OSHA) or California occupational and safety regulations for your place of work. It is your site's responsibility to provide appropriate PPE for your workplace.

PaintCare has no authority and disclaims any responsibility to manage, direct, or supervise your employees, representatives, or agents, including how they perform the work and achieve compliance with applicable Law. PaintCare does not have responsibility for making day-to-day and critical decisions regarding the Services that you provide.

## Who Can Be a Drop-Off Site

PaintCare Drop-Off Sites may be any of the following:

- Municipal household hazardous waste collection facilities (permanent and temporary)
- Paint retailers including paint, hardware and home improvement stores, and reuse stores (i.e., stores that sell salvaged or excess building materials)
- Waste transfer stations, landfills, public works yards, and other appropriate, publicly accessible facilities

## General Guidelines for Drop-Off Sites

Below are general guidelines for a typical Drop-Off Site. However, we recognize that each location will have unique logistical and operational considerations. PaintCare Drop-Off Sites must make their own decisions and use their best judgment to operate in the safest manner possible in accordance with applicable Law. To be a Drop-Off Site, you must:

- Accept Program Products from participants during your regular advertised or posted operating hours
- Have appropriate signage that informs the public of the hours of operation
- Display the PaintCare poster to identify you as a Drop-Off Site this poster should be posted in a highly visible area, preferably at the entrance
- Have adequate space, staffing and training to collect and store Program Products and consolidate them only in Drop-Off Sites provided by or approved for use by PaintCare or its contractors to hold and transport Program Products
- Provide a secure space for empty and full Collection Bins
- Pack only Program Products into Collection Bins (see Section 3 for a description of Program Products)
- Schedule shipments of Program Products from your Drop-Off Site
- Do not accept, handle, pack, or ship Non-Program Products, including unacceptable containers (see Section 3 for list of Non-Program Products and unacceptable containers) because the Drop-Off Site may assume liability for Non-Program Products if it engages in these activities under California Health & Safety Code § 25217
- Maintain records
- Train staff to be familiar with the requirements and practices of this guide
- Have adequate comprehensive and/or commercial general liability insurance to cover potential risks and liability associated with activities on premises
- Know and comply with applicable federal, state and local laws as they pertain to your Drop-Off Site and train staff accordingly – these may include zoning requirements for your activities, state permit requirements (air, hazardous waste, water quality, solid waste, storm water) and OSHA requirements
- For additional information on state law regarding collection of the Program Products, visit the Department of Toxic Substance Control's website at www.dtsc.ca.gov

## Storage Area for Collection Bins

Establish a sufficient, dedicated storage area for Collection Bins and Program Products.

Collection Bins must include secondary containment to contain liquids in the event a can leaks while in storage; however, they should also be placed on an impermeable surface (e.g., concrete, asphalt, sealed wood floor) whenever possible.

Store Collection Bins away from ignition sources.

Place Collection Bins away from storm drains and floor drains.

Protect Collection Bins from temperature extremes by storing them inside or under cover if possible.

Mark the Collection Bin with the date the first Program Product is placed in it and ensure that no Collection Bin with content is stored for more than one hundred and eighty (180) days, as required by applicable Law.

If you store Collection Bins outdoors, you may need approval from your local fire or hazardous materials oversight agency.

Storage area information should be included in your Hazardous Materials Business Plan (HMBP) if required by your local fire or hazardous materials oversight agency.

#### Security

The Drop-Off Site should be secured and locked when it is closed or not attended.

Only Drop-Off Site staff should have access to the Collection Bins and storage area.

#### Use and Maintenance of Collection Bins

Keep Collection Bins closed, except when adding Program Products.

Maintain enough space around Collection Bins to inspect for leakage and emergency access.

Do not overfill Collection Bins.

Pack 5 gallon buckets on the bottom layer of the Collection Bins for stability.

Pack all Program Products (cans, buckets, bottles) upright and as tight as possible in the Collection Bins to protect contents from shifting and leaking in transit. Use safe practices for handling, storage and management of Program Products.

Use good housekeeping standards; keep paint storage areas clean and orderly.

### Section 2 Accepting Program Products

## What Is Architectural Paint

It is an important responsibility for PaintCare Drop-Off Sites to only accept Program Products. Section 3 includes the primary examples of architectural paint products accepted by the PaintCare Program ("Program Products") and paint or paint-related products not accepted by the PaintCare Program ("Non-Program Products"). Drop-Off Sites that accept Non-Program Products will be responsible for managing all Non-Program Products at the Drop-Off Sites' expense.

Generally, architectural paints include latex and oil-based house paint, stains and clear coatings. The Program excludes (a) industrial maintenance coatings, labeled "for industrial use," or other appropriate wording; (b) Original Equipment Manufacturer coatings or coatings used for OEM applications; and (c) specifically excluded Specialty coatings.

Architectural paint is classified as either latex (water-based) or oil-based (alkyd) and the classification is important in order to decide how the product should be handled and recycled. Being able to tell the difference between latex and oil-based products is also important in determining which types of businesses can use the PaintCare Program (see next two sub-sections).

## Who Can Drop Off Program Products

The Program accepts paint from the following:

**Households.** Residents may drop off any Program Product.

**CESQG Businesses.** These are businesses that generate less than 100 kilograms (about 27 gallons) of hazardous wastes per month. These businesses are called CESQGs for "Conditionally Exempt Small Quantity Generators." They are often small painting contractors or commercial property owners, but they can be any type of business as long as they do not generate more than 27 gallons of hazardous waste per month. CESQG businesses may drop off any Program Product.

**SQG and LQG Businesses.** These are businesses that generate more than 100 kilograms (about 27 gallons) of hazardous waste per month. These businesses are either Small Quantity Generators or SQGs (generate 100-1000 kilograms of hazardous waste per month) or Large Quantity Generators or LQGs (generate more than 1000 kilograms of hazardous waste per month) and are typically larger painting contractors or big manufacturing businesses. These businesses are more heavily regulated and they must use a hazardous waste management company to manage their hazardous waste, including oil-based paint. They may, however, drop off latex-based Program Product at PaintCare Drop-Off Sites.

Latex Paint is Special. When post-consumer latex paint is intended for recycling, as it is when accepted at PaintCare Drop-Off Sites, it may be considered by a special California law to be handled and considered "non-hazardous waste." Therefore SQG and LQG businesses may drop off latex paint at Drop-Off Sites, even though they may not drop off oil-based paint.

#### How to Know If a Business Qualifies

Each business is responsible for determining its own generator status under the applicable Law.

When a business has oil-based paint to drop off, they must sign the Paint Drop-Off Log, included in Appendix A, to verify that they are CESQGs and therefore qualified to use the Program for oil-based paint. The log includes an explanation of what types of businesses qualify to use the Program. (If a business has only latex paint they do not need to sign anything.)

Once signed, you may accept up to 27 gallons of oil-based paint from a CESQG.

Paint Drop-Off Logs may be reviewed by PaintCare or government agencies and compared with a list of registered hazardous waste generators to see that only CESQG businesses are using the Program for their oil-based paint.

## Can Drop-Off Sites Charge Fees?

Program participants should never be charged a fee; as a PaintCare Drop-Off Site you may not charge residents and qualifying businesses that are dropping off Program Products.

## Section 3 What Is Acceptable

Before accepting products from participants, Drop-Off Site staff must (1) check the product label to verify that it contains a Program Product, and (2) check the condition of the container for acceptance in the Program.

# Acceptable Containers and Unacceptable Containers

#### Acceptable

- The Program Product must be in its original container
- The container must be labeled as containing one of the designated Program Products listed below
- The container must be in good condition and not leaking
- The container must be 5 gallons in size or smaller

#### **Not Acceptable**

- The container is not original (e.g., paint was transferred into a jar)
- The container does not have an original label
- The container is leaking or has no lid
- The container is larger than 5 gallon
- The container is empty

# Program Products and Non-Program Products

## Acceptable Products (Program Products)

- Interior and exterior paints: latex, acrylic, water-based, alkyd, oilbased, enamel (including textured coatings)
- Deck coatings, floor paints (including elastomeric)
- Primers, sealers, undercoaters
- Stains
- Shellacs, lacquers, varnishes, urethanes (single component)
- Waterproofing concrete/masonry/wood sealers and repellents (not tar or bitumenbased)
- Metal coatings, rust preventatives
- Field and lawn paints

## **Unacceptable Products** (Non-Program Products)

- Paint thinners, mineral spirits, solvents
- Aerosol paints (spray cans)
- Auto and marine paints
- Art and craft paints
- Caulking compounds, epoxies, glues, adhesives
- Paint additives, colorants, tints, resins
- Wood preservatives (containing pesticides)
- Roof patch and repair
- Tar and bitumen-based products
- 2-component coatings
- Deck cleaners
- Traffic and road marking paints
- Industrial Maintenance (IM) coatings
- Original Equipment Manufacturer (OEM) (shop application) paints and finishes

### Section 4 Operations

#### Greet the Consumer

Participants must be assisted and supervised when they come to drop off Program Products. Drop-Off Site staff should greet participants and verify eligibility of the participant and their leftover paint products as Program Products.

## Examine the Product

Screen products to ensure that only the following are accepted:

- Container is 5 gallons in size or smaller
- Original container has original label that is readable
- Container had a lid and is not leaking
- Latex paint from anyone
- Oil-based paint from households and CESQG businesses
- IMPORTANT: Never open or allow the participant to open a program product container

Screen products to ensure that the following are not accepted:

- Non-Program Products
- Oil-based paint from SQG or LQG businesses

## Drop-Off Site Limits

While PaintCare Program intends to collect as much Program Product as is available, we recognize that your Drop-Off Site may have storage limitations. PaintCare Drop-Off Site may voluntarily limit the amount of Program Products they accept from a customer. We recommend setting a limit of 5-gallons per participant per visit, though you may accept more at your discretion.

If your Collection Bins are completely full, inform the participant that you are temporarily unable to accept Program Products and redirect them to the nearest alternative PaintCare Drop-Off Site (see: <a href="www.paintcare.org">www.paintcare.org</a>) or ask them to come back at a later date. Contact the PaintCare Hauler immediately to have your Collection Bins picked-up and replaced with empties.

If you have a participant with a significant amount of Program Products that your location cannot manage, contact PaintCare directly for additional assistance. We may direct the participant to another PaintCare Drop-Off Site that can manage the large load or offer a direct pickup.

## Refusing an Unacceptable Product

Do not accept any containers that are larger than 5 gallons, empty, unlabeled or leaking, and do not accept Non-Program Products from any participant.

When refusing a Program Product, Drop-Off Site staff must:

- Explain why the Program Product cannot be accepted (not part of Program, unlabeled, etc.)
- Refer the individual to the local municipal HHW collection program, garbage hauler or health department for assistance; HHW facilities can typically accept Non-Program Products from households and CESQG businesses

#### Storing and Packing Collection Bins

Place Program Products into Collection Bins immediately upon acceptance to minimize the possibility of spills.

Place 5 gallon containers at the bottom of Collection Bins to provide stability for second layer of 1 gallon and smaller cans.

Place all Collection Bins upright to prevent leaks or spills.

Pack the Program Products as tightly as possible inside the Collection Bins. This helps to keep paint products from shifting during transit.

If being stored outside, keep lids on Collection Bins to keep out rain.

Make sure the Collection Bin lid sits flat on top the Collection Bin.

All Program Products must be stored in Collection Bins at all times.

Never overfill Collection Bins.

Contact your local fire and/or hazardous materials oversight agency to find out if you need a Hazardous Materials Business Plan (HMBP) specific to your Drop-Off Site to accept and store Program Products.

#### Closing a Drop-Off Site

Please notify PaintCare in writing at least 60-days before stopping collection services to give us adequate time to remove your information from Program promotional materials.

As soon as possible, remove the poster ("Recycle Your Paint Here") from the Drop-Off Site and post a new sign at the entrance to the site to notify the public that you will no longer be accepting Program Products.

Before your last pick-up, verify that all Program Products and Collection Bins are returned to PaintCare.

### Section 5 Working with Haulers

PaintCare contracts with public and private transporters for the delivery of supplies, empty Collection Bins and pick-up of full Collection Bins.

# Scheduling the Hauler to Pick Up Collection Bins

When half of your Collection Bins are full or you anticipate that your Collection Bins will be full within fourteen (14) days in rural areas and five (5) days in urban areas, call your Hauler to schedule a pickup. The name of your Hauler and the contact information is written on the cover of this guide.

When establishing an appointment for pick-up, please indicate:

- That your facility is a PaintCare Drop-Off Site
- Name of Drop-Off Site and address
- Your name
- Your phone number
- Number of full Collection Bins to be picked up and the number of empty
   Collection Bins needed for replacement

## Preparing Collection Bins for Removal

On the scheduled pickup day, Collection Bins should be readily accessible to the Hauler for quick and efficient loading. The Hauler will bring shipping documents and Collection Bin labels. Please assist the Hauler with Collection Bin loading and offloading and keep a copy of the shipping documents for your records.

## Section 6 Inspections and Records

#### Inspections

Drop-Off Site staff should:

- Inspect the Drop-Off Site and storage area to ensure Collection Bins are closed properly and the area is secured
- Inspect Collection Bins for damage and report any damaged Collection Bins to PaintCare for replacement or repair
- Inspect Collection Bin for damaged or missing labels and correct as necessary
- Inspect the spill kit monthly to make sure that it is complete and not damaged.
   Contact PaintCare's hauler to request additional spill kit supplies. Materials will be provided at the next Collection Bin pickup.

#### Record Keeping

The following records are to be maintained for a minimum of 3 years:

- Inspection records
- Paint Drop-Off Log (see: Appendix A)
- Employee training records (see: Appendix B)
- Bills of Lading and/or other documentation required by applicable Law for outgoing shipments of Program Products

### **Chapter 7** Training and Safety

#### **Training**

All employees handling Program Products must receive training in product identification, acceptance, handling, packaging, inspection and emergency response procedures before collecting Program Products or engaging in any PaintCare Program activities.

Ensure that employees conduct Program Products collection activities in a safe manner that protects workers and the environment.

Ensure Program Products collection activities follow general safety practices including proper lifting techniques.

Ensure Drop-Off Site employees are equipped for and understand hazards associated with Program Products.

Maintain training plans and records for each employee.

A form for recording staff training is included in Appendix B.

#### Safety

Store personal protective equipment (PPE) and spill response equipment in an accessible location adjacent to the Collection Bins.

Ensure the Drop-Off Site is equipped with appropriate emergency response equipment including a fire extinguisher, spill kit and PPE. Monthly inspections of equipment are recommended.

Ensure spill kit contains at a minimum safety goggles, gloves, absorbent, duct tape and plastic bags.

Ensure emergency procedures and emergency contact numbers including police, fire department and emergency services are posted by phone near the Drop-Off Site area.

If applicable, develop and maintain emergency action plan as required by OSHA.

If required by federal, state or local law, familiarize police, fire departments and emergency response teams with the layout of your facility, properties of Program Product handled at your facility and evacuation routes.

A form for recording emergency contacts is included in Appendix C.

### Chapter 8 Spill Response

#### **Spills**

The information in this section will assist with spills from damaged or leaking Program containers. It is important that all Drop-Off Site staff understand corrective actions to minimize exposure to people or the environment.

Collection Bins should be kept in a clean, accessible area. Avoid spills through good housekeeping, safe handling techniques, proper storage and best management practices.

Clean up any spill or release of Program Product immediately and place spill residue in a sealed container in a Collection Bin. Label it. Contact PaintCare to replenish spill kit materials as needed.

#### Reporting

Any spill or release of Program Product to the environment through a storm drain, waterway or soil contamination of more than 10 gallons must be immediately reported to the appropriate governmental authority, including the Certified Unified Program Agency, ("CUPA"). Contact PaintCare within 24-hours of making such a report.

Post emergency contact numbers including police, fire department, and emergency services.

#### **Spill Kits**

Upon request, PaintCare provides each Drop-Off Site with a spill kit containing:

- Latex gloves
- Safety glasses
- Absorbent
- Plastic bags

Any material used should be replaced immediately after it is used. Contact PaintCare for replacement items.

#### Spill Response Procedures

If a spill is small enough to be managed by Drop-Off Site staff, follow these steps:

- Isolate the area and restrict access to the spill
- Ensure personal safety, put on protective gear (glasses and gloves) provided in the spill kit
- Stop the movement of paint by placing the leaking container upright or in a
  position where the least amount will spill, and place leaking container in plastic
  bags provided in spill kit
- Contain the spill by placing absorbent pads or granular absorbent around and

on the spill – if outdoors, place barriers around storm drains to prevent a release to the environment

- Collect the contaminated absorbent material and place it in plastic bag(s) along with the leaking container and contaminated PPE, seal the bag(s) and place in the Collection Bin
- Remove any clothing that may be contaminated, wash thoroughly to remove spilled material from your hands or body
- Replace any used spill control supplies
- Document the date, location and amount and type of material spilled
- Immediately report the spill to the appropriate governmental authority

### Appendix A.

[included on next page]

### Paint Drop-Off Log (for businesses and organizations)

Eligibility: A business or organization may use the PaintCare program to manage program-eligible hazardous waste products (e.g., unwanted oil-based paint, varnishes, solvents) only if it provides the information below and certifies that all hazardous waste it provides to the PaintCare program qualifies as exempt under federal (40 CFR § 262.14) and analogous state/local hazardous waste generator rules for very small quantity generators. Among other criteria, each business/organization responsible for generating waste at a site must, at that site, (1) generate no more than 100 kilograms (about 25 gallons or 220 pounds) of hazardous waste per calendar month, (2) generate no more than 1 kilogram (about 2.2 pounds) of acute hazardous waste per calendar month, and (3) accumulate no more than 1,000 kilograms of hazardous waste at any given time.

Because generator status can vary from month to month, your organization must sign and date this log sheet each time that it seeks to manage hazardous waste through the PaintCare program.

**Certification Statement:** By signing this document, I certify that all hazardous waste being provided to the PaintCare program qualifies as exempt waste under applicable federal and state/local laws. My organization releases and holds harmless the entity accepting this waste, as well as PaintCare Inc., its sole member and related companies, and their agents, employees, member companies, officers, directors, successors, and assigns from any liability, claim, injury, losses or damages arising from my organization's provision of any materials to the PaintCare program.

[This log sheet may be provided to state agencies upon their request.]

Date	Oil-Based Paint Gallons	Name of Business/Organization	Address of Business/ Organization	Name of Person Dropping- Off Paint	Signature	Phone Number

### Appendix B - Training Record for Drop-Off Site Staff

Training for Drop-Off Site personnel is based on the PaintCare Retail Drop-Off Site Guidelines and other materials provided to Drop-Off Sites as part of their training requirement. Training includes information on the following: PaintCare Drop-Off Sites, accepting Program Products, what is and is not acceptable, Program operations, working with haulers, inspections and records, training and safety, and spill response.

Date	Trainee (Print Name) and Signature	Trainer Initials

# Appendix C – Emergency Contact Information

This form is to be completed prior to the first day of collection.

#### **Basic Local Emergency Contacts**

Facility Emergency Coordinator (name/phone):								
Alternate Emergency Coordinator (name/phone):								
Fire Department Phone Number911								
Police Phone Number 911								
Hospital Phone Number								
For Spills of Program Product:								
Report any spill or release of Program Product to the environment (air, water or soil) greater than 10 gallons or any release of any Program Product to the storm drain or waters of the State to the appropriate local and state enforcement agencies immediately, and to PaintCare within 24 hours.								
Local agency (name/phone):								
State agency (name/phone): California Emergency Management Agency (Cal EMA) 1-800-852-7550								
PaintCare: 1-855-PAINT09								
Other (name/phone):								
Other (name/phone):								



# About the PaintCare Program

Recycle with PaintCare

### What to do with leftover paint?

- Of all hazardous waste received by municipal programs for residents and small businesses, 50% is paint
- · Approximately 10% of purchased paint goes unused
- 10% of annual sales in the US means there are 70 million gallons leftover and available for recycling each year
- In 2003, stakeholders including local, state and federal government; paint manufacturers; paint recyclers and others began a conversation to find a cooperative solution for managing post-consumer paint
- The American Coatings Association (ACA) participated, and the dialogue led to drafting of the model, state-level, industry supported law

Slide 3



### **Paint Stewardship Laws**

Currently, 8 states and the District of Columbia have passed the industry-supported paint stewardship law.

Oregon: July 2010

California: October 2012

Connecticut: July 2013 Vermont: May 2014 Rhode Island: June 2014

Minnesota: November 2014

Colorado: July 2015

Maine: October 2015
DC: January 2016

Recycle with PaintCare

### What the Law Entails

Manufacturers selling paint in or into California must operate a program to manage leftover paint by:

- Reducing the generation of postconsumer paint through "buying right" education
- Promoting using up / donating unused paint
- Providing a system for collection and recycling of paint that includes convenient paint drop-off sites and environmentally responsible paint management

Recycle with PaintCare

Slide 5

### **About PaintCare**

- Created by the American Coatings Association in 2009
- Non-profit stewardship organization that sets up the paint recycling program on behalf of paint manufacturers
- Governed by Board of architectural paint manufacturers
- CalRecycle reviews & approves PaintCare's Program Plan and Annual Report





### **Sustainable Funding**

The law provides for a nominal PaintCare Fee added to the wholesale price of paint and passed down through retailers to consumers

#### **PaintCare Fee**

Half pint or smaller	\$ 0.00
Larger than half pint to smaller than 1 gallon	\$ 0.35
1 gallon	\$ 0.75
Larger than 1 gallon up to 5 gallons	\$ 1.60

Funding pays for paint management (collection, transportation, processing), outreach and management

Recycle with PaintCare

Slide 7

### Who Can Be a Drop-Off Site

- Paint retailers: paint, hardware, home improvement, lumber yards, reuse stores
- Municipal household hazardous waste facilities
- Waste transfer stations, landfills, recycling centers, public works yards, and other appropriate facilities that are not self-serve

Recycle with PaintCare

### What Happens to the Paint?

- Reused or donated
- Blended into recycled-content paint (latex) sold domestically and exported
- Cement/asphalt blends (latex)
- Landscaping material (latex)
- Blended into fuel for cement kilns and hazardous waste incinerators (oil-based)

Recycle with PaintCare

Slide 9

# **Site Guidelines**

Recycle with PaintCare

### **Onsite Materials Needed**

- Program binder with record-keeping forms
- Storage bins and labels
- Spill kit
- Program product poster
- Drop-off site poster
- Customer education materials



Recycle with PaintCare

Slide 11

### Where to Put Your Bins

- Cubic yard area on impermeable surface (concrete, asphalt, sealed wood floor, etc.)
- Secure from the public
- Away from ignition sources & drains
- Protected from temperature extremes
- Indoor area ideal
- If outdoors, under a covered area
- Maintain enough space around bins for emergency access and inspecting for leaks





Dedicate space sufficient to ensure a minimum of 2 full bins to ship each time. Many stores have 3-5 bins.

Recycle with PaintCare

### **PaintCare Products**

Collect the following architectural coatings in 5 gallon containers or less, in original container:

- Interior and exterior architectural paints: latex, acrylic, water-based, alkyd, oil-based, enamel (including textured coatings)
- Deck coatings, floor paints (including elastomeric)
- Primers, sealers, undercoaters
- Stains

- Shellacs, lacquers, varnishes, urethanes (single component)
- Waterproofing concrete/masonry/wood sealers and repellents (not tar or bitumen-based)
- Metal coatings, rust preventatives
- Field and lawn paints

Slide 13

### **Non-PaintCare Products**

- Paint thinners, mineral spirits, Roof patch and repair solvents
- Aerosol paints (spray cans)
- Wood preservatives containing pesticides
- Auto and marine paints
- Art and craft paints
- Caulking compounds, epoxies, glues, adhesives
- Paint additives, colorants, tints, resins
- Waxes, polishes, oils

- · Asphalt, tar and bitumenbased products
- 2-component coatings
- **Deck cleaners**
- · Traffic and road marking paints
- **Industrial Maintenance (IM)** coatings
- Original Equipment Manufacturer (OEM) (shop application) paints and finishes

#### **Container Conditions**

- Original container
- Original label you can read
- Sealed/not leaking
- 5 gallons or less in size
- No empty cans, but cans with dried latex, ok
- Never open containers



Recycle with PaintCare

Slide 15

### **Acceptance Rules**

#### **Latex Products**

- From residents (any volume\*)
- From businesses/organizations (any volume\*)

#### **Oil-Based Products**

- From residents (any volume\*)
- From businesses/organizations
  - o 25 gallons maximum per month
  - Must sign Paint Drop-Off log (and meet the qualifications) each time they drop-off paint

\*Retailer cannot set published limit of less than 5 gallons

Recycle with PaintCare

# Paint Drop-Off Log

- Businesses and organizations only – not for residential
- Must qualify as exempt generator (25 gallons or less per month)
- Must complete log entry each time
- Form located in program binder

#### Paint Drop-Off Log (for businesses and organizations)

Tageting A. Accounts or organization may use the Francisco program in manage perspensing the State-Book waster products by the constitution of the program of the State point, which was the state of the State point, which was the products be the size and the state based was the products be the size and the state of t

Cerdination Statement by signing this document, Cerdin that a Transcriber waste being provided to the Paint Care program qualifies a sensitive order adjusted between and section tables, they are provided to the provided to the paint of the

Signature	Name of Person Oropping Off Paint	Address of Business/Organization	Name of Business/Organization	Paint Gallons	Date
				_	
				_	
				_	
				_	
				_	

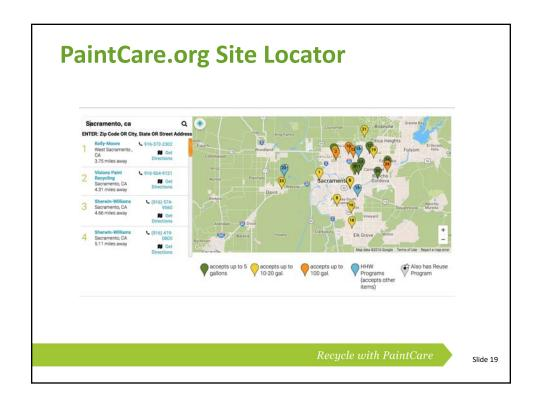
Recycle with PaintCare

Slide 17

### **Other Limits on Volume**

- Site locator lists the volume limit your site chooses (<u>minimum</u> 5 gal/customer/visit)
- Don't take more than can fit in your bins:
  - Ask them to come back
  - Refer to www.paintcare.org site locator
  - If 200 gallons or more, refer to PaintCare hotline (855) PAINT09 or www.paintcare.org/lvp-form to inquire about Large Volume Pickup service

Recycle with PaintCare



### **Storing and Packing Collection Containers**

- Immediately place paint in the bin
- Pack containers upright and tightly
- When possible, pack 1 gallon pails on bottom, then 5 gallons on top, etc.
- Never toss paint containers into bins
- Do not overfill bins
- Keep collection bins closed except when adding containers
- Keep storage area clean and orderly





Recycle with PaintCare

# Where Should Customers Take Non-PaintCare Products?

- Refer customers to their local household hazardous waste disposal program – most counties have a facility or run collection events.
- Businesses should contact their city, county, or a private sector company for disposal options.
- Refer customers to PaintCare for assistance.

Recycle with PaintCare

Slide 21

# What if Non-PaintCare Products End up in the Bin?

- If you find a non-PaintCare product in the bin prior to a pick-up, store must manage it as internal waste generated on-site.
- Mislabeled products and other mistakes will not be returned to you – they will be managed down stream by the hauler
- Haulers will identify any "problem" sites to determine if additional training is needed.

Recycle with PaintCare

### **Pick-Ups and Supplies**

- Hauler provides bins, labels, spill kits.
- Bin(s) must be nearly full (about ¾) to schedule a pickup. Ship to capacity, for most stores this means a minimum of two bins each time.
- Plan ahead. Pick-ups can take up to one week in urban areas, two weeks in rural areas.
  - Request pick-up in advance of filling your bins
- All pick-ups must be scheduled through your hauler.
  - See the cover sheet in the front of your program binder for contact information.

Recycle with PaintCare

Slide 23

### On the Day of Pick-Up

- Identify which bins are full and ready for the hauler.
- Make sure the path between your bins and the hauler's vehicle is clear and at least 4 feet wide to accommodate movement of bins.
- Hauler will load paint into their truck.
- Sign and keep copies of bills-of-lading (provided by hauler at the time of pick-up), file for 3 years.

Recycle with PaintCare

### **Record Keeping**

- Employee training sheets
- Paint Drop-off Certification log sheets
- Bills-of-lading

Keep all records on site for a minimum of three years

Recycle with PaintCare

Slide 25

### **Employee Training**

- Any employees placing paint in the bins, or ordering pick-ups should be trained on the PaintCare Site Guidelines
- Maintain a record showing that all staff handling PaintCare materials have received this training, and are re-trained annually

Recycle with PaintCare

# Staff Training Record

(forms included in site binder)

Cute Trainer (Paint Karar) and Signature Initials
TO STATE OF THE PROPERTY OF TH

Slide 27

### **Spill Preparedness**

- Store the following emergency response equipment in an easily accessible area:
- Personal protective equipment (PPE);
- Fire extinguisher; and,
- Spill kit containing safety goggles, gloves, absorbent, plastic bags.
- Inspect all equipment and storage area regularly.
- Post emergency procedures and contact information including police, fire department, and emergency services by a phone near the paint storage area.

Recycle with PaintCare

### **Spill Clean-Up**

Clean up any spill or release of program products immediately:

- 1. Isolate the area
- 2. Use protective gear
- 3. Place leaking container upright in the spill kit bucket or plastic bag
- 4. Place absorbent around the spill, then fill in towards source
- 5. Place barriers around any storm drains
- 6. Place contaminated absorbent material and protective gear in bag or bucket with leaky container
- 7. Seal bag or bucket and place in bin
- 8. Contact PaintCare to replenish spill kit materials as needed

Recycle with PaintCare

Slide 29

### **Spill Reporting**

- Document the date, location, amount, and type of program product spilled
- Report program product spills of more than 10 gallons and release of any quantity through a storm drain, waterway, or into soil to:
  - Your local environmental enforcement agency
  - State enforcement agency: California Emergency
     Management Agency (Cal EMA) 1-800-852-7550
- Notify PaintCare within 24 hours of any report

Recycle with PaintCare

### **Closing or Moving a Drop-Off Site**

- Notify PaintCare 60 days before stopping collection services, even if you are only moving to a new location.
- As part of your last pick-up, verify that all program products and bins are returned to the hauler.

Recycle with PaintCare

### Appendix Section E

# paint care°

### Registered Manufacturers

California Paint Stewardship Program as of 7/1/2018 • Page 1 of 7

- 1. 2Guard, 1276 S Lyon St, Santa Ana, CA, 92705
- 2. A P Nonweiler Co, 3321 County Rd A, Oshkosh, WI, 54901
- 3. Ace Hardware Paint Division, 2200 Kensington Ct, Oakbrook, IL, 60523
- 4. Acrylatex Coatings & Recycling Inc, 1001 W Kirkwall Rd, Azusa, CA, 91702
- 5. Acrylic Technologies Inc, 8914 NE Alderwood Rd, Portland, OR, 97220
- 6. Advanced Protective Products, Inc, 17-12 River Rd, Fair Lawn, NJ, 07410
- 7. AFM Safecoat (See American Formulating & Manufacturing)
- 8. Akzo Nobel Paints, 16651 W Sprague Rd, Strongsville, OH, 44136
- 9. All Deck (See Environmental Coating Systems Inc)
- 10. Amazon Environmental, Inc, 779 Palmyrita Ave, Riverside, CA, 92507
- 11. Amazon Paint (See Amazon Environmental, Inc)
- 12. American Formulating & Manufacturing, 3251 3rd Ave, San Diego, CA, 92103
- 13. Ames Research Laboratories, Inc, 1891 16th St SE, Salem, OR, 97302
- 14. Amitha Verma, LLC, 1200 Blalock, Houston, TX, 77055
- 15. Amteco, Inc, 1100 Jefferson St PO Box 9, Pacific, MO, 63069
- 16. Anchor Paint Manufacturing Company of Denver Inc, 7205 Gilpin Way, Denver, CO, 80233
- 17. Anvil Paints & Coatings Inc, 1255 Starkey Rd, Largo, FL, 33771
- 18. Armstrong-Clark Company, 14949 Camage Ave, Sonora, CA, 95370
- 19. Associated Paint Inc, 10160 NW S River Dr, Medley, FL, 33178
- 20. AVM Industries, Inc, 8245 Remmet Ave, Canoga Park, CA, 91304
- 21. Basic Coatings (See Betco Corporation LTD)
- 22. Behr Process Corp, 3001 S Yale St, Santa Ana, CA, 92704
- 23. Behr (See Masterchem Industries LLC)
- 24. Benjamin Moore & Co, 360 Route 206, PO Box 4000, Flanders, NJ, 07836
- 25. Betco Corporation LTD, 2124 George Flagg Pkwy, Des Moines, IA, 50321
- 26. Betterbilt Chemicals (See Starco Group, The)
- 27. Beyond Paint, 234 Valencia Cir, St Petersburg, FL, 33716
- 28. Bioshield Paint, 3005 St Francis D, Santa Fe, NM, 87505
- 29. Bond Distributing, Ltd, 701 Beta Dr, Mayfield Village, OH, 44143
- 30. BP Pro (See S Vann Inc)
- 31. Brunner Ind Group (See Smith Paint Products)
- 32. Calibre Environmental Ltd, 6224 29th St SE, Calgary, AB, T2C1W3, Canada
- 33. California Paint Recycling, Inc, 4420 Beloit Dr, Sacramento, CA, 95838
- 34. California Products Corp, 150 Dascomb Rd, Andover, MA, 01810

# point care\*

### Registered Manufacturers

California Paint Stewardship Program as of 7/1/2018 • Page 2 of 7

- 35. Cameo Specialty Coatings, 405 E Gardena Blvd, Gardena, CA, 90248
- 36. Catalina Industries, 11919 Vose St, North Hollywood, CA, 91605
- 37. Catalina Paints (See Catalina Industries)
- 38. CBD Group, 101 Prospect Ave, Cleveland, OH, 44115
- 39. CertainTeed Gypsum, Inc, 2424 Lakeshore Rd W, Mississauga, ON, L5J 1K4, Canada
- 40. Certified Color Corp, 1441 W Collins, Orange, CA, 92867
- 41. Chalk Country Paint, 1364 W Michigan Ave, Battle Creek, MI, 49037
- 42. CIC Coatings, LLC, 2935 Almeta Ln, McKinney, TX, 75069
- 43. Clayton Corp (See Convenience Products)
- 44. Clemons Concrete Coatings (See Ware Products LLC)
- 45. Clinical Paints (See Imperial Paints LLC)
- 46. Cloverdale Paint, 6950 King George Hwy, Surrey, BC, V3W4Z1, Canada
- 47. Coating Development Group Inc, 2823 E Schiller St, Philadelphia, PA, 19134
- 48. Colorama Paints & Supply Inc, 5261 Linda Vista Rd, San Diego, CA, 92110
- 49. Comex North America, Inc, 6625 Miramar Rd, San Diego, CA, 92121
- 50. Complementary Coatings Corp, 360 Route 206, PO Box 4000, Flanders, NJ, 07836
- 51. Conklin Company, Inc, 551 Valley Park Dr PO Box 155, Shakopee, MN, 55379
- 52. Contract Coatings Corp, 706 E Main St, Stockton, CA, 95202
- 53. Convenience Products, 866 Horan Dr, Fenton, MO, 63026
- 54. Corlin Paint (See Niles Manufacturing, Inc)
- 55. Country Chic Paint Ltd, 5-2994 Boys Rd, Duncan, BC, V9L 6W4, Canada
- 56. Couture Collection, The (See Great Walls Supply, Inc)
- 57. CRC Industries, Inc, 885 Louis Dr, Warminster, PA, 18974
- 58. Crescent Bronze Co, Inc (See A P Nonweiler Co)
- 59. CrystaLac Company, 6205 Highway 91 N, Mountain City, TN, 37683
- 60. Custom Building Products, Inc, 13001 Seal Beach Blvd, Seal Beach, GA, 30305
- 61. Custom Paint Product Group (See Sherwin-Williams)
- 62. Daich Coatings Corporation, 304 Gage Ave N, Hamilton, ON, L8L7A7, Canada
- 63. Daly's Inc. 3524 Stone Way N. Seattle, WA, 98103
- 64. Daly's Wood Finishing Products (See Daly's Inc)
- 65. Davis Colors (See Rockwood Pigments NA, Inc)
- 66. Davis Paint Co, 1311 Iron St, North Kansas City, MO, 64116
- 67. DavLaur Coatings, 34 Lori Cir, Maryland Heights, MO, 63043
- 68. Davlin Coatings LLC, 700 Allston Wy PO Box 2929, Berkeley, CA, 94702

# paint care°

### Registered Manufacturers

California Paint Stewardship Program as of 7/1/2018 ◆ Page 3 of 7

- 69. Diamond Vogel Paint (See Vogel Paint, Inc)
- 70. DJ Simpson Company Inc (See Simpson Coatings Group Inc)
- 71. Dryvit Systems, Inc, 1 Energy Way, West Warwick, RI, 02893
- 72. Duckback Products / Division of Duckback Acquisition Corp, 2644 Hegan Ln, Chico, CA, 95928
- 73. Dunn-Edwards Corporation, 4885 E 52nd Place, Los Angeles, CA, 90040
- 74. Eagle IFP Company (See Ware Products LLC)
- 75. Eco Safety Inc (See Eco Safety Products)
- 76. Eco Safety Products, 2921 W Culver St, Phoenix, AZ, 85009
- 77. Eco-Steps Coatings (See Colorama Paints & Supply Inc)
- 78. Ecobond LBP, LLC, 14045 W 66th Ave, Arvada, CO, 80004
- 79. ECOS Paints (See Imperial Paints LLC)
- 80. Emiron Corporation (See American Formulating & Manufacturing)
- 81. EnviroCare Corporation, 10 Upton Dr, Wilmington, MA, 01887
- 82. EnviroCoatings Canada Inc, 5730 Production Way, Langley, BC, V3A4N4, Canada
- 83. Environmental Coating Systems Inc, 668 N Coast Hwy 511, Laguna Beach, CA, 92651
- 84. Epmar Corporation, 13210 Barton Cir, Whittier, CA, 90605
- 85. Evonik Degussa Corporation (See Evonik Industries)
- 86. Evonik Industries, 2507 NE 150th St., Vancouver, WA, 98686
- 87. Farrow & Ball Ltd, 310 Judson St Unit 11, Toronto, ON, M8Z5T6, Canada
- 88. Farwest Paint Mfg Company (See Daly's Inc)
- 89. Faux Effects International, Inc, 3435 Aviation Blvd, Vero Beach, FL, 32960
- 90. Fine Paints of Europe, Route 4 W, PO Box 419, Woodstock, VT, 05091
- 91. Forrest Paint Co, 990 McKinley St, Eugene, OR, 97402
- 92. Four Star Chemical (See Starco Group, The)
- 93. Franklin Paint Company, 259 Cottage St, Franklin, MA, 02038
- 94. Frazee Industries Holdings, Inc (See Comex North America, Inc)
- 95. Frazee Paint and Wallcovering (See Comex North America, Inc)
- 96. FUNiture (See Gilbertsons Safe Paints and Finishes)
- 97. Gaco Western LLC, 18700 Southcenter Parkway, Tukwila, WA, 98188
- 98. Gardner-Gibson, 2457 E 30th St, Vernon, CA, 90058
- 99. Gateway Paint and Chemical Company, 2929 Smallman St, Pittsburgh, PA, 15201
- 100. GDB International, Inc, One Home News Row, New Brunswick, NJ, 08901
- 101. Gemini Coatings, Inc (See Gemini Industries, Inc)
- 102. Gemini Industries, Inc, 421 SE 27th St, El Reno, OK, 73036

# paint care°

### Registered Manufacturers

California Paint Stewardship Program as of 7/1/2018 ♦ Page 4 of 7

- 103. General Finishes, 2462 Corporate Cir, East Troy, WI, 53120
- 104. Gilbertsons Safe Paints and Finishes, 5551 Castle Dr, Huntington Beach, CA, 92649
- 105. Golden Artist Colors, Inc, 188 Bell Rd, New Berlin, NY, 13411
- 106. Great Walls Supply, Inc., 4230 Barringer Dr., Charlotte, NC., 28217
- 107. GreenCycle Paint, Inc, 7531 San Leandro St, Oakland, CA, 94621
- 108. H Behlen & Bro (See RPM Wood Finishes Group, Inc)
- 109. Harrison Paint Company, 1329 Harrison Ave SW, Canton, OH, 44706-1521
- 110. Heartwood Corp (See Timber Pro Coatings)
- 111. Heirloom Traditions Paint, 4030 S Preston Hwy, Shepherdsville, KY, 40165
- 112. Henry Company LLC, 189 E Main St, Klamath Falls, OR, 97601
- 113. Hill Brothers Chemical Co, 1675 N Main St, Orange City, CA, 92867
- 114. Hocking International Laboratories, Inc, PO Box 2121, Rancho Santa Fe, CA, 92067
- 115. Homax Group Inc, The, 8015 E Pleasant Vallery Rd, Independence, OH, 44131
- 116. Imperial Paint Company, 2526 NW Yeon Ave, Portland, OR, 97210
- 117. Imperial Paints LLC, PO Box 489, Fairforest, SC, 29336
- 118. Inksolutions LLC, 5928 S Garfield Ave, Commerce, CA, 90040
- 119. Insl-X Products (See Complementary Coatings Corp)
- 120. James Edward Muldown, Inc, 11278 Los Alamitos, Los Alamitos, CA, 90720
- 121. Janeway Bennett Paint Inc, 4620 Easton Dr, Bakersfield, CA, 93309
- 122. JDP LLC, 215 S Pacific St Suite 111, San Marcos, CA, 92078
- 123. JEM Industrial Coatings (See James Edward Muldown, Inc)
- 124. Jet Coatings, Inc. 1531 Esperanza St, Los Angeles, CA, 90023
- 125. Kelly Moore Paint Company, Inc, 987 Commercial St, San Carlos, CA, 94070
- 126. Kop-Coat, Inc, 436 Seventh Ave, Pittsburgh, PA, 15219
- 127. Landzettel & Sons, 17-12 River Rd, Fair Lawn, NJ, 07410
- 128. Laticrete International, Inc, 1 Laticrete Park North, Bethany, CT, 06524
- 129. Lauzon Distinctive Hardwood Flooring, 2101 cote des Cascades, Papineauville, QC, J0V1R0, Canada
- 130. Lawnlift (See JDP LLC)
- 131. Life Paint Company, 12927 Sunshine Ave PO Box 2488, Santa Fe Springs, CA, 90670
- 132. Loop Recycled Products Inc, 940 Chippawa Creek Rd, Niagara Falls, Ontario, L2E6S5, Canada
- 133. Lullaby Paints (See Imperial Paints LLC)
- 134. Mad Dog Paint Products, Inc, 309 Plum St N, Northfield, MN, 55057
- 135. Masterchem Industries LLC, 3135 Old Hwy M, Imperial, MO, 63052
- 136. Meoded Paint & Decoration, 6314 Santa Monica, Los Angeles, CA, 90038

# point care°

### Registered Manufacturers

California Paint Stewardship Program as of 7/1/2018 ◆ Page 5 of 7

- 137. Meoded Paints and Plasters (See Meoded Paint & Decoration)
- 138. Messmer's Inc, 9500 Hawley Park Rd PO Box 8, West Jordan, UT, 84081
- 139. Mia Colore (See Pure & Original)
- 140. Mikel and Company (See TriSealUSA, LLC)
- 141. Miller Paint Company, Inc, 12812 NE Whitaker Way, Portland, OR, 97230
- 142. Modern Masters, Inc, 9380 San Fernando Rd, Sun Valley, CA, 91352
- 143. Momentive Performance Materials, 260 Hudson River Rd, Waterford, NY, 12188-1921
- 144. Monopole, Inc, 4661 Alger St, Los Angeles, CA, 90039
- 145. Mylands, PO Box 1166, Collierville, TN, 38027
- 146. NCH Corporation, PO Box 152170, Irving, TX, 75015
- 147. New Image Coatings, LLC, 150 Dow St, Manchester, NH, 03101
- 148. Niles Manufacturing, Inc, 1950 Dr Martin Luther King Jr Pkwy, Chico, CA, 95928
- 149. Old Masters, 303 19th St SE, Orange City, IA, 51041
- 150. Old Town Paints LLC, 9277 Bendel Pl Ste 255, Elk Grove, CA, 95624
- 151. Olivetti Organic Finishes, PO Box 460362, San Francisco, CA, 94116
- 152. One Time (See Bond Distributing, Ltd)
- 153. Osmo Holz und Color GmBH &CoKG/ Osmo NA, 4121 1st Ave S, Seattle, WA, 98134
- 154. Osmo USA (See Osmo Holz und Color GmBH &CoKG/ Osmo NA)
- 155. PCI Acquisition, LLC, 1940 E Traffic Way, Springfield, MO, 65802
- 156. Penofin (See Performance Coatings, Inc.)
- 157. Performance Coatings, Inc, 920 E 14th Ave Ste 201, Kansas City, MO, 64116
- 158. Perma-Chink Systems, Inc., 17635 NE 67th Ct, Redmond, WA, 98052
- 159. Pioneer Paint Company (See Janeway Bennett Paint Inc)
- 160. Ponderosa Paint Co, Inc, 3663 N Clovis Ave, Fresno, CA, 93727
- 161. PPG Architectural Finishes, Inc, 151 Colfax St, Springdale, PA, 15144
- 162. Precision Coatings (See PCI Acquisition, LLC)
- 163. Premier Finishes Inc, PO Box 3146, Oregon City, OR, 97045
- 164. Preserva Products, Ltd, 12860 Earhart Ave, Auburn, CA, 95602
- 165. ProCoat Products, Inc, 260 Centre St Ste D, Holbrook, MA, 02343
- 166. Proof Coatings, PO Box 10188, Newport Beach, CA, 92658
- 167. Protek Paint LTD, 335 Horner Ave, Toronto, Ontario, M8W 1Z6, Canada
- 168. Pure & Original, Overstag 20, Lelystad, Flevopolder, 8221 RG, Netherlands
- 169. Quest Construction Products (See United Coatings and Hydro-Stop) 170
- 170. Quikrete, 3490 Piedmont Rd Ste 1300 Attn: Tax Department, Atlanta, GA, 30305

# paint care\*

### Registered Manufacturers

California Paint Stewardship Program as of 7/1/2018 ◆ Page 6 of 7

- 171. R-Crete Inc, 5 Windflower, Coto De Caza, CA, 92679
- 172. Rainguard International (See Weatherman Products, Inc)
- 173. Ready Seal, Inc, 1440 S State Hwy 121, Suite 3, Lewisville, TX, 75067
- 174. Richard's Paint Manufacturing Co Inc, 200 Paint St, Rockledge, FL, 32955
- 175. Robson Enterprises, Inc (See Tried and True Wood Finishes)
- 176. Rockwood Pigments NA, Inc, 3700 E Olympic Blvd, Los Angeles, CA, 90023
- 177. Rodda Paint Company, 6107 N Marine Dr, Portland, OR, 97203
- 178. Roman Decorating Products, LLC, 824 State St, Calumet City, IL, 60409
- 179. RPM Wood Finishes Group, Inc, 22 S Center St PO Box 22000, Hickory, NC, 28603
- 180. Rudd Company, Inc, 1141 NW 50th St, Seattle, WA, 98107
- 181. Rust-Oleum Corporation, 11 Hawthorne Pkwy, Vernon Hills, IL, 60061
- 182. S Vann Inc, 2941 W MacArthur Ste 138, Santa Ana, CA, 92704
- 183. SamaN, 1235 Rue de Lacadie, Victoriaville, Quebec, G6T 1W4, Canada
- 184. Sansin Corporation, The, 111 Macnab St, Strathroy, ON, N7G4J6, Canada
- 185. Sashco, Inc, 10300 E 107th Place, Brighton, CO, 80601
- 186. SaverSystems, Inc, 800 S 7th St, Richmond, IN, 47374
- 187. Scotch Paint Corporation, 555 W 189th St, Gardena, CA, 90248
- 188. Seal-Krete (See Convenience Products)
- 189. Seguoia Paint Co, 711 E 19th St, Bakersfield, CA, 93305
- 190. Seymour of Sycamore, 917 Crosby Ave, Sycamore, IL, 60178
- 191. Sheffield Bronze Paint Corp, 17814 S Waterloo Rd, Cleveland, OH, 44119
- 192. Sherwin-Williams, 101 Prospect Ave NW, Cleveland, OH, 44115
- 193. Sika Corporation, 201 Polito Ave, Lyndhurst, NJ, 07071
- 194. Simpson Coatings Group Inc, 111 S Maple Ave, South San Francisco, CA, 94080
- 195. Sinak Corporation, 1949 W Walnut Ave, San Diego, CA, 92101
- 196. Skybryte Company, 3125 Perkins Ave, Cleveland, OH, 44114
- 197. Smith Paint Products, 2200 Paxton St, Harrisburg, PA, 17111
- 198. Somay Products, Inc, 4301 NW 35th Ave, Miami, Fl, 33142
- 199. Southern Diversified Products, LLC, 320 McLain St, Bedford Hills, NY, 10507
- 200. Starco Group, The, 3137 e 26th St, Vernon, CA, 90058
- 201. Sto Corp, 3800 Camp Creek Pkwy SW, Atlanta, GA, 30331
- 202. Structures Wood Care, Inc, PO Box 599, Nisswa, MN, 56468
- 203. Sun Frog Products, Inc, 1980 Willamette Falls Dr Ste 120, West Linn, OR, 97068
- 204. Sunnyside Corporation, 225 Carpenter Ave, Wheeling, IL, 60090

# paint care\*

### Registered Manufacturers

California Paint Stewardship Program as of 7/1/2018 ◆ Page 7 of 7

- 205. Surtec, Inc, 1880 N MacArthur Dr, Tracy, CA, 95376
- 206. Sutherland Welles Ltd, 5575 Rte 100 N PO Box 180, North Hyde Park, VT, 05665
- 207. Sydney Harbour Paint Company, 1520 Cotner Ave, Los Angeles, CA, 90025
- 208. Synta, Inc, 675 Park N Blvd Ste 120, Clarkston, Ga, 30021
- 209. TexSton Industries Inc, 8025 Deering Ave, Canoga Park, CA, 91304
- 210. Texton (See TexSton Industries Inc)
- 211. Textured Coatings of America, Inc, 5950 S Avalon Blvd, Los Angeles, CA, 90003
- 212. Texturline Decorative Products (See Protek Paint LTD)
- 213. Tibbetts Newport Corp, 1640 S Vermont Ave, Los Angeles, CA, 90006
- 214. Timber Pro Coatings, 2232 E Burnside Ave, Portland, OR, 97214
- 215. Tried and True Wood Finishes, 14 Prospect St, Trumansburg, NY, 14886
- 216. TriSealUSA, LLC, 1600 Stethern Ferry, Johns Creek, GA, 30022
- 217. True Value Manufacturing Company, 8600 W Bryn Mawr Ave, Chicago, IL, 60631
- 218. United Coatings and Hydro-Stop, 1465 Pipefitter St, North Charleston, SC, 29405
- 219. United Gilsonite Laboratories (UGL), 19011 E Cataldo, Spokane Valley, WA, 99016
- 220. United States Gypsum Company, 550 W Adams St, Chicago, IL, 60661
- 221. Valspar Corporation, 8725 W Higgins Rd, Chicago, IL, 60631
- 222. Van Sickle Paint Mfg, 5700 NW 38th St, Lincoln, NE, 68501
- 223. Vanex, Inc, 1700 S Shawnee St PO Box 987, Mt Vernon, IL, 62864
- 224. Vermont Natural Coatings, Inc, PO Box 512 180 Junction Rd, Hardwick, VT, 05843
- 225. Visions Paint Recycling (See Visions Recycling Inc)
- 226. Visions Recycling Inc, 4481 Kilzer Ave, McClellan, CA, 95652
- 227. Vista Paint Corporation, 2020 E Orangethorpe Ave, Fullerton, CA, 92831
- 228. Vogel Paint, Inc, P O Box 380, Orange City, IA, 51041
- 229. Ware Products LLC, 505 Cave Rd, Nashville, TN, 37210
- 230. Waterlox Coatings Corporation, 9808 Meech Ave, Cleveland, OH, 44105
- 231. Weatherman Products, Inc, 902 W 18th St, Costa Mesa, CA, 92627
- 232. Westpac Materials, 341 W Meats Ave Attn: Todd Landreth, Orange, CA, 92865
- 233. Wood Iron Wood Finishes, Inc, 10475 Irma Dr, Unit 7, Northglenn, CO, 80233
- 234. Wood Kote Products Inc, 8000 NE 14th Place, Portland, OR, 97211
- 235. XIM Products Inc, 1169 Bassett Rd, Westlake, OH, 44145
- 236. Yenkin-Majestic Paint Corp, 1920 Leonard Ave PO Box 369004, Columbus, OH, 43219
- 237. Yolo Colorhouse LLC, 519 NE Hancock, Portland, OR, 97212

Appendix Section F

# PAINTCARE CALIFORNIA FY2018 - URBANIZED AREAS AND PERFORMANCE AGAINST DENSITY COVERAGE TARGETS - PAGE 1 Yes = New area meeting target this year

			Year	Round Sites On	ıly	Year Round	d and Supplemer	ntal Sites
		Target	Meeting	Participating		Meeting	Participating	
Urbanized Area	Population	No. of Sites	Target	No. of Sites	Shortfall	Target	No. of Sites	Shortfall
Antioch	278,712	5	Yes	5		Yes	6	
Arroyo Grande-Grover Beach	54,906	1	Yes	4		Yes	4	
Bakersfield	526,075	10	No	7	3	No	7	3
Camarillo	72,883	1	Yes	3		Yes	3	
Chico	101,591	2	Yes	5		Yes	5	
Concord	390,650	7	Yes	13		Yes	13	
Concord	236,795	4	Yes	5		Yes	7	
Davis	73,680	1	Yes	1		Yes	1	
Delano	54,542	1	No	0	1	No	0	1
El Centro-Calexico	108,398	2	Yes	2		Yes	2	
El Paso de Robles-Atascadero	69,384	1	Yes	10		Yes	10	
Fairfield	135,019	2	Yes	3		Yes	3	
Fresno	661,284	13	No	12	1	Yes	13	
Gilroy-Morgan Hill	103,176	2	Yes	5		Yes	5	
Hanford	89,846	1	Yes	1		Yes	2	
Hemet	166,197	3	No	2	1	Yes	3	
Indio-Cathedral City	350,709	7	Yes	12		Yes	15	
Lancaster-Palmdale	343,025	6	Yes	6		Yes	7	
Livermore	82,550	1	Yes	3		Yes	3	
Lodi	71,072	1	Yes	1		Yes	2	
Lompoc	53,002	1	Yes	2		Yes	2	
LOS ANGELES-LONG BEACH-ANAHEIM								
Gateway Communities	1,700,138	34	No	21	13	Yes	38	
Metro	1,855,006	37	No	8	29	No	16	21
Orange County North	2,442,338	48	No	47	1	Yes	50	
San Fernando Valley East	1,157,483	23	No	15	8	Yes	23	
San Fernando Valley West	647,768	12	No	11	1	Yes	12	
South Bay	1,026,980	20	No	14	6	Yes	25	
Westside	999,134	19	Yes	21		Yes	25	
Ontario	609,673	12	Yes	15		Yes	16	
West San Gabriel Valley	941,593	18	No	11	7	Yes	26	
East San Gabriel Valley	942,439	18	No	13	5	Yes	25	

# PAINTCARE CALIFORNIA FY2018 - URBANIZED AREAS AND PERFORMANCE AGAINST DENSITY COVERAGE TARGETS - PAGE 2 Yes = New area meeting target this year

Madera 79,905 1 Yes 1 Yes 1 Manteca 86,516 1 Yes 3 Yes 3 Merced 139,487 2 Yes 2 Yes 2 Yes 2 Yes 2 Mission Viejo-Lake Forest-San Clemente 587,673 11 Yes 12 Yes 14 Modesto 361,513 7 Yes 10 Yes 16 Murrieta-Temecula-Menifee 448,890 8 No 6 2 Yes 9 Mapa 87,969 1 Yes 4 Yes 4 Yes 4 Yes 4 Yes 4 Yes 7 Yes 8 Yedding 122,727 2 Yes 8 Yes 8 Yes 8 Yes 8 Yes 8 Yes 8 Yes 9 No 20 19 No 24 15 Sacramento 1,739,141 34 Yes 39 Yes 41 Salinas 193,550 3 Yes 5 Yes 6 SAN DIEGO SCANDING TO THE TOWN TOWN TOWN TOWN TOWN TOWN TOWN TOWN				Year Round Sites Only			Year Round and Supplemental Sites		
Madera 79,905 1 Yes 1 Yes 1 Manteca 86,516 1 Yes 3 Yes 3 Merced 139,487 2 Yes 2 Yes 2 Yes 2 Yes 2 Mission Viejo-Lake Forest-San Clemente 587,673 11 Yes 12 Yes 14 Modesto 361,513 7 Yes 10 Yes 16 Murrieta-Temecula-Menifee 448,890 8 No 6 2 Yes 9 Mapa 87,969 1 Yes 4 Yes 4 Yes 4 Yes 4 Yes 4 Yes 7 Yes 8 Yedding 122,727 2 Yes 8 Yes 8 Yes 8 Yes 8 Yes 8 Yes 8 Yes 9 No 20 19 No 24 15 Sacramento 1,739,141 34 Yes 39 Yes 41 Salinas 193,550 3 Yes 5 Yes 6 SAN DIEGO SCANDING TO THE TOWN TOWN TOWN TOWN TOWN TOWN TOWN TOWN			Target	Meeting	Participating		Meeting	Participating	
Manteca         86,516         1         Yes         3         Yes         3           Merced         139,487         2         Yes         2         Yes         2           Mission Viejo-Lake Forest-San Clemente         587,673         11         Yes         12         Yes         14           Modesto         361,513         7         Yes         10         Yes         16           Murrieta-Temecula-Menifee         448,890         8         No         6         2         Yes         9           Napa         87,969         1         Yes         4         Yes         4           Dorard         371,007         7         Yes         7         Yes         4           Dorard         371,007         7         Yes         7         Yes         4           Dorard         68,026         1         Yes         4         Yes         4           Poterville         72,093         1         Yes         1         Yes         2           Redding         12,272         2         Yes         8         Yes         8           Riverside-San Bernardino         1,950,716         39         No         20<	Urbanized Area	Population	No. of Sites	Target	No. of Sites	Shortfall	Target	No. of Sites	Shortfall
Manteca         86,516         1         Yes         3         Yes         3           Merced         139,487         2         Yes         2         Yes         2           Mission Viejo-Lake Forest-San Clemente         587,673         11         Yes         12         Yes         14           Modesto         361,513         7         Yes         10         Yes         16           Murrieta-Temecula-Menifee         448,890         8         No         6         2         Yes         9           Napa         87,969         1         Yes         4         Yes         4           Dorard         371,007         7         Yes         7         Yes         4           Dorard         371,007         7         Yes         7         Yes         4           Dorard         68,026         1         Yes         4         Yes         4           Poterville         72,093         1         Yes         1         Yes         2           Redding         12,272         2         Yes         8         Yes         8           Riverside-San Bernardino         1,950,716         39         No         20<									
Merced         139,487         2         Yes         2         Yes         1           Mission Viejo-Lake Forest-San Clemente         587,673         11         Yes         12         Yes         14           Modesto         361,513         7         Yes         10         Yes         16           Murrieta-Temecula-Menifee         448,890         8         No         6         2         Yes         9           Napa         87,969         1         Yes         4         Yes         4           Oxnard         371,007         7         Yes         7         Yes         7           Petaluma         68,026         1         Yes         4         Yes         4           Porterville         72,093         1         Yes         1         Yes         2           Redding         122,727         2         Yes         8         Yes         8           Riverside-San Bernardino         1,950,716         39         No         20         19         No         24         15           Sacramento         1,739,141         34         Yes         39         Yes         41         15           Saininas	Madera		1		1			1	
Wission Viejo-Lake Forest-San Clemente         587,673         11         Yes         12         Yes         14           Modesto         361,513         7         Yes         10         Yes         16           Murrieta-Temecula-Menifee         448,890         8         No         6         2         Yes         9           Vapa         87,969         1         Yes         4         Yes         4           Oxnard         371,007         7         Yes         7         Yes         7           Petaluma         68,026         1         Yes         4         Yes         4           Orterville         72,093         1         Yes         1         Yes         2           Redding         122,727         2         Yes         8         Yes         8           Riverside-San Bernardino         1,950,716         39         No         20         19         No         24         15           Sacaramento         1,739,141         34         Yes         39         Yes         41         33         3         Yes         5         Yes         6         34         34         39         Yes         7         Yes </td <td>Manteca</td> <td></td> <td>·</td> <td></td> <td></td> <td></td> <td></td> <td>-</td> <td></td>	Manteca		·					-	
Modesto         361,513         7         Yes         10         Yes         16           Murrieta-Temecula-Menifee         448,890         8         No         6         2         Yes         9           Napa         87,969         1         Yes         4         Yes         4           Oxnard         371,007         7         Yes         7         Yes         7           Petaluma         68,026         1         Yes         4         Yes         4           Porterville         72,093         1         Yes         1         Yes         2           Redding         122,727         2         Yes         8         Yes         8           Riverside-San Bernardino         1,950,716         39         No         20         19         No         24         15           Sacramento         1,739,141         34         Yes         39         Yes         41           Salinas         193,550         3         Yes         5         Yes         6           SAN DIEGO         Central, East and South Suburban         1,456,328         29         No         20         9         No         22         7	Merced	139,487	2	Yes	2		Yes	2	
Murrieta-Temecula-Menifee         448,890         8         No         6         2         Yes         9           Napa         87,969         1         Yes         4         Yes         4           Oxnard         371,007         7         Yes         7         Yes         7           Petaluma         68,026         1         Yes         4         Yes         4           Porterville         72,093         1         Yes         1         Yes         2           Redding         122,727         2         Yes         8         Yes         8           Riverside-San Bernardino         1,950,716         39         No         20         19         No         24         15           Sacramento         1,739,141         34         Yes         39         Yes         41         15           Sacramento         1,739,141         34         Yes         39         Yes         41         15           San Francisco         Central, East and South Suburban         1,456,328         29         No         20         9         No         22         7           North County         787,960         15         Yes	Mission Viejo-Lake Forest-San Clemente	587,673		Yes	12		Yes		
Napa   87,969   1   Yes   4   Yes   4   Yes   4   Yes   4   Yes   4   Yes   7   Yes   8   Yes   9   Yes   1   Yes	Modesto	361,513	7	Yes	10		Yes	16	
Damard   371,007   7   Yes   7   Yes   7   Yes   7   Petaluma   68,026   1   Yes   4   Yes   4   Porterville   72,093   1   Yes   1   Yes   2   Petaluma   72,093   1   Yes   8   Petaluma   72,093   1   Yes   39   Petaluma   72,093   1   Yes   39   Petaluma   72,093   1   Yes   39   Petaluma   72,093   1   Yes   5   Yes   6   Petaluma   72,093   1   Yes   1   Y	Murrieta-Temecula-Menifee	448,890	8	No	6	2	Yes	9	
Detaluma   68,026	Napa	87,969	1	Yes	4		Yes	4	
Porterville 72,093 1 Yes 1 Yes 2 Redding 122,727 2 Yes 8 Yes 8 Riverside-San Bernardino 1,950,716 39 No 20 19 No 24 15 Sacramento 1,739,141 34 Yes 39 Yes 41 Salinas 193,550 3 Yes 5 Yes 6  SAN DIEGO  Central, East and South Suburban 1,456,328 29 No 20 9 No 22 7 North City 732,138 14 Yes 19 Yes 21 North County 787,960 15 Yes 16 Yes 19  SAN FRANCISCO-OAKLAND  East Bay North 1,044,376 20 No 18 2 Yes 26 East Bay South 531,100 10 No 8 2 No 9 1 Marin County 241,780 4 Yes 10 Yes 10 San Francisco 806,166 16 Yes 23 Yes 23 San Mateo 695,308 13 Yes 45 Yes 52 San Jose 1,674,435 33 Yes 45 Yes 52 San Luis Obispo 61,385 1 Yes 6 Yes 6 Santa Barbara 200,529 4 Yes 9 Yes 10	Oxnard	371,007	7	Yes	7		Yes	7	
Redding	Petaluma	68,026	1	Yes	4		Yes	4	
Riverside-San Bernardino	Porterville	72,093	1	Yes	1		Yes	2	
Sacramento	Redding	122,727	2	Yes	8		Yes	8	
SAN DIEGO  Central, East and South Suburban  1,456,328  29  No  No  20  9  No  22  7  North City  732,138  14  Yes  19  Yes  21  North County  787,960  15  Yes  16  SAN FRANCISCO-OAKLAND  East Bay North  1,044,376  20  No  88  2  No  9  1  1  1  1  1  1  1  1  1  1  1  1	Riverside-San Bernardino	1,950,716	39	No	20	19	No	24	15
SAN DIEGO  Central, East and South Suburban  1,456,328  29  No  North City  732,138  14  Yes  19  Yes  21  North County  787,960  15  Yes  16  Yes  19  SAN FRANCISCO-OAKLAND  East Bay North  1,044,876  20  No  18  2  Yes  26  East Bay South  531,100  No  8  2  No  9  1  Marin County  241,780  4  Yes  10  Yes  10  San Francisco  806,166  16  Yes  23  Yes  23  Yes  23  San Mateo  1,674,435  33  Yes  45  Yes  52  San Luis Obispo  61,385  1  Yes  9  Yes  10	Sacramento	1,739,141	34	Yes	39		Yes	41	
Central, East and South Suburban         1,456,328         29         No         20         9         No         22         7           North City         732,138         14         Yes         19         Yes         21           North County         787,960         15         Yes         16         Yes         19           SAN FRANCISCO-OAKLAND         SAN FRANCISCO-OAKLAND           East Bay North         1,044,376         20         No         18         2         Yes         26           East Bay South         531,100         10         No         8         2         No         9         1           Marin County         241,780         4         Yes         10         Yes         10           San Francisco         806,166         16         Yes         23         Yes         23           San Mateo         695,308         13         Yes         26         Yes         33           San Luis Obispo         61,385         1         Yes         6         Yes         6           Santa Barbara         200,529         4         Yes         9         Yes         10	Salinas	193,550	3	Yes	5		Yes	6	
Central, East and South Suburban         1,456,328         29         No         20         9         No         22         7           North City         732,138         14         Yes         19         Yes         21           North County         787,960         15         Yes         16         Yes         19           SAN FRANCISCO-OAKLAND         SAN FRANCISCO-OAKLAND           East Bay North         1,044,376         20         No         18         2         Yes         26           East Bay South         531,100         10         No         8         2         No         9         1           Marin County         241,780         4         Yes         10         Yes         10           San Francisco         806,166         16         Yes         23         Yes         23           San Mateo         695,308         13         Yes         26         Yes         33           San Luis Obispo         61,385         1         Yes         6         Yes         6           Santa Barbara         200,529         4         Yes         9         Yes         10									
North City         732,138         14         Yes         19         Yes         21           North County         787,960         15         Yes         16         Yes         19           SAN FRANCISCO-OAKLAND         East Bay North         1,044,376         20         No         18         2         Yes         26           East Bay South         531,100         10         No         8         2         No         9         1           Marin County         241,780         4         Yes         10         Yes         10           San Francisco         806,166         16         Yes         23         Yes         23           San Mateo         695,308         13         Yes         26         Yes         33           San Jose         1,674,435         33         Yes         45         Yes         52           San Luis Obispo         61,385         1         Yes         6         Yes         6           Santa Barbara         200,529         4         Yes         9         Yes         10	SAN DIEGO								
North County         787,960         15         Yes         16         Yes         19           SAN FRANCISCO-OAKLAND           East Bay North         1,044,376         20         No         18         2         Yes         26           East Bay South         531,100         10         No         8         2         No         9         1           Marin County         241,780         4         Yes         10         Yes         10           San Francisco         806,166         16         Yes         23         Yes         23           San Mateo         695,308         13         Yes         26         Yes         33           San Jose         1,674,435         33         Yes         45         Yes         52           San Luis Obispo         61,385         1         Yes         6         Yes         6           Santa Barbara         200,529         4         Yes         9         Yes         10	Central, East and South Suburban	1,456,328	29	No	20	9	No	22	7
SAN FRANCISCO-OAKLAND  East Bay North  East Bay South  531,100  Mo  8  2  No  9  1  Marin County  San Francisco  806,166  616  Yes  23  Yes  23  Yes  23  San Mateo  San Jose  1,674,435  33  Yes  45  Yes  6  San Luis Obispo  61,385  1  Yes  9  Yes  10	North City	732,138	14	Yes	19		Yes	21	
East Bay North       1,044,376       20       No       18       2       Yes       26         East Bay South       531,100       10       No       8       2       No       9       1         Marin County       241,780       4       Yes       10       Yes       10         San Francisco       806,166       16       Yes       23       Yes       23         San Mateo       695,308       13       Yes       26       Yes       33         San Jose       1,674,435       33       Yes       45       Yes       52         San Luis Obispo       61,385       1       Yes       6       Yes       6         Santa Barbara       200,529       4       Yes       9       Yes       10	North County	787,960	15	Yes	16		Yes	19	
East Bay North       1,044,376       20       No       18       2       Yes       26         East Bay South       531,100       10       No       8       2       No       9       1         Marin County       241,780       4       Yes       10       Yes       10         San Francisco       806,166       16       Yes       23       Yes       23         San Mateo       695,308       13       Yes       26       Yes       33         San Jose       1,674,435       33       Yes       45       Yes       52         San Luis Obispo       61,385       1       Yes       6       Yes       6         Santa Barbara       200,529       4       Yes       9       Yes       10									
East Bay South       531,100       10       No       8       2       No       9       1         Marin County       241,780       4       Yes       10       Yes       10         San Francisco       806,166       16       Yes       23       Yes       23         San Mateo       695,308       13       Yes       26       Yes       33         San Jose       1,674,435       33       Yes       45       Yes       52         San Luis Obispo       61,385       1       Yes       6       Yes       6         Santa Barbara       200,529       4       Yes       9       Yes       10	SAN FRANCISCO-OAKLAND								
Marin County         241,780         4         Yes         10         Yes         10           San Francisco         806,166         16         Yes         23         Yes         23           San Mateo         695,308         13         Yes         26         Yes         33           San Jose         1,674,435         33         Yes         45         Yes         52           San Luis Obispo         61,385         1         Yes         6         Yes         6           Santa Barbara         200,529         4         Yes         9         Yes         10	East Bay North	1,044,376	20	No	18	2	Yes	26	
San Francisco       806,166       16       Yes       23       Yes       23         San Mateo       695,308       13       Yes       26       Yes       33         San Jose       1,674,435       33       Yes       45       Yes       52         San Luis Obispo       61,385       1       Yes       6       Yes       6         Santa Barbara       200,529       4       Yes       9       Yes       10	East Bay South	531,100	10	No	8	2	No	9	1
San Mateo       695,308       13       Yes       26       Yes       33         San Jose       1,674,435       33       Yes       45       Yes       52         San Luis Obispo       61,385       1       Yes       6       Yes       6         Santa Barbara       200,529       4       Yes       9       Yes       10		241,780	4	Yes	10		Yes	10	
San Jose       1,674,435       33       Yes       45       Yes       52         San Luis Obispo       61,385       1       Yes       6       Yes       6         Santa Barbara       200,529       4       Yes       9       Yes       10	San Francisco	806,166	16	Yes	23		Yes	23	
San Luis Obispo       61,385       1       Yes       6       Yes       6         Santa Barbara       200,529       4       Yes       9       Yes       10	San Mateo	695,308	13	Yes	26		Yes	33	
San Luis Obispo       61,385       1       Yes       6       Yes       6         Santa Barbara       200,529       4       Yes       9       Yes       10									
Santa Barbara 200,529 4 Yes 9 Yes 10	San Jose	1,674,435	33	Yes	45		Yes	52	
Santa Barbara 200,529 4 Yes 9 Yes 10	San Luis Obispo	61,385	1	Yes	6		Yes	6	
Panta Clarita 263 447 5 No. 3 2 Voc. 6	Santa Barbara	200,529	4	Yes	9		Yes	10	
parita Giarita 200,447 J INO 3 Z 165 0	Santa Clarita	263,447	5	No	3	2	Yes	6	

# PAINTCARE CALIFORNIA FY2018 - URBANIZED AREAS AND PERFORMANCE AGAINST DENSITY COVERAGE TARGETS - PAGE 3 Yes = New area meeting target this year

			Year Round Sites Only		Year Round and Supplemental		ntal Sites	
		Target	Meeting	Participating		Meeting	Participating	
Urbanized Area	Population	No. of Sites	Target	No. of Sites	Shortfall	Target	No. of Sites	Shortfall
Santa Cruz	175,380	3	Yes	5		Yes	5	
Santa Maria	131,102	2	Yes	4		Yes	4	
Santa Rosa	323,201	6	Yes	12		Yes	12	
Seaside-Monterey	116,786	2	Yes	4		Yes	6	
Simi Valley	126,788	2	Yes	3		Yes	3	
Stockton	375,171	7	Yes	11		Yes	12	
Thousand Oaks	220,090	4	Yes	6		Yes	6	
Tracy	88,650	1	Yes	3		Yes	5	
Turlock	102,406	2	Yes	2		Yes	3	
Vacaville	95,363	1	Yes	3		Yes	3	
Vallejo	165,754	3	Yes	3		Yes	3	
Victorville-Hesperia	333,745	6	Yes	6		Yes	6	
Visalia	223,449	4	No	3	1	No	3	1
Watsonville	79,363	1	Yes	3		Yes	4	
Woodland	55,854	1	Yes	2		Yes	2	
Yuba City	119,620	2	Yes	3		Yes	3	