

California Paint Stewardship Program 2022 Annual Report


Submitted To

Rachel Machi Wagoner Director California Department of Resource, Recovery and Recycling (CalRecycle) 1001 I St., Sacramento, CA 95814

Submitted By

Terri Marsman, California Program Manager (209) 404-8625, tmarsman@paint.org

PaintCare Inc. 901 New York Ave NW, Washington, DC 20001 (855) 724-6809 May 15, 2023



Contents

Executive	Sun	nmary	4
	Cal	ifornia Paint Stewardship Law	4
	Pro	gram Highlights	4
	Pro	gram Plan and Annual Report	6
	Par	ticipating Manufacturers	6
Section 1.	Pai	nt Collection and Transportation	7
	A.	Drop-Off Sites and Services	7
	В.	Convenience Criteria	10
	C.	Paint Collection Procedures	16
	D.	Paint Transportation	17
Section 2.	Pai	nt Collection Volume and Processing Methods	18
	A.	Collection Volume and Recovery Rate	19
	В.	Paint Processing Methods and Volume	19
	C.	Latex Paint Processing Methods and Processors	20
	D.	Oil-Based Paint Processing Methods and Processors	21
	E.	Paint Collection Volume by Site Type or Service	22
	F.	Container Recycling	22
Section 3.	Ind	ependent Audit and Financial Summary	23
	A.	Independent Financial Audit	24
	В.	Financial Summary and Discussion	25
		B1. Revenue and Expense CategoriesB2. Financial Summary	25 26
	C.	Reserves	27
	D.	Evaluation of the Program's Funding Mechanism	27
	E.	Three-Year Projections	28
	F.	End-of-Life Materials Management Costs	30

Section	4. Co	mmunications	31
	A.	Outreach Activities	31
		A1. Introduction	31
		A2. Point of Sale Print Materials A3. Fact Sheets	33 33
		A4. Website	34
		A5. Translations	35
		A6. Signs for Drop-Off Sites	35
		A7. Press Coverage	36
		A8. Digital Advertising A9. Streaming Audio	36 38
		A10. Social Media	38
		A11. Video	40
		A12. Radio	41
		A13. Print Advertising	41
		A14. Joint Outreach A15. Face-to-Face	42 43
	_		
	В.	Awareness Survey	43
Section	5. 20	23 and Future	45
	A.	Personnel	45
	В.	Operations	45
	C.	Communications	45
	D.	Special Projects	45
Maps			
	Ye	ar-Round Drop-Off Sites	12
	Su	pplemental Drop-Off Sites	13
	Ye	ar-Round and Supplemental Drop-Off Sites	14
	Laı	rge Volume Pickup Sites	15
Append	lices		
	A.	Drop-Off Sites and Services	
	В.	Independent Financial Audit	
	C.	Samples of Outreach Materials	
	D.	Awareness Survey	
	E.	PaintCare Drop-Off Site Guidelines	
	F.	Registered Manufacturers	

Executive Summary

Annual Report Regulatory Citation

California Code of Regulations, Title 14. Division 7. Chapter 11. Article 2. Architectural Paint Recovery Program, Section 18954. Annual Report Compliance Criteria requires PaintCare to submit an annual report that includes, in relevant part:

- (1) Contact information. Identify the manufacturer or stewardship organization responsible for the annual report submittal. Stewardship organizations shall include an updated list of participating manufacturers and any updates to their respective contact information per § 18952(a)(2).
- (2) Executive Summary. The purpose of the Executive Summary is to provide a broad understanding of the manufacturer or stewardship organization's program as a whole and to put into context the data and information that will follow. Provide a brief description of the manufacturer or stewardship organization's architectural paint recovery efforts during the reporting period pursuant to PRC § 48705(a). This may include anticipated steps, if needed, to improve performance and a description of challenges encountered during the reporting period and how they will be addressed. This may also include a description of paint container management and market development activities if the manufacturer or stewardship organization has chosen to engage in those activities.

CALIFORNIA PAINT STEWARDSHIP LAW

PaintCare is the representative stewardship organization for the California Paint Stewardship Program codified in California Public Resources Code (PRC), Division 30. Part 7. Chapter 5. Architectural Paint Recovery Program and California Code of Regulations, Title 14. Division 7. Chapter 11. Article 2. Architectural Paint Recovery Program. The California program began in October 2012.

The broad goals of the program are for paint manufacturers to implement and manage the finances of a statewide paint stewardship program to reduce the generation of postconsumer paint, promote using up leftover paint, and facilitate the recycling and proper disposal of unwanted postconsumer paint. The program aims to increase opportunities to properly manage leftover paint, offer cost-saving opportunities to local governments, and manage the paint collected in an environmentally and economically sound manner.

PROGRAM HIGHLIGHTS

Drop-Off Sites. The program had 853 year-round paint drop-off sites at the end of the year. Of the 853 year-round sites, 647 were paint retailers, representing 35% of likely paint retail participants. The remaining sites included 56 transfer stations, seven reuse stores, 122 household hazardous waste (HHW) facilities, four recycling centers, seven landfills, three paint recyclers, seven other sites e.g., fire stations.

The program also managed paint from supplemental drop-off sites that included 10 seasonal HHW facilities, 289 HHW events, 14 sites that accepted paint for part of the year, and 18 PaintCare events.

During the year, 99.4% of California residents lived within 15 miles of a drop-off site.

Services. The program provided 670 direct large volume pickups (LVP) from businesses and others that had accumulated more than 100 gallons of paint at their locations and serviced 74 locations set up as recurring large volume pickup (RLVP) sites. PaintCare also partnered with 19 HHW door-to-door (D2D) collection programs.

Paint Collection Volume. The program collected 3,494,072 gallons of postconsumer paint.

Paint Processing. Latex paint was 87% of the paint processed: 8% was reused, 71% was made into recycled-content paint, 5% was used as a component in lightweight aggregate, <1% was used as a component in alternative daily landfill cover, 5% was processed for energy recovery, and 11% that was dry paint was landfilled. Oil-based paint was 13% of the paint processed: 4% was reused, 49% was processed for energy recovery, and 47% was incinerated.

Revenue and Expenses. The program was financed through a fee on new paint sales. The fee structure prior to July 1 was: 35 cents on small containers; 75 cents on medium containers; and \$1.60 on large containers. Since July 1 the fee has been: 30 cents on small containers; 65 cents on medium containers; and \$1.50 on large containers. Approximately 69.6 million gallons of architectural paints were sold in the state and the program collected \$31,816,739 in revenue from these sales.

Expenses, including paint transportation and processing, communications, staffing, and administration were \$35,150,054. The program ended the year with net assets of \$56,302,929. The total program cost per gallon of paint collected was \$10.06.

Paint Recovery Rate. The recovery rate—the volume of postconsumer paint collected divided by the volume of new paint sales in the same period—was 5.0%.

Communications. Public outreach activities included the distribution of point-of-sale print materials, fact sheets, and signage, as well as messaging delivered via direct mail, digital ads, streaming audio, radio, social media, and online video.

PaintCare continued its campaign to inform paint manufacturers, retailers, and consumers about the fee reduction that took effect on July 1, 2022, including mailed information packets, email notifications, telephone calls, face-to-face outreach, posting on PaintCare's websites, and a press release distribution.

Operations. PaintCare began a multi-year pilot program to explore the feasibility of expanding reuse activities, including holding PaintCare events to giveaway reuse paint. Five free paint giveaway events were held – three in Merced and two in Redlands. A total of 11,293 gallons of paint was given to 634 participants.

PaintCare continued efforts to establish partnerships with municipal and county programs through engagement at conferences, Environmental Services Joint Powers Authority (an organization of rural counties) and Household Hazardous Waste Information Exchange (HHWIE) meetings, in-person site visits, and conference calls.

PROGRAM PLAN AND ANNUAL REPORT

The state's paint stewardship law required the approval of a program plan prior to the start of the program. Program plans and annual reports are available on PaintCare's website.

PARTICIPATING MANUFACTURERS

The list of registered manufacturers as of the end of the year and their mailing addresses is provided in the appendix.

Section 1. Paint Collection and Transportation

Annual Report Statutory Citation

California PRC, Division 30. Part 7. Chapter 5. Architectural Paint Recovery Program, Section 48705 requires PaintCare to submit an annual report that includes, in relevant part:

(3) A description of methods used to collect, transport, and process postconsumer architectural paint in this state.

Annual Report Regulatory Citation

California Code of Regulations, Title 14. Division 7. Chapter 11. Article 2. Architectural Paint Recovery Program, Section 18954 requires PaintCare to submit an annual report that includes, in relevant part:

- (3) Program Outline. Describe the paint stewardship program, including information on the following topics:
- (A) A description of the methods used to collect, transport, and process postconsumer architectural paint, by type, in California.
- (B) Description of how each consumer of architectural paint in California had an opportunity to recycle and properly manage their postconsumer paint on a state-wide basis, including the number, location, and type of collection points located in the state.
- (C) Description of best management practices followed by service providers that are acting as collection points, which may include any training that the manufacturer or stewardship organization provided or required of service providers to ensure proper collection and management of postconsumer paint.
- (D) A statement that the manufacturer or stewardship organization coordinated with existing household hazardous waste collection programs and retailers as potential collection points per Section18953(a)(3)(E) and (F) during the reporting period.
- (4) Description of goals and activities based on the stewardship plan. State goals from the approved stewardship plan, the baseline from which goals were measured, and report on achievement during the reporting period.

A. DROP-OFF SITES AND SERVICES

The overall goal of the program is to increase recycling opportunities for households, businesses, and others with leftover paint. All suitable locations were invited to participate as paint drop-off sites, provided they meet the program's operational requirements. PaintCare partners with paint retailers, hardware stores, lumber centers, material reuse stores, household hazardous waste programs, solid waste facilities (e.g., transfer stations, recycling centers, landfills), and other site types to serve as paint drop-off sites.

The program's drop-off sites and services are summarized in the following tables. PaintCare considers a site (including events) as year-round if it was open at least one day per month in the reporting year or if it is a new site and the site plans to be open at least one day per month going forward.

Sites that are open less frequently are considered supplemental sites. Sites that stopped participating in the program during the year are listed as "partial year." All sites and HHW door-to-door collection program sponsors are listed in the appendix.

YEAR-ROUND DROP-OFF SITES

Site Type	2022
Household Hazardous Waste Facility	122
Landfill	7
Other Site	7
Paint Recycler	3
Paint Retailer	647
Recycling Center	4
Reuse Store	7
Transfer Station	56
Total Sites	853

SUPPLEMENTAL DROP-OFF SITES

Site Type	2022
Household Hazardous Waste Event Site/Number of Events	180/289
Household Hazardous Waste Facility (Seasonal)	10
PaintCare Event Site/Number of Events	15/18
Paint Recycler (Partial Year)	2
Paint Retailer (Partial Year)	11
Reuse Store (Partial Year)	1
Total Sites	219

SERVICES

Site/Service Type	2022
Direct Large Volume Pickup Site/Number of Pickups	581/670
Recurring Large Volume Pickup Site	74
HHW Door-to-Door Collection Program	19

The program's drop-off sites and services are described below.

Household Hazardous Waste Programs. PaintCare partners with household hazardous waste programs—either directly or indirectly—to cover the costs of their paint collection bins, transportation, processing and in some cases additional on-site paint management activities. HHW programs are typically good program partners because they have an existing customer base and provide an "all-in-one" HHW drop-off opportunity.

PaintCare maintained all existing HHW partnerships and continued its efforts to partner with HHW programs that are not currently participating in the program. Kings County is the only HHW program in the state collecting paint that does not partner with PaintCare. Kings County has expressed interest but has not joined the program yet. Imperial County has chosen not to collect paint at their HHW facility and refers households and businesses to local PaintCare retail locations.

Paint Retailers. At the end of the year, PaintCare identified 2,546 paint retailers—including paint, hardware, and home improvement stores—with 1,878 considered potential paint retail drop-off sites. This number may change from year to year as stores open and close. PaintCare does not consider a store to be a potential drop-off site if it belongs to a corporate chain and the corporate headquarters has indicated that—as a group—they are not interested in serving as drop-off sites at this time. These are primarily big box stores, but they have included some non-big box stores in the past.

Of the 1,878 potential retail drop-off sites, 647 (34%) were participating as drop-off sites at the end of the year. Retail participation as a drop-off site is voluntary, and sites are not compensated.

PaintCare continued its efforts to recruit and retain retail drop-off sites, recruiting new sites through inperson site visits and coordination with corporate contacts. PaintCare gained a net of 21 retail drop-off sites.

Reuse Stores. A special group of retailers are material reuse stores. Even though only some of these stores sell paint, they are considered to be potential drop-off sites. Those who are drop-off sites may operate paint reuse programs by donating or selling good quality leftover paint back to the local community to use, rather than sending it downstream through PaintCare for processing. PaintCare provided compensation for reuse services.

PaintCare continued its efforts to recruit and retain reuse store drop-off sites.

Solid Waste Facilities. PaintCare partners with solid waste facilities, including transfer stations, recycling centers, and landfills to be paint drop-off sites for their customers.

Paint Recyclers. Acrylatex in Azusa, Visions Environmental in Oroville, and Visions in Sacramento are latex paint recyclers and served as drop-off sites for the program. They accepted large quantities of leftover paint from eligible program participants in the state.

Amazon Paint in Riverside and Sacramento served as drop-off sites for part of the year and closed their operations in California.

Other Sites. PaintCare partnered with several additional drop-off sites that don't fit under one of the above categories including public works yards and fire stations.

PaintCare Events. PaintCare held 18 paint drop-off events to help clean out large volumes of stored-up paint and to increase paint drop-off opportunities. The total number of participants at these events was 3,316.

PaintCare had reuse tables at all the drop-off events. Paint collected in the program that met the criteria for reuse was given away for free to participants.

Reuse focused events made up five of the 18 events. These events were held in Redlands and Merced as part of a multi-year pilot program. A total of 11,293 gallons of paint was given away.

Large Volume Pickup Service. PaintCare's large volume pickup service (LVP) provides a convenient option for painting contractors and other eligible program participants who have accumulated large volumes of paint. The minimum amount to receive a direct pickup is 100 gallons. Typically, users of the service have accumulated paint over many years due to the institutional, logistical, and financial barriers to disposal. PaintCare has removed these barriers by providing a free and convenient service. Common users of this service include contractors, builders, property managers, academic institutions, and homeowners, and are further described in the appendix.

Recurring Large Volume Pickup Service. Some LVP sites receive pickups on an on-going basis. These recurring large volume pickup (RLVP) sites sign a contract with PaintCare to allow them to keep PaintCare collection bins on site and fill them as they accumulate leftover paint. In addition, staff at these locations are trained by PaintCare on how to segregate products and store them until picked up by a transporter.

HHW Door-to-Door Collection Programs. PaintCare covered downstream transportation and processing costs for paint collected through HHW door-to-door collection programs. These programs served 19 municipalities.

B. CONVENIENCE CRITERIA

PaintCare analyzed the convenience level offered by drop-off sites using ArcGIS, a mapping and analytics software, and U.S. Census Bureau 2020 population data.

Some sites (e.g., HHW facilities) have geographic limitations; they are only available to residents of their own city, county, or jurisdiction (i.e., residents of other jurisdictions are not allowed to use the site to drop off HHW/paint even if they live close by). For these sites, PaintCare tracks their service area restrictions and only counts the population for those residents who are (1) within a 15-mile radius, and (2) within the site's service area.

PaintCare established goals to provide paint drop-off sites according to the criteria that follow. Application of these criteria resulted in a goal of 790 drop-off sites.

Distribution Criterion. Provide at least 95% of the state's residents access to a drop-off site within 15 miles.

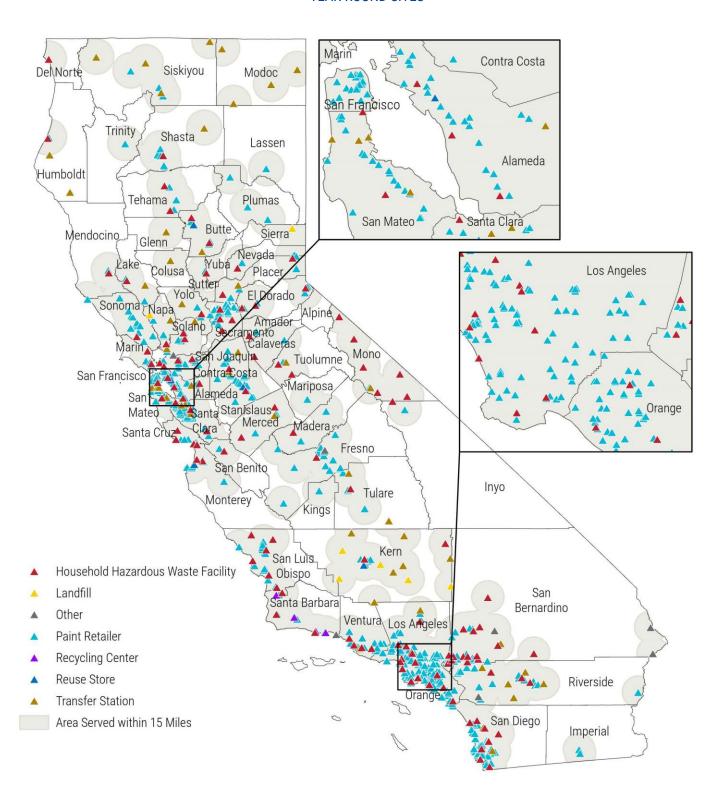
The program's 853 year-round drop-off sites provided 99% of the state's residents access to a drop-off site within 15 miles. When supplemental sites were included, coverage increased to 99.4%.

Population Criterion. Provide at least one drop-off site for every 50,000 residents in California.

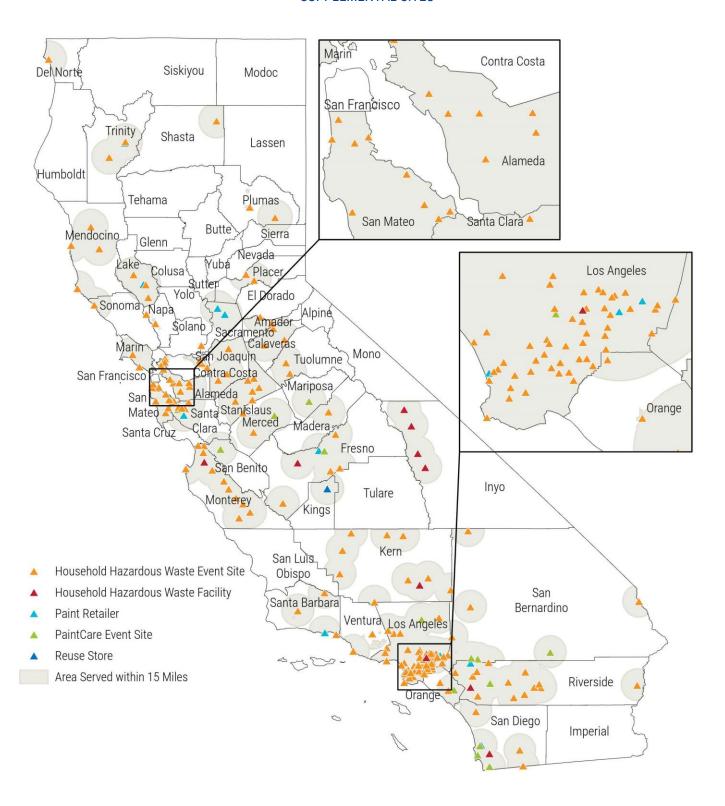
California's population as determined by the US Census Bureau for 2020 was 39,538,223. The program's 853 year-round drop-off sites provided one site for every 46,352 residents of the state. When the program's 219 supplemental sites were included, coverage increased to one site for every 36,883 residents of the state.

Maps. The following maps show the locations of the sites and services available during the year: (1) year-round sites; (2) supplemental sites; (3) year-round and supplemental sites; and (4) large volume pickup sites, which were not included when analyzing the distribution or density criteria.

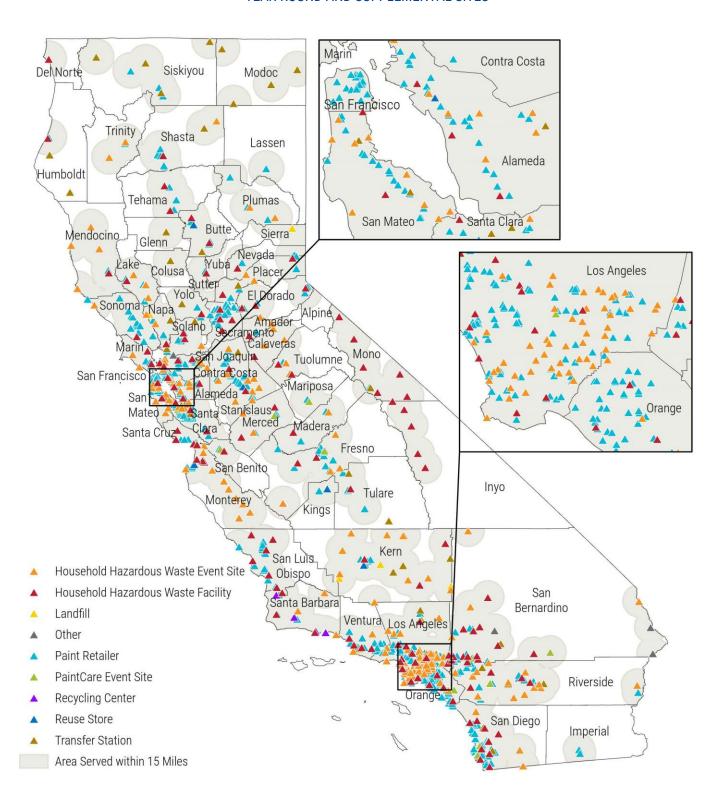
YEAR-ROUND SITES



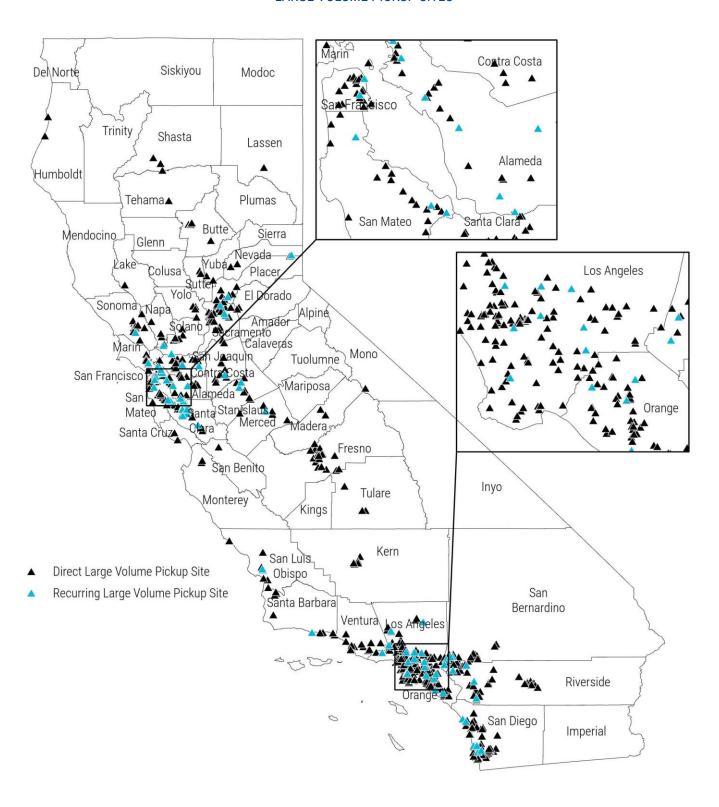
SUPPLEMENTAL SITES



YEAR-ROUND AND SUPPLEMENTAL SITES



LARGE VOLUME PICKUP SITES



C. PAINT COLLECTION PROCEDURES

The program has agreements with owners or operators of all drop-off sites, and other partners, that set forth collection procedures. PaintCare agreements require that sites meet all requirements of local, state, and federal law, regulations, and policies.

All new sites (other than LVPs) received a program procedures manual and all sites (other than HHWs and LVPs) also received an on-site, in-person training that covered topics in the manual including identification and screening of program products, paint storage, spill response, arranging to have paint picked up, and record keeping. A copy of the current site guidelines from the procedures manual for drop-off sites is included in the appendix.

Site personnel are required to visually inspect, but not open, containers of paint to confirm that they are acceptable program products and then place them in spill proof collection bins provided by the program. Unlabeled and leaking containers are not accepted at retail or other non-HHW sites; however, trained staff at HHW facilities and events can accept and prepare them for management under their program to the extent permissible under applicable law.

PaintCare staff visit most drop-off sites on a regular basis to check on their operations and to provide additional training and consumer outreach materials as needed.

D. PAINT TRANSPORTATION

Transporters are responsible for delivery of empty paint collection bins and program supplies and for picking up full bins from drop-off sites. Transporters provide PaintCare all data on the transportation and processing of PaintCare products taken from all drop-off sites and services to their final destination. Shipments of PaintCare products from HHW facilities and events that have partnered with PaintCare are arranged between the HHW program and transporter, typically to coincide with the sites' regular shipments of other HHW.

PaintCare contracted with the following companies for transportation services. Individual sites are assigned to transporters based on costs and logistics.

TRANSPORTERS

Name	Site Types Served
Acrylatex	LVP/RLVP, Paint Retailer
ACTenviro	HHW Event/Facility, LVP/RLVP, Other Site, PaintCare Event, Paint Retailer, Solid Waste Facility
Clean Earth	HHW Door-to-Door Collection Program, HHW Event/Facility, Latex Paint Recycler, LVP/RLVP, PaintCare Event, Paint Retailer, Reuse Store, Solid Waste Facility
Clean Harbors	HHW Door-to-Door Collection Program, HHW Event/Facility, Latex Paint Recycler, LVP/RLVP, Other Site, PaintCare Event, Paint Retailer, Reuse Store, Solid Waste Facility
HHW Programs (Kern, Lake, San Bernardino, Stanislaus Counties and Salinas Valley Solid Waste Authority)	HHW Event/Facility
Recology San Francisco	HHW Door-to-Door Collection Program, Paint Retailer
Veolia	HHW Event
Visions	HHW Facility, Paint Retailer, Solid Waste Facility
WM-Curbside	HHW Door-to-Door Collection Program, HHW Facility

Section 2. Paint Collection Volume and Processing Methods

Annual Report Statutory Citation

California PRC, Division 30. Part 7. Chapter 5. Architectural Paint Recovery Program, Section 48705 requires PaintCare to submit an annual report that includes, in relevant part:

- (1) The total volume of architectural paint sold in this state during the preceding fiscal year.
- (2) The total volume of postconsumer architectural paint recovered in this state during the preceding fiscal year.
- (3) A description of methods used to collect, transport, and process postconsumer architectural paint in this state.

Annual Report Regulatory Citation

California Code of Regulations, Title 14. Division 7. Chapter 11. Article 2. Architectural Paint Recovery Program, Section 18954 requires PaintCare to submit an annual report that includes, in relevant part:

- (3) Program Outline. Describe the paint stewardship program, including information on the following topics:
- (A) A description of the methods used to collect, transport, and process postconsumer architectural paint, by type, in California.
- (4) The annual report must include quantitative information and discussion on the following categories pursuant to PRC \S 48705(a) and PRC \S 48703(d):
- (A) The total volume of architectural paint sold, by type, in the state during the preceding reporting period.
- (B) The total volume of postconsumer architectural paint recovered, by type, in the state during the preceding reporting period.
- (C) Disposition of postconsumer paint collected, by type and by estimated volume, including name(s) and corporate address(es) for contracted processors for each.

A. COLLECTION VOLUME AND RECOVERY RATE

The table below provides the gallons of paint collected, gallons of new paint sales, and the resulting recovery rate. The recovery rate is a ratio of the volume (number of gallons) of paint collected compared to the volume of paint sold in the program during the same time period.

GALLONS COLLECTED, SOLD, AND RECOVERY RATE

Description	2022
Paint Collected (gallons)	3,494,072
New Paint Sold (gallons)	69,639,788
Recovery Rate	5%

PaintCare typically receives reports of gross pounds of paint collected, along with the number of bins or other collection containers from its transporters or drop-off site partners. Gallons of paint collected are calculated by removing the estimated weight of collection bins and paint cans and converting the remaining weight to volume, typically using 10 pounds per gallon for the conversion.

An estimate of gallons collected at each site during the year is included in the appendix.

B. PAINT PROCESSING METHODS AND VOLUME

The following tables provide the volumes and paint processing methods for latex and oil-based paint during the year. Descriptions of the processing methods follow the tables. Processed volume differs from collected volume because not all paint is processed in the same year that it is collected; the volumes reported as processed in one year may include some paint that was collected at the end of the previous year.

LATEX PAINT PROCESSING METHODS

Method	2022 Gallons	2022 Percent
Reuse	219,568	8
Paint-to-Paint Recycling	2,043,057	71
Lightweight Aggregate	154,687	5
Energy Recovery	157,612	5
Alternative Daily Landfill Cover	469	<1
Disposal	307,652	11
Total	2,883,045	100

OIL-BASED PAINT PROCESSING METHODS

Method	2022 Gallons	2022 Percent
Reuse	15,658	4
Energy Recovery	205,683	49
Incineration	196,749	47
Total	418,090	100

C. LATEX PAINT PROCESSING METHODS AND PROCESSORS

The following methods were used to process latex paint:

Reuse. Latex paint was sold or given away in its original labeled containers without any alteration of the container contents.

Paint-to-Paint Recycling. Latex paint was sorted, blended, and sometimes re-tinted into recycled-content latex paint for local use or domestic or international sale.

Lightweight Aggregate. Latex paint was used as a component in lightweight aggregate. The lightweight aggregate was then offered for sale as lightweight aggregate, used to produce landscape products, or used as a component in various precast concrete products.

Energy Recovery. Latex paint was processed for energy recovery at a waste-to-energy facility.

Alternative Daily Landfill Cover. Latex paint was used as a component in alternative daily landfill cover (ADC).

Disposal. Dry or solidified latex paint was sent to landfill for disposal.

LATEX PAINT PROCESSORS

Processor	Location	Process
Acrylatex	1000 W. Kirkwall Rd Azusa, CA 91702	Reuse, Paint-to-Paint Recycling
Amazon	779 Palmyrita Ave Riverside, CA 92507	Paint-to-Paint Recycling
Amazon	5101 Raley Blvd Sacramento, CA 95838	Paint-to-Paint Recycling
Apex Regional Landfill	13550 US Hwy 93 N Las Vegas, NV 89165	Disposal
Cemex	24724 Quarry Rd Victorville, CA 92394	Energy Recovery

Chiquita Canyon Landfill	29201 Henry Mayo Dr Castaic, CA 91384	Disposal
GDB	6775 Speedway Blvd Las Vegas, NV 89115	Paint-to-Paint Recycling
HHW Facilities	California	Reuse, Paint-to-Paint Recycling
Reuse Stores	California	Reuse
Santa Cruz County	1231 Buena Vista Dr Watsonville, CA 95076	Alternative Daily Landfill Cover
South Yuma County Landfill	19536 S Ave 1 E Yuma, AZ 85365	Disposal
Visions	4105 S Market Ct Sacramento, CA 95834	Reuse, Paint-to-Paint Recycling
Visions	4801 Feather River Oroville, CA 95965	Lightweight Aggregate

D. OIL-BASED PAINT PROCESSING METHODS AND PROCESSORS

The following methods were used to process oil-based paint:

Reuse. Oil-based paint was sold or given away in its original labeled containers without any alteration of the container contents.

Energy Recovery. Oil-based paint was processed for energy recovery at a waste-to-energy facility and/or cement kiln.

Incineration. Oil-based paint was incinerated.

OIL-BASED PAINT PROCESSORS

Processor	Location	Process
Ash Grove	4343 Hwy 108 Foreman, AR 71836	Energy Recovery
Ash Grove	1801 North Santa Fe Ave Chanute, KS 66720	Energy Recovery
Buzzi Unicem	2524 South Sprigg St Cape Girardeau, MO 63703	Energy Recovery
Buzzi Unicem	3301 South County Rd 150W Greencastle, IN 46135	Energy Recovery
Clean Harbors	11600 North Aptus Rd Grantsville, UT 84029	Incineration
Clean Harbors	2027 Independence Pkwy S Deer Park, TX 77571	Incineration
Clean Harbors	309 American Cir El Dorado AR 71730	Incineration

Clean Harbors	South Hwy 71 Kimball, NE 69145	Incineration
Green America	10107 MO-79 Hannibal, MO 63401	Energy Recovery
HHW Facilities	California	Reuse
Lehigh Cement	3084 W Co Rd 225 S Logansport, IN 46947	Energy Recovery
Reuse Stores	California	Reuse
Systech	1420 S. Cement Rd Fredonia, KS 66736	Energy Recovery

E. PAINT COLLECTION VOLUME BY SITE TYPE OR SERVICE

The following table shows the relative volume of paint collected by site type or service.

COLLECTION VOLUME BY SITE TYPE OR SERVICE

Site Type/Service	2022 Gallons	2022 Percent
HHW D2D Collection Program	12,028	<1
HHW Facility/Event	1,749,177	50
Landfill	9,368	<1
LVP/RLVP	260,677	7
Other Site	10,731	<1
Paint Recycler	115,232	3
Paint Retailer	1,170,169	34
PaintCare Event	24,997	<1
Recycling Center	16,475	<1
Reuse Store	7,169	<1
Transfer Station	118,049	3
Total	3,494,072	100

F. CONTAINER RECYCLING

The following table shows the tons of metal and plastic paint containers recycled during the year.

CONTAINER RECYCLING

	2022
Tons	1,845

Section 3. Independent Audit and Financial Summary

Annual Report Statutory Citation

California PRC, Division 30. Part 7. Chapter 5. Architectural Paint Recovery Program, Section 48705 requires PaintCare to submit an annual report that includes, in relevant part:

- (4) The total cost of implementing the architectural paint stewardship program.
- (5) An evaluation of how the architectural paint stewardship program's funding mechanism operated.
- (6) An independent financial audit funded from the paint stewardship assessment.

Annual Report Regulatory Citation

California Code of Regulations, Title 14. Division 7. Chapter 11. Article 2. Architectural Paint Recovery Program, Section 18954 requires PaintCare to submit an annual report that includes, in relevant part:

- (5) Financing Mechanism. The annual report shall include the total cost of implementing the architectural paint stewardship program and an evaluation of how the program's funding mechanism operated, including whether or not the funding was sufficient to recover, but not exceed, the administrative, operational, and capital costs of the manufacturer or stewardship organization's program. Include a statement that any surplus funds are put back into the program to reduce the costs of the program, including the assessment amount. Any proposed change in the amount of the architectural paint stewardship assessment must be submitted to the department for re-approval (see §18952. Submittals). If a manufacturer or stewardship organization conducts activities that are separate from the implementation and management of the California paint stewardship program, then the annual report shall include documentation on how the collection and expenditure of assessment funds shall be kept separate from other activities of the manufacturer or stewardship organization and the methodology for distribution of shared costs. Consistent with PRC §48705(a)(5), the annual report shall include the following:
- (A) Assessment amount per container
- (B) Total program cost
- (C) Capital costs
- (D) Cost(\$)/capita
- (E) Cost(\$)/gallon collected
- (F) Education/Outreach (% of total program cost)
- (G) End-of-life materials management (% of total program cost, with line items for reuse, transportation, recycling, fuel incineration, and proper disposal)
- (H) Program administration (% of total program cost, including annual administrative fee for service payments to the department)
- (I) Surplus funding, if any, and how it will be applied to reduce program costs

- (7) Audits. The annual report shall include an independent financial audit of the California Architectural Paint Recovery Program funded from the paint stewardship assessment. The audit shall be conducted in accordance with auditing standards generally accepted in the United States of America, and standards set forth in Government Auditing Standards issued by the Comptroller General of the United States. The financial audit submitted to the department shall be prepared by an Independent Certified Public Accountant (CPA). The CPA shall not perform non-audit services for the manufacturer or stewardship organization that would impair independence as defined in the Government Auditing Standards issued by the Comptroller General of the United States (e.g., accounting services, development of internal controls, management decisions). The independent financial audit shall include:
- (A) California Architectural Paint Recovery Program financial statements, as required by GAAP.
- (B) An opinion on the manufacturer or stewardship organization's compliance with the financial aspects of PRC §48700 and Title 14, Division 7, Chapter 11, Article 2 of the California Code of Regulations.
- (C) Findings and recommendations as they relate to the financial aspects of the Architectural Paint Recovery Program.
- (D) Management Letter, if issued, by the manufacturer or stewardship organization's CPA.

A. INDEPENDENT FINANCIAL AUDIT

An independent financial audit of the PaintCare program was conducted by Rogers & Company PLLC. This independent CPA firm conducted the audit in accordance with auditing standards generally accepted in the United States. Those standards require that the firm plan and perform the audit to obtain reasonable assurance about whether the financial statements are free of material misstatements. The audit process includes examining, on a test basis, evidence supporting the amounts and disclosures in the financial statements. The audit also includes assessing the accounting principles used and significant estimates made by management, as well as evaluating the overall financial statement presentation.

In Rogers & Company's opinion, the financial statements of PaintCare present fairly, in all material respects, the financial position as of December 31, 2022, and the changes in its net assets and its cash flows for the year ended in conformity with accounting principles generally accepted in the United States. The independent financial audit of the PaintCare program is available in the appendix.

B. FINANCIAL SUMMARY AND DISCUSSION

B1. Revenue and Expense Categories

Revenue. Revenue is derived from fees on new paint sales.

Expense Categories. With the exception of General and Administrative Allocation, the following expense categories were state-specific costs related to the implementation of the California program:

Paint Processing. Processing costs were based on the volume of paint or gross weights or the number of paint collection bins or drums from drop-off sites. Processing costs included the cost of sorting bins of comingled latex and oil-based paint from drop-off sites as well as the ultimate recycling or other processing methods.

Paint Transportation. Transportation costs were based on one or more of the following: the number of bins and drums picked up, number of stops, or mileage.

Paint Collection Supplies and Support. Collection supplies and support expenses included paint collection bins, spill kits, training materials, signs, and other related costs for drop-off sites, and LVPs.

Communications. Communications expenses included advertising, printing and distribution of brochures and other outreach materials, media relations, and the awareness survey.

Personnel, Professional Services and Other. Personnel, professional services and other included the direct costs of program staff, travel, legal fees, office supplies, and other logistical and professional support.

State Agency Administrative Fees. These fees, required by the paint stewardship law, were paid to the state for oversight of the program.

General and Administrative. General and administrative costs included administrative and corporate staff, back-office support (e.g., information technology, human resources, legal, accounting, and government affairs), insurance, data management systems, annual financial audit, software licenses, professional services for corporate or organization-wide matters, occupancy, general communications, and other supplies and services that support all PaintCare programs. These costs were shared across all PaintCare programs and allocated relative to population. California's share of the general and administrative allocation was 43.7%.

B2. Financial Summary

The following table shows program revenue and expenses.

REVENUE AND EXPENSES

Revenue	2022	Percent of Total
Small Containers	\$2,456,408	8
Medium Containers	15,853,098	50
Large Containers	13,507,233	42
Total Revenue	31,816,739	100
Expenses		
Paint Processing	18,343,332	52
Paint Transportation	4,014,670	11
Paint Collection Supplies and Support	3,788,395	11
Communications	4,517,754	13
Personnel, Professional Fees, Other	1,308,612	4
State Agency Administrative Fees	255,007	1
General and Administrative	2,922,284	8
Total Expenses	35,150,054	100
Allocation of Investment Activity	(5,723,364)	
Change in Net Assets	(9,056,678)	
Net Assets, Beginning of Year	65,359,607	
Net Assets, End of Year	56,302,929	
Reserve Level	160%	
Cost Per Gallon of Paint Collected	\$10.06	
Cost Per Capita	\$0.90	

Note: (1) Values presented in this table are obtained from a financial worksheet that includes additional subcategories and cents. Due to rounding, Total Revenue and/or Total Expenses may differ by a few dollars in some years. (2) California's program regulations require reporting of capital costs. None were incurred in the period covered in the Financial Summary table.

C. RESERVES

Reserves represent the net assets (investments and/or checking account balance) of the program. Reserves provide the program with a balance that is sufficient to pay its bills in times of either higher than expected paint collection (higher expenses), lower than expected paint sales (lower revenue), or a combination of the two.

D. EVALUATION OF THE PROGRAM'S FUNDING MECHANISM

PaintCare fees placed on the sale of new paints are based on container sizes as follows:

2022 PAINTCARE FEE SCHEDULE

Size	Container Size	Fee January – June	Fee July – December
Very Small	Half pint or smaller	\$0.00	\$0.00
Small	Larger than half pint up to smaller than 1 gallon	\$0.35	\$0.30
Medium	1 gallon (January – June) 1-2 gallons (July – December)	\$0.75	\$0.65
Large	Larger than 1 gallon up to 5 gallons (January - June) Larger than 2 gallons up to 5 gallons (July - December)	\$1.60	\$1.50

Manufacturers and/or their designated representatives reported sales and remitted fees to PaintCare directly.

Based on the program's growing reserves, PaintCare determined a decrease to the fee structure was warranted. The lower fee structure in the table above was approved by CalRecycle and went into effect on July 1, 2022.

E. THREE-YEAR PROJECTIONS

Three-year projections are an important exercise that can help provide the program with financial guidance. Projections are used for planning purposes only and should not be construed as representing actual program revenue, expenses, or budgets.

Revenue. As stated above, PaintCare lowered the fees on July 1, 2022. Because of the reduced PaintCare fee and the projected decrease in paint sales, revenue is expected to be lower for the next three years.

Changes to paint sales volumes would alter actual revenue available when compared to the forecast provided.

Expenses. Expenses are projected to rise over the next three years due to paint collection, transportation, and processing costs rising and the addition of new drop-off sites. Each year the program has continued to increase the number of drop-off sites, so it is expected that we will continue to add new sites over the next couple of years.

Changes to expenses, especially in paint collection volume and pricing, would alter actual expenses when compared to the forecast provided.

Net Assets/Reserves. The combination of lower revenue and increasing operating costs, are projected to bring the reserves within PaintCare's target range within the next few years.

THREE-YEAR PROJECTIONS

	Actual	Projections		
Revenue	2022	2023	2024	2025
Small Containers	\$2,456,407	\$2,264,914	\$2,264,914	\$2,264,914
Medium Containers	15,853,098	12,825,032	12,825,032	12,825,032
Large Containers	13,507,233	13,892,739	13,892,739	13,892,739
Total Revenue	31,816,739	28,982,686	28,982,686	28,982,686
Expenses				
Paint Processing	18,343,332	19,810,800	20,207,000	20,611,200
Paint Transportation	4,014,670	4,215,400	4,299,700	4,385,700
Paint Collection Supplies and Support	3,788,395	3,977,800	4,057,400	4,138,500
Communications	4,517,754	4,500,000	4,500,000	4,500,000
Personnel, Professional Fees, Other	1,308,612	1,347,870	1,388,306	1,429,956
State Agency Administrative Fees	255,007	255,007	255,007	255,007
General and Administrative	2,922,284	3,024,564	3,130,424	3,239,989
Total Expenses	35,150,054	37,131,441	37,837,837	38,560,351
Allocation of Investment Activity	(5,723,364)	0	0	0
Change in Net Assets	(0.056.670)	(0.140.777)	(0.0EE 1.40)	(0.577.645)
Change in Net Assets	(9,056,678)	(8,148,777)	(8,855,149)	(9,577,645)
Net Assets, Beginning of Year	65,359,607	56,302,927	48,154,154	39,299,006
Net Assets Ford of V	FC 000 000	40.154.154	00.000.000	00.704.044
Net Assets, End of Year	56,302,929	48,154,154	39,299,006	29,721,361
Reserve Level	160%	130%	104%	77%

Note: Values presented in this table are obtained from a financial worksheet that includes additional subcategories and cents. Due to rounding, Total Revenue and/or Total Expenses may differ by a few dollars in some years.

F. END-OF-LIFE MATERIALS MANAGEMENT COSTS

Actual transportation and processing costs are provided in the Financial Summary table in Section B2 above. Actual cost broken down by specific disposition methods is not available due to the format of PaintCare's transportation and processing contracting method, which attempts to maximize highest-best use of postconsumer paint.

The costs for each disposition method are estimated in the following table.

DISPOSITION COST ESTIMATE

Disposition Method	2022 Estimated Cost	2022 Percent of Total Program Cost (\$35,150,054)
Alternative Daily Landfill Cover	\$2,606	<1
Disposal	1,709,522	5
Energy Recovery	2,018,712	6
Incineration	1,093,270	3
Lightweight Aggregate	859,545	2
Paint-to-Paint Recycling	11,352,602	32
Reuse	1,307,074	4
Total	\$18,343,331	52%

Section 4. Communications

Annual Report Regulatory Citation

California Code of Regulations, Title 14. Division 7. Chapter 11. Article 2. Architectural Paint Recovery Program, Section 18954 requires PaintCare to submit an annual report that includes, in relevant part:

- (4) Description of goals and activities based on the stewardship plan. State goals from the approved stewardship plan, the baseline from which goals were measured, and report on achievement during the reporting period.
- (6) Education and Outreach. Describe educational and outreach activities in context of those identified in the stewardship plan. Provide a description of educational materials that were provided to retailers, consumers, and contractors during the reporting period and provide electronic examples of these materials. Identify any method(s) used to determine the effectiveness of educational and outreach efforts (e.g., surveys, hits on specific web pages, number of participants at events, etc.), if applicable. These education and outreach materials may include, but are not limited to, any of the following per PRC §48703(e):
- (A) Signage that is prominently displayed and easily visible to the consumer.
- (B) Written materials and templates of materials for reproduction by retailers to be provided to contractors and consumers at the time of purchase or delivery or both.
- (C) Promotional materials or activities, or both, that explains the purpose of paint stewardship and the means by which it is being carried out.
- (D) Links to website(s) created and maintained by the stewardship organization.
- (7) Examples of educational materials that were provided to consumers the first year and any changes to those materials in subsequent years.

A. OUTREACH ACTIVITIES

A1. Introduction

This section addresses how outreach was used to meet the goals to reduce the generation and promote the reuse of postconsumer paint.

PaintCare's outreach strategy includes a variety of activities targeted to retailers, painting contractors, municipal agencies, and the public through direct contact and advertising. Outreach efforts focused on encouraging the public to recycle their unwanted paint and also included messages related to reducing paint waste by planning ahead for a paint purchase and using up leftover paint.

Outreach was conducted by distributing brochures and other printed materials to retailers and others and by using a variety of media including digital ads, streaming audio, print advertising, video, radio, and social media. The main call-to-action of outreach materials and messaging directs readers to visit PaintCare's website to find a drop-off site using PaintCare's site locator search tool.

In the second half of the year, PaintCare implemented a communications campaign to inform paint manufacturers, retailers, and consumers about the PaintCare fee reduction that took effect on July 1, 2022. The campaign included posting information about the fee reduction to PaintCare's website and manufacturer reporting portal in January, sending six monthly email notifications to manufacturers beginning in January, two mailed notifications to all California paint retailers including updated point-of-sale educational materials for consumers, conversations with paint retailers and corporate contacts, and telephone calls from PaintCare staff to most California paint retailers. PaintCare also worked with its PR agency to distribute a press release about the fee reduction to statewide media outlets.

The relative amounts of spending dedicated to each of these outreach activities are summarized in the following table. The "other" category includes joint outreach, translations, and production.

RELATIVE SPENDING ON OUTREACH ACTIVITIES

Activity	Percent
PR Agency Support	15
Digital Ads	27
Print Ads	12
Online Video	14
Social Media	16
Event Promotion	9
Streaming Audio	3
Print Materials Distribution	2
Radio	2
Conference Sponsorship & Materials	<1
Other	<1
Total	100

A2. Point of Sale Print Materials

PaintCare continued to distribute print materials to retailers for them to make available to consumers to educate them about the PaintCare program. Staff fulfilled requests for materials totaling 66,623 brochures, mini cards, fact sheets, posters, and other materials during the year. Program staff also delivered additional materials in person during site visits.

PaintCare provided counter mats to retailers for use in the paint department to reference when customers have questions. The counter mat is popular with retailers and more likely than the poster to be seen by customers while they wait for their paint to be mixed.

Larger versions of the materials shown below are included in the appendix and are available on the PaintCare website.



Brochure, Mini Card, Program Poster, Counter Mat, and Fact Sheets

In June, 2,247 parcels were shipped to all Califoria paint retailers with information confirming the July 1 fee change as well as updated consumer education materials. This shipment included a total of 99,754 updated program brochures for consumers, 99,754 leaflets for painting contractors, 10,184 fact sheets for retailers, and 3,909 posters for retailers. In November, an additional postcard was mailed to retailers reminding them of the fee change and providing information on a credit available for the difference in fees paid on any inventory purchased prior to the fee change and sold after it went into effect.

In November, PaintCare sent letters and fact sheets to 60 paint retailers known to sell paint online. The letter provided a summary of PaintCare program information for retailers and a reminder that online paint sales are included under the paint stewardship law.

A3. Fact Sheets

Several fact sheets are available on PaintCare's website for different target audiences, and printed versions are distributed upon request. Minor updates are made throughout the year. Current versions of the fact sheets on PaintCare's website include:

How Does the Paint Stewardship Program Affect Paint Retailers?

- How to Become a Retail Drop-Off Site
- About PaintCare Fees
- Information for HHW Programs
- Information for Solid Waste Facilities Including Transfer Stations, Recycling Centers, and Landfills
- Reuse Programs Compensation and Reporting
- Information about the Large Volume Pickup Service
- Information for Painting Contractors
- Information for Paint Purchasers

A4. Website

Most PaintCare advertising and outreach materials direct the public to PaintCare's website for more information and to find a local PaintCare site. The website is easy to navigate and features content on buying the right amount of paint, storage and reuse tips, and recycling. It contains special pages for manufacturers, retailers, contractors, waste facilities, products covered by the program, and the California] program. PaintCare's website is updated throughout the year. The most frequently visited part of the website is the PaintCare site locator.

There were 746,803 page views of the California web page during the year.

PaintCare provides a web page of links to paint calculators from various sources, at www.paintcare.org/paint-calculators. These calculators can be used by households and businesses to help them buy the right amount of paint.

PaintCare maintains a list of locations by state where the public can find recycled-content paint at www.paintcare.org/recycled-paint-stores.

PaintCare's website also provides a series of video tips about storing paint properly to increase recyclability. The videos are used in social media posts and on PaintCare's website at www.paintcare.org/store-right.



Example of Storage Tip Video Showing Use of a Paint Can Key to Avoid Damaging Can

A5. Translations

PaintCare translates program brochures and fact sheets into languages other than English upon requests from paint retailers and other stakeholders. PaintCare has translated its program brochure into Amharic, Arabic, Armenian, Bengali, Chinese, Farsi, French, Haitian Creole, Hawaiian, Hindi, Hmong, Italian, Japanese, Khmer, Korean, Lao, Polish, Portuguese, Russian, Somali, Spanish, Tagalog, Thai, Turkish, Ukrainian, Vietnamese, and Yiddish. Two widely used fact sheets that provide information about the LVP service and guidance for painting contractors are also available in the 27 languages listed above. PaintCare maintains a Spanish language translation button on its website, making the site fully bilingual. Additionally, live interpretation in Spanish and other languages is available on PaintCare's telephone hotline by request. PaintCare provides information on how to access translations and hotline interpretation at www.paintcare.org/language-assistance/.

A6. Signs for Drop-Off Sites

PaintCare provides several signs to drop-off sites to help them educate the public about the program, screen program products, and address any concerns about illegal dumping. Drop-off sites may order the following signs: Program Products (English/Spanish), Program Partner, Combination (program partner with simplified products list), No Dumping, and Please Wait for Assistance.



A7. Press Coverage

PaintCare, through its media agency, issued a number of press releases to local television, print, and digital media outlets to earn press coverage about the program. Press releases featured new sites added to the program or encouraged stories about PaintCare in the context of home care tips. These efforts led to 23 mentions of PaintCare in the following outlets:

Date	Media Outlet	Date	Media Outlet
2/18	Z107.7	6/15	Mariposa Gazette
4/3	Los Angeles Patch	6/29	Your Central Valley
4/17	SDUT	6/30	Happening Next
4/17	East SBT Times	7/6	PaintSquare
4/19	Orange County Patch	9/1	Civic Engage
4/21	San Diego Patch	9/17	Patch
4/22	KCRA	10/1	Happening Next
4/22	Fresno Patch	10/1	All Events
4/26	Chula Vista News	11/6	All Events
5/4	USA News Lab	11/9	Vida en la Valle
5/20	Village News	11/11	El Popular
6/13	Happening Next		

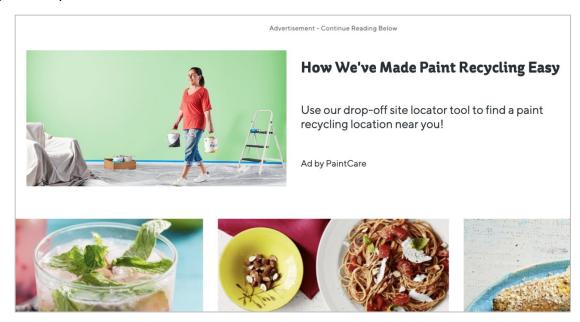
A8. Digital Advertising

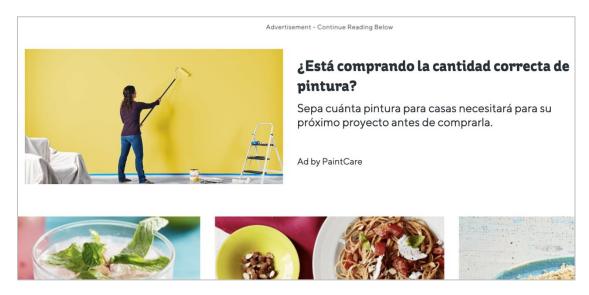
Monthly from February through November PaintCare used programmatic display and native display digital advertising to efficiently promote its messaging to target audiences and drive them to PaintCare's website and site locator tool. Ads targeted homeowners and paint consumers on a variety of popular websites across mobile, tablet, and desktop formats. During that period PaintCare also used dynamic display digital advertising that used geotargeting to automatically provide information about each PaintCare drop-off site to nearby paint consumers and prompt them to drop off their paint for recycling.



Example of PaintCare's Digital Ads

During the same period PaintCare used native display digital advertising to promote its messaging in English and Spanish.





Examples of PaintCare's Native Display Ads in English and Spanish

Monthly from September through December, PaintCare ran digital ads and native display ads targeting paint retail store staff around the state with messaging about the recent fee change.

A9. Streaming Audio

Monthly from March through August, PaintCare ran ads on streaming audio services that were geotargeted to service users throughout the state.

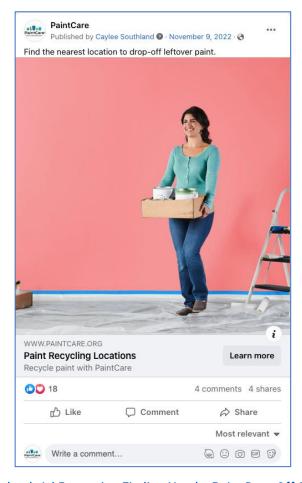
A10. Social Media

Throughout the year PaintCare continued to grow its Facebook, Instagram, and Twitter presence and posted messaging to audiences on those platforms. Social media messages included promotion of PaintCare's three key messages: buy the right amount of paint, use up leftover paint, and recycle the rest with PaintCare.



Instagram Post Promoting Recycling Paint by Using the Large Volume Pickup Service

Monthly from February through November PaintCare ran social media ads on Facebook, Instagram, Pinterest, and TikTok in English and Spanish with messages about buying the right amount of paint, using up leftovers, and recycling the rest at drop-off sites.



Facebook Ad Promoting Finding Nearby Paint Drop-Off Sites

Monthly from September through December, PaintCare ran LinkedIn ads targeting paint retail store staff around the state with messaging about the recent fee change.

A11. Video

Monthly from February through November PaintCare ran video commercials online in English and Spanish. Commercials included one showing a single room painted and decorated several times in changing eras by contractors and a DIYer homeowner. While the styles and fashions of décor evolve with time, the leftover paint stacks up in the closet. The audience learns that, finally, in the present era there is a new solution for an ongoing problem; now you can recycle leftover paint with PaintCare.









Still Frames from PaintCare Video Commercial

PaintCare's video commercials can be viewed on its YouTube and Vimeo channels.

A12. Radio

Monthly throughout the year PaintCare sponsored KQED-FM's California Report program. Since the California Report is picked up by numerous public radio stations throughout the state, PaintCare's message ran thousands of times on 19 public radio organizations in over 70 cities. Additionally, an accompanying digital banner advertisement was placed on KQED's website. The following script was used:

"Support for the California Report comes from PaintCare. Now with 839 drop-off sites in California where households and businesses can recycle their leftover paint. More at PaintCare dot org."

A13. Print Advertising

In April 2022, PaintCare sent direct mail cards to businesses throughout the state promoting the message "Paint Recycling is Good for Business" and encouraging recipients to use PaintCare's large volume pickup service and year-round drop-off sites.



Direct Mailer Sent to Businesses

From July through November PaintCare sent direct mailers to households in the Bay Area and Southern California promoting paint recycling at year-round drop-off sites and the large volume pickup service.



Recycle Your Leftover Paint

CONVENIENT DROP-OFF SITES

There are more than 800 sites in California where households and businesses can recycle unwanted paint, stain, and varnish all year round. Find a drop-off location near you: www.paintcare.org/drop-off-sites

All sites accept up to 5 gallons per visit. Please call ahead to confirm business hours and ask if they can accept the type and amount of paint you would like to recycle. Sites do not accept aerosols (spray paint), leaking, unlabeled, or empty containers.

FREE PICKUP SERVICE

Households and businesses with 100 gallons or more can request a free large volume pickup. Visit www.paintcare.org/pickup.



Direct Mailer Sent to Households

PaintCare also used newspaper and direct mail advertising to promote PaintCare drop-off events held during the year.

A14. Joint Outreach

PaintCare offers creative and financial support for outreach campaigns conducted by HHWs and government run solid waste facilities that are PaintCare partners.

In April 2022 in recognition of Earth Day, PaintCare collaborated with other product stewardship programs to jointly promote special materials recycling. PaintCare, Mattress Recycling Council, Call2Recycle, and Carpet America Recovery Effort developed and distributed a MAT release containing article content about recycling paint, mattresses, batteries, and carpet. The April MAT release was titled "4 Ways to Protect the Plane by Recycling Right" and was distributed through placements in 38 print and online publications.

A15. Face-to-Face

PaintCare staff attended the following face-to-face activities:

Date	Event	Activity
3/2-3/4	Painting Contractors Association Expo	Exhibitor, table/booth, provided program materials
3/10, 6/23, 12/8	Rural Counties Environmental Joint Powers Authority	Networking
4/5-4/7	American Coatings Show	Exhibitor, table/booth, provided program materials
4/24	Sacramento Earth Day Festival	Exhibitor, table/booth, provided programs materials
5/6, 6/14, 6/15	Dunn Edwards Pro-Show	Exhibitor, table/booth, provided program materials
6/23	Sherwin-Williams Pro-Show	Exhibitor, table/booth, provided program materials
7/17-7/22	NAHMMA National Conference	Exhibitor, table/booth at national meeting of hazardous waste professionals
8/1-8/3	National Conference of State Legislators Summit	Exhibitor, table/booth, provided program materials
9/6-9/9	California Resource Recovery Association Conference	Exhibitor, table/booth, provided program materials, presented
9/14-9/15	Los Angeles Build Show	Exhibitor, table/booth, provided program materials
9/24-9/25	Ventura Home and Garden Show	Exhibitor, table/booth, provided program materials
10/27	Household Hazardous Waste Information Exchange	Networking
11/9-11/10	National Recycling Coalition Virtual Conference	Exhibitor, provided program information

B. AWARENESS SURVEY

In October PaintCare ran its annual public awareness survey to measure the effectiveness of its outreach activities with the assistance of market research firm KB Insights. Two new questions were added to assess awareness of the large volume pickup service and drop-off opportunities among those who purchased in the last year. KB Insights analyzed all survey data to help PaintCare better understand trends and guide future outreach targeting. Updates were made to the analysis report to provide deeper comparison and analysis of awareness levels among different audiences. Data from all PaintCare programs were included in the analysis, providing comparison results between paint stewardship programs throughout the nation.

Following are some highlights from the survey results:

- 562 surveys were completed by California residents, allowing 90% confidence in the accuracy of the measured results for the population within +/-3%.
- Over half of respondents (59%) purchased paint in the last year. Of those, 55% reported taking measurements in order to purchase the right amount of paint and 46% reported seeking help from paint retail staff to purchase the right amount.
- 89% of respondents said they were "extremely likely" or "likely" to drop off paint for recycling the next time they have leftover paint to dispose of.
- 56% of end-consumers who had purchased paint in the last year were aware that paint can be recycled, of available drop-off opportunities in the state, or both.

The full report for this year's awareness survey for all PaintCare programs is included in the appendix.

Section 5. 2023 and Future

This section of the annual report describes activities or plans for the program that have happened since December 31, 2022 or are being planned.

A. PERSONNEL

PaintCare seeks a qualified Program Coordinator Candidate in the Bay Area.

B. OPERATIONS


PaintCare will continue its multiyear reuse pilot program. This year the pilot will expand the number of service providers to include Visions Quality Coatings and will offer one reuse on the road event. Reuse on the road events are mobile paint giveaway events.

C. COMMUNICATIONS

PaintCare plans to continue promoting paint recycling opportunities to California households and businesses, and to conduct awareness surveys of consumers.

D. SPECIAL PROJECTS

In 2023, PaintCare began a three-to-five-year effort to visit non-drop-off sites in order to increase awareness of the program among retailers. Plans for the visits include providing updated outreach materials, checking site staff familiarity with the program, and observing whether the PaintCare fee is being applied to covered products. During these visits, staff will also invite retailers and other locations (recycling facilities, solid waste transfer stations) to participate in the program as drop-off sites.



City/Town	Site Name	Address	Туре	Gallons
1. Year-Round	Sites			3,009,154
Alameda Count	y (32)			
Alameda	Kelly-Moore	649 Pacific Ave	Retail	670
Albany	Kelly-Moore	969 San Pablo Ave	Retail	7,410
Berkeley	Outdoor Supply Hardware	1025 Ashby Ave	Retail	557
Castro Valley	Kelly-Moore	3090 Castro Valley Blvd	Retail	2,236
Dublin	Kelly-Moore	6694 Amador Plaza Rd	Retail	1,660
Fremont	Sherwin-Williams	39201 Farwell Dr	Retail	215
Fremont	Dale Hardware	3700 Thornton Ave	Retail	476
Fremont	Kelly-Moore	3954 Decoto Rd	Retail	1,698
Fremont	City of Fremont HHW	41149 Boyce Rd	HHW Facility	26,996
Fremont	Kelly-Moore	4640 Auto Mall Pkwy	Retail	2,990
Hayward	Dunn-Edwards	22470 Foothill Blvd	Retail	421
Hayward	Kelly-Moore	28722 Mission Blvd	Retail	1,058
Hayward	Sherwin-Williams	20911 Foothill Blvd	Retail	3,568
Hayward	Alameda County HHW Facility	2091 W Winton Ave	HHW Facility	16,129
Livermore	Kelly-Moore	3981 1st St	Retail	5,447
Livermore	Sherwin-Williams (New Dec 2022)	2155 Las Positas Ct	Retail	0
Livermore	Alameda County HHW Facility	5584 La Ribera St	HHW Facility	19,713
Livermore	Creative Paint	900 Bluebell Dr	Retail	871
Livermore	Westlake Hardware	1450 1st St	Retail	205
Oakland	PPG Paints	3356 Piedmont Ave	Retail	902
Oakland	Kelly-Moore	4156 Telegraph Ave	Retail	6,406
Oakland	Kelly-Moore	4917 International Blvd	Retail	1,290
Oakland	Sherwin-Williams	559 66th Ave	Retail	1,999
Oakland	Alameda County HHW Facility	2100 E 7th St	HHW Facility	54,667
Oakland	Laurel Ace Hardware (New Dec 2022)	4024 Macarthur Blvd	Retail	0
Oakland	Habitat ReStore Oakland	9235 San Leandro St	Reuse Store	1,575
Oakland	Cole Hardware	5533 College Ave	Retail	276
Pleasanton	Kelly-Moore	4877 Hopyard Rd	Retail	4,962
Pleasanton	Pleasanton Garbage Service	3110 Busch Rd	Transfer Station	3,229

		,		
City/Town	Site Name	Address	Туре	Gallons
San Leandro	Creative Paint	1120 Davis St	Retail	1,360
San Leandro	Outdoor Supply Hardware	300 Floresta Blvd	Retail	286
San Lorenzo	Kelly-Moore	15611 Hesperian Blvd	Retail	2,360
Amador County (2	2)			
lone	Amador County HHW Facility	6500 Buena Vista Rd	HHW Facility	4,275
Jackson	Kelly-Moore	11990 W Highway 88	Retail	786
Butte County (9)				
Chico	Kelly-Moore	1221 Mangrove Ave	Retail	1,158
Chico	Sherwin-Williams	2412 Cohasset Rd	Retail	3,033
Chico	Habitat Restore Chico	220 Meyers St	Reuse Store	3,160
Chico	Butte County HHWCF	1101 Marauder St	HHW Facility	0
Chico	Westlake Hardware	231 W East Ave	Retail	239
Gridley	Ord Ranch Road Transfer Station	119 Ord Ranch Rd	Transfer Station	326
Oroville	Better Deal Exchange	1845 Mitchell Ave	Retail	221
Oroville	Visions Environmental	4801 Feather River Blvd	Paint Recycler	940
Oroville	Recology Butte Colusa Counties HHW Facility	2720 S 5th Ave	HHW Facility	0
Calaveras County	(2)			
Arnold	Arnold Ace Home Center - Ebbetts Pass Lumber	981 Blagen Rd	Retail	352
Milton	Rock Creek Solid Waste and HHW Facility	12021 Hunt Rd	HHW Facility	6,609
Colusa County (1)				
Maxwell	Maxwell Transfer Station	3852 Old Highway 99W	Transfer Station	850
Contra Costa Cou	nty (21)			
Antioch	Kelly-Moore	1014 Fitzuren Rd	Retail	2,490
Antioch	Sherwin-Williams	4102 Lone Tree Way	Retail	1,455
Antioch	Sherwin-Williams	3505 Deer Valley Rd	Retail	767
Brentwood	Kelly-Moore	2480 Sand Creek Rd	Retail	3,119
Clayton	Sherwin-Williams	5443 Clayton Rd	Retail	1,368
Concord	PPG Paints	2260 Commerce Ave	Retail	141

City/Town	Site Name	Address	Туре	Gallons
Concord	Sherwin-Williams	1241 Diamond Way	Retail	798
Concord	Sherwin-Williams	1776 Arnold Industrial Way	Retail	1,388
Concord	Outdoor Supply Hardware	5424 Ygnacio Valley Rd	Retail	324
El Cerrito	RecycleMore El Cerrito Satellite HHW Facility	7501 Schmidt Ln	HHW Facility	5,411
Martinez	Central Contra Costa County Sanitary District HHW Facility	4797 Imhoff Pl	HHW Facility	75,250
Moraga	Outdoor Supply Hardware	1550 Canyon Rd	Retail	572
Pinole	Westlake Hardware	1440 Fitzgerald Dr	Retail	467
Pittsburg	Delta Diablo HHW Facility	2550 Pittsburg Antioch Hwy	HHW Facility	19,839
Pleasant Hill	Dunn-Edwards	555 Contra Costa Blvd	Retail	406
Pleasant Hill	Kelly-Moore	1725 Contra Costa Blvd	Retail	4,770
Pleasant Hill	Westlake Hardware (New Dec 2022)	1530 Contra Costa Blvd	Retail	0
Richmond	West Contra Costa HHW Facility	101 Pittsburg Ave	HHW Facility	20,620
San Pablo	Kelly-Moore	14500 San Pablo Ave	Retail	3,424
Walnut Creek	Kelly-Moore	2700 N Main St	Retail	4,547
Walnut Creek	Walnut Creek Hardware	2044 Mt Diablo Blvd	Retail	1,061
Del Norte County	(1)			
Crescent City	Del Norte County Transfer Station	1700 State St	HHW Facility	1,552
El Dorado County	(11)			
Cameron Park	Churchills Do It Best Hardware	2514 Cameo Dr	Retail	903
El Dorado Hills	El Dorado Hills Fire Station HHW Facility	3670 Bass Lake Rd	HHW Facility	534
El Dorado Hills	Sherwin-Williams	1091 White Rock Rd	Retail	1,794
El Dorado Hills	Kelly-Moore	8220 Saratoga Way	Retail	1,349
El Dorado Hills Meyers	Kelly-Moore Meeks Lumber and Hardware	8220 Saratoga Way 2970 Hwy 50	Retail Retail	·
	•	- ,		124
Meyers	Meeks Lumber and Hardware	2970 Hwy 50	Retail	1,349 124 805 16,979
Meyers Placerville	Meeks Lumber and Hardware Sherwin-Williams	2970 Hwy 50 693 Main St	Retail Retail	124 805
Meyers Placerville Placerville	Meeks Lumber and Hardware Sherwin-Williams El Dorado Disposal HHW Facility	2970 Hwy 50 693 Main St 4100 Throwita Way	Retail Retail HHW Facility	124 805 16,979 330
Meyers Placerville Placerville South Lake Tahoe	Meeks Lumber and Hardware Sherwin-Williams El Dorado Disposal HHW Facility Kelly-Moore	2970 Hwy 50 693 Main St 4100 Throwita Way 2317 Lake Tahoe Blvd	Retail Retail HHW Facility Retail	124 805 16,979

City/Town	Site Name	Address	Туре	Gallons
Fresno County	(20)			
Clovis	Dunn-Edwards	1710 Clovis Ave	Retail	2,088
Clovis	Kelly-Moore	295 N Clovis Ave	Retail	874
Clovis	Clovis ABOP Facility	79 N Sunnyside Ave	Other	847
Coalinga	Coalinga Hardware	109 N 5th St	Retail	278
Firebaugh	Firebaugh Hardware and Lumber Company	1680 N St	Retail	164
Fowler	Fowler Ace Hardware	113 E Main St	Retail	80
Fresno	Dunn-Edwards	4916 N Blackstone Ave	Retail	1,960
Fresno	Sherwin-Williams	6584 N Blackstone Ave	Retail	4,787
Fresno	PPG Paints	6679 N Blackstone Ave	Retail	484
Fresno	Kelly-Moore	4295 N Blackstone Ave	Retail	441
Fresno	Sherwin-Williams	4424 N Blackstone Ave	Retail	1,318
Fresno	Sherwin-Williams	5459 E Lamona Ave	Retail	475
Fresno	Westlake Hardware	1536 E Champlain Dr	Retail	1,160
Fresno	Environmental Compliance Center (Fresno County Permanent HHW	1327 W Dan Ronquillo Dr	HHW Facility	0
Prather	Canyon Fork Ace Hardware	29181 Auberry Rd	Retail	344
Reedley	Reedley Lumber and Ace Hardware	1547 G St	Retail	104
Reedley	Golden Valley Ace Hardware	975 E Manning Ave	Retail	422
San Joaquin	Harralson Hardware	21959 W Colorado Rd	Retail	59
Sanger	Sanger Paint Supply	730 N St	Retail	533
Selma	Nelsons Ace Hardware	2051 High St	Retail	347
Glenn County ((1)			
Artois	Glenn County Transfer Station	5700 County Rd 33	Transfer Station	1,840
Humboldt Cou	nty (5)			
Eureka	PPG Paints	600 J St	Retail	1,453
Eureka	Sherwin-Williams	707 E St	Retail	2,167
Eureka	Humboldt County HHWCF	1059 W Hawthorne St	HHW Facility	12,975
Fortuna	Recology Eel River	965 Riverwalk Dr	Transfer Station	2,500
Redway	Redway Transfer Station	3810 Conservation Camp Rd	Transfer Station	476

City/Town	Site Name	Address	Туре	Gallons
Imperial Count	zy (2)			
El Centro	Sherwin-Williams	1950 S 4th St	Retail	233
Imperial	Sherwin-Williams	2413 Marshall Rd	Retail	630
Inyo County (1)			
Bishop	High Country Lumber	444 S Main St	Retail	669
Kern County (2	24)			
Bakersfield	Dunn-Edwards	3929 Ming Ave	Retail	259
Bakersfield	PPG Paints	3000 Brundage Ln	Retail	0
Bakersfield	Sherwin-Williams	3300 Wible Rd	Retail	341
Bakersfield	Kern County Bakersfield Special Waste Facility	4951 Standard St	HHW Facility	22,518
Bakersfield	Bakersfield Paint and Wallpaper	3500 Wible Rd	Retail	679
Bakersfield	Sequoia Paint Company	700 Baker St	Retail	169
Bakersfield	Sherwin-Williams	2660 Oswell St	Retail	869
Bakersfield	Dunn-Edwards	9680 Hageman Rd	Retail	822
Bakersfield	Bena Sanitary Landfill	2951 Neumarkel Rd	Landfill	2,786
Bakersfield	Bakersfield Paint	3435 Landco Dr	Retail	668
Bakersfield	Habitat Restore Golden Empire	5101 White Ln	Reuse Store	765
Boron	Boron Landfill	11400 Boron Ave	Landfill	47
Delano	McFarland Delano Transfer Station	11249 Stradley Ave	Transfer Station	679
Glennville	Glennville Transfer Station	9301 Highway 155	Transfer Station	0
Keene	Keene Transfer Station	29592 Woodford-Tehachapi Rd	Transfer Station	0
Kernville	Kern Valley Transfer Station	6092 Wulstein Ave	Transfer Station	782
Lebec	Lebec Transfer Station	300 Landfill Rd	Transfer Station	540
Randsburg	Randsburg Onsite Bin	38155 Goler Rd	Transfer Station	0
Ridgecrest	Kern County Ridgecrest Special Waste Facility	3301 W Bowman Rd	HHW Facility	1,892
Shafter	Shafter Wasco Sanitary Landfill	17621 Scofield Ave	Landfill	2,404
Taft	Coopers True Value Home Center	407 9th St	Retail	283
Taft	Taft Sanitary Landfill	13351 Elk Hills Rd	Landfill	411
Tehachapi	Tehachapi Sanitary Landfill	12001 Tehachapi Blvd	Landfill	1,037
Twin Oaks	Loraine Twin Oaks Transfer Station	34007 Sand Canyon Rd	Transfer Station	0

City/Town	Site Name	Address	Туре	Gallons
Kings County (1)				
Lemoore	Lemoore True Value Hardware	217 West D St	Retail	39
Lake County (4)				
Clearlake	South Lake Refuse and Recycling	16015 Davis Ave	Transfer Station	1,465
Lakeport	Plaza Paint and Supplies	555 S Main St	Retail	981
Lakeport	Lake County Waste Solutions HHW Facility	230 Soda Bay Rd	HHW Facility	9,994
Middletown	Hardesters Market and Hardware	21088 Calistoga Rd	Retail	47
Lassen County (2	2)			
Susanville	Susanville Paint Center (Closed 3/31/23)	2217 Main St	Retail	811
Susanville	Susanville Ace Hardware	2950 Main St	Retail	285
Los Angeles Cou	nty (115)			
Agoura Hills	Agoura Paint	29130 Roadside Dr	Retail	1,216
Agoura Hills	Dunn-Edwards	28601 Canwood St	Retail	2,305
Alhambra	Dunn-Edwards	1435 W Valley Blvd	Retail	1,846
Artesia	Dunn-Edwards	11645 South St	Retail	4,328
Artesia	Sherwin-Williams	11405 Artesia Blvd	Retail	1,062
Artesia	Shilpark Paint	11521 Artesia Blvd	Retail	1,306
Azusa	Acrylatex Coatings and Recycling	1001 W Kirkwall Rd	Paint Recycler	59,686
Burbank	Sherwin-Williams	814 N Victory Blvd	Retail	2,294
Burbank	Dunn-Edwards	2420 W Burbank Blvd	Retail	2,497
Burbank	Catalina Paints	1223 W Flower St	Retail	552
Canoga Park	Catalina Paints	6941 Topanga Canyon Blvd	Retail	837
Canoga Park	Dunn-Edwards	7003 Topanga Canyon Blvd	Retail	4,714
Canoga Park	Sherwin-Williams	6849 Topanga Canyon Blvd	Retail	1,991
Canyon Country	Sherwin-Williams	21021 Soledad Canyon Rd	Retail	2,237
Canyon Country	Dunn-Edwards	18934 Soledad Canyon Rd	Retail	2,113
Chatsworth	Sherwin-Williams	10230 Mason Ave	Retail	1,015
City of Industry	Sherwin-Williams	1165 Wright Way	Retail	486
Commerce	Sherwin-Williams	5461 Telegraph Rd	Retail	513

City/Town	Site Name	Address	Туре	Gallons
Culver City	Dunn-Edwards	5777 W Washington Blvd	Retail	4,850
Culver City	Sherwin-Williams	11513 Jefferson Blvd	Retail	1,133
Culver City	Shilpark Paint	4366 Sepulveda Blvd	Retail	2,371
Downey	Sherwin-Williams	9788 Firestone Blvd	Retail	1,766
Encino	Dunn-Edwards	15630 Ventura Blvd	Retail	2,104
Gardena	Sherwin-Williams	17500 S Main St	Retail	577
Glendale	Dunn-Edwards	501 E Broadway	Retail	2,808
Glendale	Sherwin-Williams	1000 E Colorado St	Retail	572
Glendale	Glendale Environmental Management Center HHW Facility	780 Flower St	HHW Facility	6,653
Glendora	Dunn-Edwards	630 S Grand Ave	Retail	4,497
Glendora	Mission Ace Hardware	531 S Glendora Ave	Retail	1,204
Glendora	Sherwin-Williams	651 S Grand Ave	Retail	807
Glendora	Montage Paint	600 W Route 66	Retail	170
Hermosa Beach	Dunn-Edwards	2775 Pacific Coast Hwy	Retail	2,403
Hollywood	Anawalt Do it Best Lumber	1001 N Highland Ave	Retail	364
La Crescenta	Westlake Hardware	3100 Foothill Blvd	Retail	1,091
Lancaster	Sherwin-Williams	1206 Commerce Center Dr	Retail	415
Lancaster	PPG Paints	43639 10th St W	Retail	255
Lancaster	City of Lancaster ABOP	615 W Ave H	Transfer Station	9,277
Lawndale	Dunn-Edwards	15300 Hawthorne Blvd	Retail	3,851
Lawndale	Vista Paint	16325 Hawthorne Blvd	Retail	1,331
Lawndale	Shilpark Paint	15617 Hawthorne Blvd	Retail	6,827
Lawndale	PPG Paints	16401 Hawthorne Blvd	Retail	122
Long Beach	Dunn-Edwards	2533 N Lakewood Blvd	Retail	5,583
Long Beach	Vista Paint	3405 E Artesia Blvd	Retail	1,644
Long Beach	Sherwin-Williams	2925 N Bellflower Blvd	Retail	2,104
Long Beach	Smith Paint	2091 E Spring St	Retail	5,360
Los Angeles	Dunn-Edwards	11710 Santa Monica Blvd	Retail	2,919
Los Angeles	Dunn-Edwards	2001 S Hoover St	Retail	6,076
Los Angeles	Dunn-Edwards	7064 W Sunset Blvd	Retail	1,632
Los Angeles	Sherwin-Williams	805 N Highland Ave	Retail	1,101
Los Angeles	Sherwin-Williams	1367 Venice Blvd	Retail	1,430

City/Town	Site Name	Address	Туре	Gallons
Los Angeles	Sherwin-Williams	1790 Westwood Blvd W	Retail	868
Los Angeles	Sherwin-Williams	883 N Western Ave	Retail	1,171
Los Angeles	Sherwin-Williams	126 S Vermont Ave	Retail	537
Los Angeles	Sherwin-Williams	1404 S La Cienega Blvd W	Retail	1,973
Los Angeles	Anawalt Lumber	11060 W Pico Blvd	Retail	685
Los Angeles	Dunn-Edwards	401 S Vermont Ave	Retail	843
Los Angeles	LAG SAFE Center HHW Facility	4600 Colorado Blvd	HHW Facility	26,764
Los Angeles	UCLA SAFE Center HHW Facility	550 Charles E Young Dr	HHW Facility	11,713
Los Angeles	Washington SAFE Center HHW Facility	2649 E Washington Blvd	HHW Facility	13,506
Los Angeles	Shilpark Paint	11240 W Olympic Blvd	Retail	5,500
Los Angeles	Westlake Hardware	2020 S Bundy Dr	Retail	913
Los Angeles	Mega Paints	1655 W Washington Blvd	Retail	721
Malibu	Malibu Hardware and Supply	3730 Cross Creek Rd	Retail	264
Marina Del Rey	Dunn-Edwards	4082 Lincoln Blvd	Retail	2,043
Maywood	Dunn-Edwards	4869 E Slauson Ave	Retail	1,488
Mission Hills	Dunn-Edwards	15335 Chatsworth St	Retail	3,854
Mission Hills	Vista Paint	11034 Sepulveda Blvd	Retail	2,092
North Hills	Sherwin-Williams	8311 Haskell Ave	Retail	1,026
North Hollywood	Dunn-Edwards	12861 Sherman Way	Retail	2,379
North Hollywood	Catalina Paint Factory	7107 Radford Ave	Retail	1,639
North Hollywood	Sherwin-Williams	11305 Magnolia Ave	Retail	1,123
North Hollywood	Marks Paint Store	4830 Vineland Ave	Retail	790
Northridge	Dunn-Edwards	9167 Reseda Blvd	Retail	2,709
Northridge	Balboa SAFE Center HHW Facility	10241 Balboa Blvd	HHW Facility	29,379
Norwalk	Dunn-Edwards	12125 Imperial Hwy	Retail	2,149
Palmdale	Dunn-Edwards	736 W Rancho Vista Blvd	Retail	2,048
Palmdale	Sherwin-Williams	550 W Avenue P	Retail	215
Palmdale	Antelope Valley Public Landfill HHW Facility	1200 W City Ranch Rd	HHW Facility	8,559
Paramount	Sherwin-Williams	7613 Somerset Blvd	Retail	201
Pasadena	Catalina Paints	456 S Rosemead Blvd	Retail	1,263
Pasadena	Dunn-Edwards	3897 E Colorado Blvd	Retail	7,539
Pasadena	Sherwin-Williams	3262 E Colorado Blvd	Retail	2,025

City/Town	Site Name	Address	Туре	Gallons
Pasadena	Vista Paint	30 S Rosemead Blvd	Retail	1,737
Playa Del Rey	Hyperion SAFE Center HHW Facility	7660 W Imperial Hwy	HHW Facility	28,874
Redondo Beach	Catalina Paints	1002 S Pacific Coast Hwy	Retail	953
Rosemead	Dunn-Edwards	3574 Rosemead Blvd	Retail	1,542
Rowland Heights	Dunn-Edwards	17536 Castleton St	Retail	2,252
San Dimas	Sherwin-Williams	762 W Arrow Hwy	Retail	1,113
San Gabriel	Mission Super Hardware	501 W Valley Blvd	Retail	458
San Pedro	Gaffey SAFE Center HHW Facility	1400 N Gaffey St	HHW Facility	28,500
San Pedro	Sherwin-Williams	603 S Gaffey St	Retail	997
Santa Clarita	Vista Paint	21010 Golden Triangle Rd	Retail	2,024
Santa Monica	Sherwin-Williams	816 Pico Blvd	Retail	1,581
Santa Monica	City of Santa Monica HHW Facility	2500 Michigan Ave	HHW Facility	424
Signal Hill	Sherwin-Williams	1000 E Willow St	Retail	1,154
Signal Hill	EDCO HHW Facility and Transfer Center HHWF	2755 California Ave	HHW Facility	21,575
South Pasadena	Westlake Hardware	452 Fair Oaks Ave	Retail	868
Stevenson Ranch	Dunn-Edwards	25520 The Old Rd	Retail	8,576
Sun Valley	Randall SAFE Center HHW Facility	11025 Randall St	HHW Facility	19,692
Torrance	Dunn-Edwards	4127 Pacific Coast Hwy	Retail	3,225
Torrance	Sherwin-Williams	1731 Crenshaw Blvd	Retail	2,238
Torrance	ShilPark Paint	23134 Normandie Ave	Retail	1,141
Van Nuys	Dunn-Edwards	6315 Sepulveda Blvd	Retail	5,731
Van Nuys	Sherwin-Williams	15725 Saticoy St	Retail	1,901
Van Nuys	PPG Paints	7554 Van Nuys Blvd	Retail	0
Van Nuys	Shilpark Paint	6254 Sepulveda Blvd	Retail	1,934
Van Nuys	Westlake Hardware	5960 Sepulveda Blvd	Retail	553
Venice	Vista Paint	132 Lincoln Blvd	Retail	572
West Covina	Dunn-Edwards	2824 E Garvey Ave S	Retail	2,107
West Covina	Sherwin-Williams	1705 W Garvey Ave N	Retail	432
West Covina	Sherwin-Williams	521 N Azusa Ave	Retail	733
West Hollywood	Anawalt Lumber	641 N Robertson Blvd	Retail	567
Whittier	Dunn-Edwards	14870 Whittier Blvd	Retail	2,113
Whittier	Sherwin-Williams	11211 Washington Blvd	Retail	2,337

City/Town				
Oity/ TOWII	Site Name	Address	Туре	Gallons
Woodland Hills	Vista Paint	22504 Ventura Blvd	Retail	1,771
Madera County (3	3)			
Chowchilla	Fairmead Landfill HHW Facility	21739 Rd 19	HHW Facility	2,493
Madera	Sherwin-Williams	1809 Howard Rd	Retail	601
Oakhurst	Ace Hardware	40596 Westlake Dr	Retail	2,251
Marin County (0)				
Marin County (9) Corte Madera		5784 Paradise Dr	Retail	E 002
Fairfax	Tamalpais Paint and Color Fairfax Lumber			5,892
		109 Broadway Blvd	Retail	410
Novato	Kelly-Moore	881 Olive Ave	Retail	3,500
Novato	Novato HHW Facility	7576 Redwood Blvd	HHW Facility	10,970
San Rafael	Dunn-Edwards	717 Francisco Blvd E	Retail	794
San Rafael	Kelly-Moore	601 Francisco Blvd E	Retail	2,467
San Rafael	Sherwin-Williams	444 Du Bois St	Retail	1,140
San Rafael	Marin Color Service	770 2nd St	Retail	4,746
San Rafael	Marin HHW Facility	565 Jacoby St	HHW Facility	39,137
Mariposa County	(1)			
Mariposa	Foster Ace Hardware	5188 CA Highway 49 N	Retail	004
		oros orringima, is it	rictun	324
·		0100 07111gay 1711	Retuil	324
Mendocino Coun	ty (4)	· ,		
·		38501 S Hwy 1	Retail	89
Mendocino Coun	ty (4)	· ,		
Mendocino Coun	ty (4) Gualala Building Supply	38501 S Hwy 1	Retail	89
Mendocino Coun Gualala Ukiah	ty (4) Gualala Building Supply Kelly-Moore	38501 S Hwy 1 217 E Gobbi St	Retail Retail	89 300
Mendocino Coun Gualala Ukiah Ukiah	Gualala Building Supply Kelly-Moore HazMobile HHW Facility Ukiah Transfer Station	38501 S Hwy 1 217 E Gobbi St 3200 Taylor Dr	Retail Retail HHW Facility	89 300 6,797
Mendocino Coun Gualala Ukiah Ukiah Ukiah	Gualala Building Supply Kelly-Moore HazMobile HHW Facility Ukiah Transfer Station	38501 S Hwy 1 217 E Gobbi St 3200 Taylor Dr	Retail Retail HHW Facility	89 300 6,797 0
Mendocino Coun Gualala Ukiah Ukiah Ukiah Ukiah Merced County (7)	ty (4) Gualala Building Supply Kelly-Moore HazMobile HHW Facility Ukiah Transfer Station	38501 S Hwy 1 217 E Gobbi St 3200 Taylor Dr 3151 Taylor Dr	Retail Retail HHW Facility Transfer Station	89 300 6,797 0
Mendocino Coun Gualala Ukiah Ukiah Ukiah Ukiah Los Banos	Gualala Building Supply Kelly-Moore HazMobile HHW Facility Ukiah Transfer Station 7) Sherwin-Williams	38501 S Hwy 1 217 E Gobbi St 3200 Taylor Dr 3151 Taylor Dr	Retail Retail HHW Facility Transfer Station Retail	89 300 6,797 0 375
Mendocino Coun Gualala Ukiah Ukiah Ukiah Ukiah Los Banos Los Banos	Gualala Building Supply Kelly-Moore HazMobile HHW Facility Ukiah Transfer Station 7) Sherwin-Williams Billy Wright Landfill HHW Facility	38501 S Hwy 1 217 E Gobbi St 3200 Taylor Dr 3151 Taylor Dr 2260 E Pacheco Blvd 17173 S Billy Wright Rd	Retail Retail HHW Facility Transfer Station Retail HHW Facility	89 300 6,797
Mendocino Coun Gualala Ukiah Ukiah Ukiah Merced County (7) Los Banos Los Banos Merced	Gualala Building Supply Kelly-Moore HazMobile HHW Facility Ukiah Transfer Station 7) Sherwin-Williams Billy Wright Landfill HHW Facility Kelly-Moore	38501 S Hwy 1 217 E Gobbi St 3200 Taylor Dr 3151 Taylor Dr 2260 E Pacheco Blvd 17173 S Billy Wright Rd 1637 V St	Retail Retail HHW Facility Transfer Station Retail HHW Facility Retail	375 0 718

Sites with no g	ganons did not have paint picked up during	the reporting year or had paint of	nisolidated at allottier	Site.
City/Town	Site Name	Address	Туре	Gallons
Merced	ACTenviro Merced Transfer Station	265 Riggs Ave	Transfer Station	2,762
Modoc County (4	4)			
Alturas	Alturas Transfer Station	16135 County Rd 60	Transfer Station	318
Lake City	Lake City Transfer Station	100 County Rd 15C	Transfer Station	119
Lookout	Lookout Transfer Station	100 County Rd 93B	Transfer Station	62
Newell	Newell Transfer Station	250 County Rd 178	Transfer Station	0
Mono County (10))			
Benton	Benton Landfill and Transfer Station HHW Facility	400 Christie Ln	HHW Facility	0
Bishop	Paradise Transfer Station HHW Facility	9749 Lower Rock Creek Rd	HHW Facility	0
Bridgeport	Bridgeport Landfill and Transfer Station HHW Facility	50 Garbage Pit Rd	HHW Facility	0
Chalfant	Chalfant Landfill and Transfer Station HHW Facility	500 Locust St	HHW Facility	0
Coleville	Walker Landfill and Transfer Station HHW Facility	280 Offal Rd	HHW Facility	0
Crowley Lake	Benton Crossing Landfill HHW Facility (Closed Dec 22)	899 Pit Rd	HHW Facility	2,841
Lee Vining	Pumice Valley Landfill and Transfer Station HHW Facility	200 Dross Rd	HHW Facility	0
Mammoth Lakes	High Country Lumber	243 Sierra Manor Rd	Retail	0
Mammoth Lakes	Alpine Paint Mammoth Lakes	89 Laurel Mountain Rd	Retail	459
Mammoth Lakes	Mammoth Disposal Transfer Station ABOP	59 Commerce Dr	Transfer Station	968
Monterey County	<i>ı</i> (10)			
Marina	Monterey Regional Waste Management District HHW Facility	14201 Del Monte Blvd	HHW Facility	15,272
Pacific Grove	Kelly-Moore	150 Country Club Gate Center	Retail	1,113
Salinas	Dunn-Edwards	1487 N Davis Rd	Retail	665
Salinas	Kelly-Moore	260 Griffin St	Retail	2,574
Salinas	Sherwin-Williams	222 N Main St	Retail	1,262
Salinas	Salinas Valley Solid Waste Authority HHWF	1104 Madison Ln	HHW Facility	1,226
Seaside	Kelly-Moore	1201 Fremont Blvd	Retail	3,612
Seaside	Sherwin-Williams	1121 Military Ave	Retail	4,054

Sites with	no ganons did not have paint picked up dun	ing the reporting year of had paint of	onsolidated at another	SILC.
City/Town	Site Name	Address	Туре	Gallons
Seaside	Habitat ReStore Seaside	4230 Gigling Rd	Reuse Store	92
Soledad	Soledad Hardware and Lumber	900 Front St	Retail	0
Napa County	(8)			
American Canyo	on Napa-Vallejo HHW Facility	889A Devlin Rd	HHW Facility	23,643
Calistoga	Clover Flat Landfill	4380 Silverado Trail	Landfill	2,083
Napa	Kelly-Moore	3199 Jefferson St	Retail	6,050
Napa	Devine Paint Center	971 Lincoln Av	Retail	1,948
Napa	The Paint Works	3213 Jefferson St	Retail	927
Napa	Berryessa Garbage Service	7400 Steele Canyon Rd	Transfer Station	191
Napa	Outdoor Supply Hardware	3980 Bel Aire Plaza	Retail	563
St Helena	The Paint Works	1078 Fulton Ln	Retail	1,302
Nevada Count	ty (7)			
Grass Valley	B and C True Value	2032 Nevada City Hwy	Retail	1,318
Grass Valley	Knights Paint	1219 Sutton Way	Retail	2,529
Grass Valley	McCourtney Road Transfer Station HHW Facility	14741 Wolf Mountain Rd	HHW Facility	12,135
Truckee	Mountain Hardware and Sports	11320 Donner Pass Rd	Retail	2,438
Truckee	Kelly-Moore	40153 Truckee Airport Rd	Retail	671
Truckee	Truckee Paint Mart	10929 Industrial Way	Retail	14,274
Truckee	Mountain Hardware and Sports	10001 Soaring Way	Retail	551
Orange Count	y (59)			
Anaheim	Dunn-Edwards	1301 S State College Blvd	Retail	3,814
Anaheim	Sherwin-Williams	1133 N Kraemer Blvd	Retail	1,859
Anaheim	PPG Paints	1889 E Ball Rd	Retail	828
Anaheim	Sherwin-Williams	517 S Euclid St	Retail	951
Anaheim	Orange County Anaheim Collection Center HHW Facility	1071 N Blue Gum St	HHW Facility	64,633
Anaheim	Sherwin-Williams	5616 E Santa Ana Canyon Rd	Retail	912
Anaheim	Dunn-Edwards	5725 E Santa Ana Canyon Rd	Retail	1,813
Buena Park	Dunn-Edwards	7540 Orangethorpe Ave	Retail	4,392
Buena Park	Sherwin-Williams	8061 Orangethorpe Ave	Retail	387
Costa Mesa	Dunn-Edwards	1835 Newport Blvd	Retail	3,294

City/Town	Site Name	Address	Туре	Gallons
Costa Mesa	Dunn-Edwards	3015 Bristol St	Retail	5,721
Costa Mesa	Vista Paint	2931 Bristol St	Retail	6,805
Costa Mesa	Sherwin-Williams	2338 Harbor Blvd	Retail	1,024
Dana Point	Sherwin-Williams	34222 Doheny Park Rd	Retail	1,554
Fountain Valley	Dunn-Edwards	18060 Brookhurst St	Retail	2,489
Fountain Valley	Sherwin-Williams	18295 Euclid St	Retail	410
Fullerton	Vista Paint	2020 E Orangethorpe Ave	Retail	5,635
Fullerton	Dunn-Edwards	1440 S Harbor Blvd	Retail	2,217
Fullerton	Sherwin-Williams	1107 S Harbor Blvd	Retail	875
Garden Grove	Shilpark Paint	9001 Garden Grove Blvd	Retail	1,265
Garden Grove	Sherwin-Williams	12852 Brookhurst St	Retail	688
Garden Grove	Dunn-Edwards	13011 Brookhurst St	Retail	3,961
Huntington Beach	Sherwin-Williams	17171 Beach Blvd	Retail	1,043
Huntington Beach	Vista Paint	17445 Beach Blvd	Retail	3,042
Huntington Beach	Crown Ace Hardware	9045 Adams Ave	Retail	620
Huntington Beach	Sherwin-Williams	7450 Edinger Ave	Retail	762
Huntington Beach	Orange County Huntington Beach Collection Center HHW Facility	17121 Nichols St	HHW Facility	44,079
Irvine	Dunn-Edwards	16191 Lake Forest Dr	Retail	5,545
Irvine	Orange County Irvine Collection Center HHW Facility	6411 Oak Canyon Rd	HHW Facility	46,280
Irvine	Sherwin-Williams	15475 Jeffrey Rd	Retail	916
La Habra	Sherwin-Williams	1620 W Whittier Blvd	Retail	1,724
Laguna Beach	Sherwin-Williams	664 N Coast Highway	Retail	747
Laguna Hills	Sherwin-Williams	25352 Cabot Rd	Retail	1,988
Laguna Niguel	Vista Paint	27450 Alicia Pkwy	Retail	3,121
Lake Forest	Sherwin-Williams	22500 Muirlands Blvd	Retail	634
Mission Viejo	Sherwin-Williams	25800 Jeronimo Rd	Retail	621
Mission Viejo	Vista Paint	24164 Alicia Pkwy	Retail	2,503
Orange	Dunn-Edwards	1915 N Tustin St	Retail	2,261
Orange	Vista Paint	2341 N Tustin St	Retail	5,857
Placentia	Dunn-Edwards	1575 N Placentia Ave	Retail	2,463
Placentia	Sherwin-Williams	1290 E Yorba Linda Blvd	Retail	1,170

1,009

Retail

CALIFORNIA PAINTCARE SITES IN 2022

Sites with no gallons did not have paint picked up during the reporting year or had paint consolidated at another site.

City/Town	Site Name	Address	Туре	Gallons
Rancho Santa Margarita	Dunn-Edwards	30102 Santa Margarita Pkwy	Retail	5,494
Rancho Santa Margarita	Sherwin-Williams	22401 Antonio Pkwy	Retail	1,017
San Clemente	Dunn-Edwards	79 Via Pico Plaza	Retail	2,176
San Clemente	Sherwin-Williams	401 S El Camino Real	Retail	1,112
San Clemente	Shilpark Paint	1420 N El Camino Real	Retail	480
San Juan Capistra	ano Dunn-Edwards	32061 Camino Capistrano	Retail	5,423
San Juan Capistra	ano Vista Paint	31894 Plaza Dr	Retail	2,893
San Juan Capistra	ano Orange County San Juan Capistrano Collection Center HHW Facility	32250 La Pata Ave	HHW Facility	27,672
Santa Ana	Dunn-Edwards	521 W 17th St	Retail	2,802
Santa Ana	Vista Paint	2400 E 17th St	Retail	5,397
Santa Ana	Sherwin-Williams	1958 E Edinger Ave	Retail	1,377
Santa Ana	Sherwin-Williams	2201 N Tustin Ave	Retail	953
Seal Beach	Dunn-Edwards	12830 Seal Beach Blvd	Retail	2,935
Stanton	Vista Paint	8615 Katella Ave	Retail	1,098
Tustin	Dunn-Edwards	13662 Newport Ave	Retail	4,252
Tustin	Sherwin-Williams	1150 Irvine Blvd	Retail	1,094
Westminster	Dunn-Edwards	15261 Beach Blvd	Retail	3,957
Westminster	PPG Paints	15152 Golden West St	Retail	175
Placer County (14)			
Auburn	Sherwin-Williams	471 Grass Valley Hwy	Retail	1,210
Auburn	Warehouse Paints	200 Palm Ave	Retail	2,227
Auburn	Recology Auburn Placer	12305 Shale Ridge Rd	Transfer Station	6,175
Auburn	Kelly-Moore	483 Grass Valley Hwy	Retail	640
Auburn	Dunn-Edwards	431 Grass Valley Hwy	Retail	0
Rocklin	Kelly-Moore	4257 Rocklin Rd	Retail	3,548
Rocklin	Vista Paint	4445 Granite Dr	Retail	370
Roseville	Dunn-Edwards	1850 Douglas Blvd	Retail	1,076
Roseville	Kelly-Moore	1018 Douglas Blvd	Retail	2,210
Roseville	Sherwin-Williams	212 Harding Blvd	Retail	2,646

1000 Melody Ln

Roseville

Sherwin-Williams

Roseville Western Placer Waste Management Authority HHW Facility Tahoe City Tahoe City Ace Hardware and Lumber 715 River Rd Retail Truckee Eastern Regional Landfill Material Recovery Facility HHW Facility Plumas County (3) Blairsden Mountain Hardware and Sports 282 Bonta St Retail Chester Chester Paint Center 201 Main St Retail Quincy Quincy Paint Center 293 Lawrence St Retail Riverside County (41) Anza Anza Transfer Station 40329 Terwilliger Rd Transfer Station Beaumont Lamb Canyon Accumulation Facility 16411 Lamb Canyon Rd HHW Facility Beaumont Beaumont ABOP 16411 Lamb Canyon Rd Transfer Station Bermuda Dunes Dunn-Edwards 78078 Country Club Dr Retail	05.000
Tahoe City Tahoe City Ace Hardware and Lumber 715 River Rd Retail Truckee Eastern Regional Landfill Material Recovery Facility HHW Facility Plumas County (3) Blairsden Mountain Hardware and Sports 282 Bonta St Retail Chester Chester Paint Center 201 Main St Retail Quincy Quincy Paint Center 293 Lawrence St Retail Riverside County (41) Anza Anza Transfer Station 40329 Terwilliger Rd Transfer Station Beaumont Lamb Canyon Accumulation Facility 16411 Lamb Canyon Rd HHW Facility Beaumont Beaumont ABOP 16411 Lamb Canyon Rd Transfer Station Bermuda Dunes Dunn-Edwards 78078 Country Club Dr Retail	35,320
Recovery Facility HHW Facility Plumas County (3) Blairsden Mountain Hardware and Sports 282 Bonta St Retail Chester Chester Paint Center 201 Main St Retail Quincy Quincy Paint Center 293 Lawrence St Retail Riverside County (41) Anza Anza Transfer Station 40329 Terwilliger Rd Transfer Station Beaumont Lamb Canyon Accumulation Facility 16411 Lamb Canyon Rd HHW Facility Beaumont Beaumont ABOP 16411 Lamb Canyon Rd Transfer Station Bermuda Dunes Dunn-Edwards 78078 Country Club Dr Retail	932
Blairsden Mountain Hardware and Sports 282 Bonta St Retail Chester Chester Paint Center 201 Main St Retail Quincy Quincy Paint Center 293 Lawrence St Retail Riverside County (41) Anza Anza Transfer Station 40329 Terwilliger Rd Transfer Station Beaumont Lamb Canyon Accumulation Facility 16411 Lamb Canyon Rd HHW Facility Beaumont Beaumont ABOP 16411 Lamb Canyon Rd Transfer Station Bermuda Dunes Dunn-Edwards 78078 Country Club Dr Retail	3,021
Chester Chester Paint Center 201 Main St Retail Quincy Quincy Paint Center 293 Lawrence St Retail Riverside County (41) Anza Anza Transfer Station 40329 Terwilliger Rd Transfer Station Beaumont Lamb Canyon Accumulation Facility 16411 Lamb Canyon Rd HHW Facility Beaumont Beaumont ABOP 16411 Lamb Canyon Rd Transfer Station Bermuda Dunes Dunn-Edwards 78078 Country Club Dr Retail	
QuincyQuincy Paint Center293 Lawrence StRetailRiverside County (41)AnzaAnza Transfer Station40329 Terwilliger RdTransfer StationBeaumontLamb Canyon Accumulation Facility16411 Lamb Canyon RdHHW FacilityBeaumontBeaumont ABOP16411 Lamb Canyon RdTransfer StationBermuda DunesDunn-Edwards78078 Country Club DrRetail	243
Riverside County (41) Anza Anza Transfer Station 40329 Terwilliger Rd Transfer Station Beaumont Lamb Canyon Accumulation Facility 16411 Lamb Canyon Rd HHW Facility Beaumont Beaumont ABOP 16411 Lamb Canyon Rd Transfer Station Bermuda Dunes Dunn-Edwards 78078 Country Club Dr Retail	1,481
Anza Anza Transfer Station 40329 Terwilliger Rd Transfer Station Beaumont Lamb Canyon Accumulation Facility 16411 Lamb Canyon Rd HHW Facility Beaumont Beaumont ABOP 16411 Lamb Canyon Rd Transfer Station Bermuda Dunes Dunn-Edwards 78078 Country Club Dr Retail	749
Beaumont Lamb Canyon Accumulation Facility 16411 Lamb Canyon Rd HHW Facility Beaumont Beaumont ABOP 16411 Lamb Canyon Rd Transfer Station Bermuda Dunes Dunn-Edwards 78078 Country Club Dr Retail	
Beaumont Beaumont ABOP 16411 Lamb Canyon Rd Transfer Station Bermuda Dunes Dunn-Edwards 78078 Country Club Dr Retail	430
Bermuda Dunes Dunn-Edwards 78078 Country Club Dr Retail	490
·	8,083
	3,284
Blythe Inland Builders Supply 1224 W Hobson Way Retail	0
Cathedral City Dunn-Edwards 68-955 Perez Rd Retail	2,253
Cathedral City Sherwin-Williams 68-743 Perez Rd Retail	447
Cathedral City Edom Hill Transfer Station 70-100 Edom Hill Rd Transfer Station	296
Cathedral City Vista Paint 69048 E Palm Canyon Dr Retail	792
Coachella Coachella Transfer Station 87-011A Landfill Rd Transfer Station	3,089
Corona Dunn-Edwards 284 Dupont St Retail	2,543
Corona Vista Paint 1431 Rimpau Ave Retail	2,974
Corona Sherwin-Williams 284 Dupont St Retail	2,010
Hemet Sherwin-Williams 415 W Stetson Ave Retail	2,101
Idyllwild Idyllwild Transfer Station 28100 Saunders Meadow Rd Transfer Station	324
Indio Dunn-Edwards 81921 State Hwy 111 Retail	1,500
Indio Vista Paint 81940-B HWY 111 Retail	344
La Quinta Sherwin-Williams 79405 Hwy 111 Retail	1,360
Menifee Dunn-Edwards 26905 Newport Rd Retail	3,273
Moreno Valley Vista Paint 23030 Sunnymead Blvd Retail	1,662
Moreno Valley Dunn-Edwards 23050 Hemlock Ave Retail	•
Moreno Valley Moreno Valley ABOP 31125 Ironwood Ave Transfer Station	1,671

City/Town	Site Name	Address	Туре	Gallons
Moreno Valley	Sherwin-Williams	12625 Frederick St	Retail	536
Murrieta	Dunn-Edwards	26901 Jefferson Ave	Retail	3,770
Murrieta	Sherwin-Williams	26499 Jefferson Ave	Retail	2,467
Murrieta	Murrieta ABOP Facility	25315 Jefferson Ave	Other	7,427
Palm Desert	Sherwin-Williams	39745 Washington St	Retail	480
Palm Desert	Vista Paint	77920 Wolf Rd	Retail	294
Palm Desert	Sherwin-Williams	39760 Garand Ln	Retail	525
Palm Desert	PPG Paints	74-240 Hwy 111	Retail	459
Palm Desert	City of Palm Desert HHW Facility (Burrtec Recycle Center)	41-800 Corporate Way	HHW Facility	3,627
Palm Springs	Palm Springs HHW Facility	1100 Vella Rd	HHW Facility	11,184
Palm Springs	Dunn-Edwards	1424-1426 N Palm Canyon Dr	Retail	1,714
Riverside	Dunn-Edwards	6891 Indiana Ave	Retail	2,173
Riverside	PPG Paints	6655 Indiana Ave	Retail	295
Riverside	Agua Mansa HHW Facility	1780 Agua Mansa Rd	HHW Facility	9,976
Riverside	Sherwin-Williams	3570 Arlington Ave	Retail	1,502
Riverside	Sherwin-Williams	3770 Pierce St	Retail	192
Temecula	Sherwin-Williams	41662 Enterprise Cir N	Retail	365
Temecula	Vista Paint	27250 Madison Ave	Retail	2,451
Temecula	Sherwin-Williams	27355 Jefferson Ave	Retail	2,797
Sacramento Cou	unty (30)			
Carmichael	Kelly-Moore	4555 Manzanita Ave	Retail	2,139
Citrus Heights	Kelly-Moore	7841 Greenback Ln	Retail	2,495
Citrus Heights	Warehouse Paints	8113 Auburn Blvd	Retail	1,819
Citrus Heights	Sherwin-Williams	8067 Greenback Ln	Retail	843
Elk Grove	Kelly-Moore	10299 E Stockton Blvd	Retail	1,685
Elk Grove	Elk Grove Special Waste Collection Center HHW Facility	9255 Disposal Ln	HHW Facility	22,135
Folsom	Kelly-Moore	435 Blue Ravine Rd	Retail	2,074
Folsom	Sherwin-Williams	306 E Bidwell St	Retail	1,448
North Highlands	Sacramento County HHWCF North Area Recovery Station	4450 Roseville Rd	HHW Facility	23,311
Rancho Cordova	Dunn-Edwards	11521 Folsom Blvd	Retail	1,153

City/Town	Site Name	Address	Туре	Gallons
Rancho Cordova	Kelly-Moore	3068 Sunrise Blvd	Retail	1,449
Rancho Cordova	Sherwin-Williams	11076 Coloma Rd	Retail	720
Rancho Cordova	Vista Paint	11043 Folsom Blvd	Retail	2,671
Rancho Cordova	Warehouse Paints	2318 Gold River Rd	Retail	0
Sacramento	Dunn-Edwards	6770 Folsom Blvd	Retail	2,486
Sacramento	Emigh Ace Hardware	3555 El Camino Ave	Retail	1,258
Sacramento	PPG Paints (Moved May 2023)	2513 Arden Way	Retail	151
Sacramento	Kelly-Moore	2697 Florin Rd	Retail	2,280
Sacramento	Kelly-Moore (New Nov 2022)	5101 Raley Blvd	Retail	176
Sacramento	Kelly-Moore	6800 Folsom Blvd	Retail	1,732
Sacramento	Kelly-Moore	7810 Stockton Blvd	Retail	493
Sacramento	Sherwin-Williams	1200 Del Paso Rd	Retail	1,283
Sacramento	Sherwin-Williams	3119 Arden Way	Retail	1,440
Sacramento	Sherwin-Williams	5122 Madison Ave	Retail	985
Sacramento	Sherwin-Williams	1015 N Market Blvd	Retail	82
Sacramento	Visions Paint Recycling	4105 S Market Ct	Paint Recycler	48,786
Sacramento	Sacramento Recycling and Transfer Station HHW Facility	8491 Fruitridge Rd	HHW Facility	22,842
Sacramento	Kelly-Moore	2333 Arden Way	Retail	706
Sacramento	Dunn-Edwards (New Nov 2022)	7411 W Stockton Blvd #A-140	Retail	57
Sloughhouse	Kiefer Landfill HHW Facility	12701 Kiefer Blvd	HHW Facility	11,249
San Benito Cou	nty (2)			
Hollister	Hollister Paint	57 East St	Retail	1,172
Hollister	John Smith Landfill HHW Facility	2650 John Smith Rd	HHW Facility	2,974
San Bernardino	County (41)			
Apple Valley	Apple Valley HHW Facility	13450 Nomwaket Rd	HHW Facility	0
Barstow	Barstow Corp Yard HHW Facility	900 S Avenue H	HHW Facility	0
Big Bear	Public Service Yard HHW Facility	42040 Garstin Dr	HHW Facility	0
Big Bear City	Big Bear City Community Service District Paradise Maintenance Yard	417 Grenfall Ln	Transfer Station	209
Big Bear Lake	Big Bear Paint Center	42118 Big Bear Blvd	Retail	3,672
Big River	Big River Fire Station #17 ABOP	150260 Capistrano Way	Other	0

City/Town	Site Name	Address	Туре	Gallons
Chino	Chino Public Works Service Center HHW Facility	5050 Schaefer Ave	HHW Facility	0
Chino	Sherwin-Williams	11985 Central Ave	Retail	961
Chino Hills	Dunn-Edwards	3570 Grand Ave	Retail	2,359
Colton	Dunn-Edwards	1211 E Washington St	Retail	1,787
Fontana	City of Fontana HHW Facility	16454 Orange Way	HHW Facility	8,698
Hesperia	Sherwin-Williams	11938 Hesperia Rd	Retail	355
Hesperia	Hesperia Fire Station 303 HHW Facility	17443 Lemon St	HHW Facility	0
Joshua Tree	West of Flood Control Bldg HHW Facility	62499 29 Palms Hwy	HHW Facility	0
Lucerne Valley	County Fire Station 8 Lucerne Valley ABOP	33269 Old Woman Springs Rd	Other	0
Montclair	Sherwin-Williams	8955 Central Ave	Retail	1,498
Needles	Havasu Landing Fire Station #18 ABOP	148808 Havasu Lake Rd	Other	0
Ontario	Dunn-Edwards	2401 S Vineyard Ave	Retail	2,098
Ontario	Sherwin-Williams	151 Kettering Dr	Retail	368
Ontario	Vista Paint	2268 S Mountain Ave	Retail	717
Ontario	Shilpark Paint	2395 S Archibald Ave	Retail	193
Ontario	City of Ontario HHW Facility	1430 S Cucamonga Ave	HHW Facility	0
Ontario	Sherwin-Williams	2550 S Archibald Ave	Retail	401
Phelan	Mills True Value	3936 Phelan Rd	Retail	459
Rancho Cucamonga	Dunn-Edwards	12899 Foothill Blvd	Retail	3,077
Rancho Cucamonga	Vista Paint	11849 Foothill Blvd	Retail	1,496
Rancho Cucamonga	Rancho Cucamonga HHW Facility	8794 Lion St	HHW Facility	0
Redlands	Redlands City Yard HHW Facility	500 Kansas St at Park Ave	HHW Facility	0
Redlands	ACTenviro Redlands Transfer Station	600 Iowa St	Transfer Station	6,447
Rialto	City Maintenance Yard HHW Facility	246 S Willow Ave	HHW Facility	0
Rialto	Sherwin-Williams	1175 W Renaissance Pkwy	Retail	497
San Bernardino	Sherwin-Williams	1408 South E St	Retail	1,113
San Bernardino	Sherwin-Williams	1375 Camino Real Rd	Retail	697
San Bernardino	Vista Paint	414 Redlands Blvd	Retail	1,048
San Bernardino	San Bernardino International Airport HHW Facility	2824 East W St	HHW Facility	82,493
Upland	Dunn-Edwards	1256 W 7th St	Retail	2,728
Upland	Upland City Yard HHW Facility	1370 N Benson Ave	HHW Facility	0

VictorvilleDunn-Edwards12475 Mariposa RdRetailVictorvilleSan Bernardino County Fairgrounds HHW Facility14800 7th StHHW FWrightwoodMountain Hardware1390 Highway 2RetailYucaipaCrown Ace Hardware12157 5th StRetailSan Diego County (58)	877 Facility 0 174 1,142
HHW Facility Wrightwood Mountain Hardware 1390 Highway 2 Retail Yucaipa Crown Ace Hardware 12157 5th St Retail	174
Yucaipa Crown Ace Hardware 12157 5th St Retail	
	1,142
San Diego County (58)	
Carlsbad Sherwin-Williams 7040 Avenida Encinas Retail	1,420
Chula Vista Dunn-Edwards 1552 East H St Retail	1,866
Chula Vista Sherwin-Williams 45 N 4th Ave Retail	1,987
Chula Vista Vista Paint 15 N 4th Ave Retail	666
Chula Vista Sherwin-Williams 895 3rd Ave Retail	1,702
Chula Vista South Bay Regional HHW Facility 1800 Maxwell Rd HHW F	Facility 14,990
Coronado City of Coronado HHW Facility at 101 B Ave HHW F Public Services Facility	Facility 1,973
Del Mar Dunn-Edwards 2689 Via De La Valle Retail	7,973
El Cajon Sherwin-Williams 1604 N Magnolia Ave Retail	3,310
El Cajon Vista Paint 1220 N Magnolia Ave Retail	3,746
El Cajon Sherwin-Williams 1154 E Main St Retail	3,129
El Cajon El Cajon Transfer Station 1001 W Bradley Ave Transf	fer Station 4,857
El Cajon Dunn-Edwards 1255 E Main St Retail	2,258
Encinitas Sherwin-Williams 208 N El Camino Real Retail	6,078
Encinitas Vista Paint 270 N El Camino Real Retail	2,124
Encinitas Dunn-Edwards 237-245 N El Camino Real Retail	3,206
Escondido Dunn-Edwards 505 N Broadway Retail	4,429
Escondido Sherwin-Williams 615 N Escondido Blvd Retail	3,182
Escondido Sherwin-Williams 574 N Tulip St Retail	2,396
Escondido Vista Paint 602 N Escondido Blvd Retail	3,153
Escondido Escondido HHW Facility 1044 W Washington Ave HHW F	Facility 4,265
Escondido ACTEnviro Transfer Station 2010 W Mission Rd Transf	fer Station 2,302
La Jolla Sherwin-Williams 7477 Girard Ave Retail	1,191
La Mesa Dunn-Edwards 5250 Jackson Dr Retail	5,414
La Mesa Sherwin-Williams 8784 Grossmont Blvd Retail	1,200
Lemon Grove Sherwin-Williams 6941 Federal Blvd Retail	1,635

City/Town	Site Name	Address	Туре	Gallons
National City	Dunn-Edwards	1747 Sweetwater Rd	Retail	1,750
Oceanside	Sherwin-Williams	1793 Oceanside Blvd	Retail	3,895
Oceanside	Waste Management of North County	2880 Industry St	HHW Facility	8,484
Poway	Dunn-Edwards	12344 Poway Rd	Retail	3,010
Poway	Sherwin-Williams	13355 Midland Rd	Retail	2,715
Poway	City of Poway HHW Facility	12325 Crosthwaite Cir	HHW Facility	6,774
Ramona	Ramona HHW Facility	324 Maple St	HHW Facility	4,095
San Diego	Dunn-Edwards	3191 Sports Arena Blvd	Retail	4,962
San Diego	Dunn-Edwards	5180 Mission Blvd	Retail	3,391
San Diego	Dunn-Edwards	7347 Clairemont Mesa Blvd	Retail	3,889
San Diego	Dunn-Edwards	8400 Miramar Rd	Retail	4,610
San Diego	Sherwin-Williams	6625 Miramar Rd	Retail	4,576
San Diego	Sherwin-Williams	1220 Garnet Ave	Retail	1,583
San Diego	Sherwin-Williams	2231 Morena Blvd	Retail	4,158
San Diego	Sherwin-Williams	4925 Convoy St	Retail	1,504
San Diego	Sherwin-Williams	6080 Miramar Rd	Retail	6,234
San Diego	Vista Paint	5700 Kearny Villa Rd	Retail	1,642
San Diego	Sherwin-Williams	4802 Convoy St	Retail	4,158
San Diego	Sherwin-Williams	3301 El Cajon Blvd	Retail	5,681
San Diego	Sherwin-Williams	3677 Sports Arena Blvd	Retail	3,100
San Diego	Vista Paint	1228 Knoxville St	Retail	1,135
San Diego	HHW Transfer Facility for San Diego	5161 Convoy St	HHW Facility	21,731
San Diego	Dunn-Edwards	2011 El Cajon Blvd	Retail	4,097
San Diego	Habitat ReStore San Diego	8108 Mercury Ct	Reuse Store	300
San Diego	PPG Paints	8604 Miramar Rd	Retail	271
San Diego	Shilpark Paint	7630 Carroll Rd	Retail	754
Santee	Sherwin-Williams	9567 Mission Gorge Rd	Retail	5,095
Vista	Dunn-Edwards	1970-1972 Hacienda Dr	Retail	5,019
Vista	Vista Paint	611 Sycamore Ave	Retail	4,041
Vista	Sherwin-Williams	1919 W Vista Way	Retail	2,396
Vista	City of Vista HHW Facility	1145 E Taylor St	HHW Facility	24,694
Vista	Sherwin-Williams	2070 Hacienda Dr	Retail	2,605

City/Town	Site Name	Address	Туре	Gallons
San Francisco Co	ounty (22)			
San Francisco	Cole Hardware	2254 Polk St	Retail	1,237
San Francisco	Cole Hardware	70 4th St	Retail	241
San Francisco	Cole Hardware	956 Cole St	Retail	1,750
San Francisco	Dunn-Edwards	750 Bryant St	Retail	620
San Francisco	PPG Paints	548 7th St	Retail	2,947
San Francisco	Kelly-Moore	1020 Harrison St	Retail	7,306
San Francisco	Kelly-Moore	445 Taraval St	Retail	8,411
San Francisco	Kelly-Moore	565 S Van Ness Ave	Retail	8,951
San Francisco	Sherwin-Williams (New Dec 2022)	245 S Van Ness Ave	Retail	0
San Francisco	Sherwin-Williams	320 4th St	Retail	452
San Francisco	Creative Paint	5435 Geary Blvd	Retail	5,862
San Francisco	Kelly-Moore	701 Bayshore Blvd	Retail	3,308
San Francisco	Golden City Building Supply	1279 Pacific Ave	Retail	370
San Francisco	Brownies Hardware	1563 Polk St	Retail	653
San Francisco	Fredericksen Hardware	3029 Fillmore St	Retail	1,161
San Francisco	Cliffs Variety	479 Castro St	Retail	763
San Francisco	Center Hardware	3003 3rd St	Retail	881
San Francisco	Sherwin-Williams	1503A Sloat Blvd	Retail	2,907
San Francisco	Cole Hardware	345 9th St	Retail	291
San Francisco	Cole Hardware	627 Vallejo St	Retail	352
San Francisco	San Francisco HHW Facility - Recology	501 Tunnel Ave	HHW Facility	31,334
San Francisco	San Francisco Sash	2141 Mission St	Retail	90
San Joaquin Cou	inty (18)			
Escalon	True Value Farm Store (Closed Feb 2023)	1436 Main St	Retail	96
Escalon	Strands Ace Hardware	3360 McHenry Ave	Retail	705
Lathrop	Sherwin-Williams	15390 S Harlan Rd	Retail	998
Lodi	Kelly-Moore	350 E Kettleman Ln	Retail	2,182
Lodi	North County Recycling Center	17720 E Harney Ln	Transfer Station	0
Manteca	Kelly-Moore	210 S Main St	Retail	1,250
Manteca	Lovelace Transfer Station	2323 E Lovelace Rd	Transfer Station	0

City/Town	Site Name	Address	Type	Gallons
Manteca	Strand Ace Hardware	189 W Louise Ave	Retail	0
Ripon	Schempers Ace Hardware	150 N Wilma Ave	Retail	1,142
Stockton	Velvacon and Pittsburgh Paints	706 E Main St	Retail	794
Stockton	PPG Paints	2504 Monte Diablo Ave	Retail	301
Stockton	Kelly-Moore	2225 Monte Diablo Ave	Retail	566
Stockton	Kelly-Moore	3206 E Hammer Ln	Retail	560
Stockton	Sherwin-Williams	3304 E Hammer Ln	Retail	1,123
Stockton	San Joaquin County HHW Facility	7850 R A Bridgeford St	HHW Facility	51,191
Tracy	Kelly-Moore	2630 N Tracy Blvd	Retail	1,845
Tracy	Vans Ace Hardware	2695 N Tracy Blvd	Retail	1,956
Tracy	Dunn-Edwards	3380 N Tracy Blvd	Retail	357
	2 t - (04)			
San Luis Obispo (
Arroyo Grande	Miners Ace Hardware	186 Station Way	Retail	952
Arroyo Grande	Walmart	1168 W Branch St	Retail	197
Atascadero	Sherwin-Williams	5995 Entrada Ave	Retail	1,434
Atascadero	Miners Ace Hardware	9370 El Camino Real	Retail	342
Atascadero	Terra Paints	8384 El Camino Real	Retail	1,779
Atascadero	Chicago Grade Landfill HHW Facility	2290 Homestead Rd	HHW Facility	0
Atascadero	Home Depot	905 El Camino Real	Retail	1,661
Cambria	Cambria True Value Hardware	2345 Village Ln	Retail	442
Grover Beach	Miners Ace Hardware	1056 W Grand Ave	Retail	1,055
Grover Beach	Sherwin-Williams	1675 W Grand Ave	Retail	799
Los Osos	Miners Ace Hardware	1080 Los Osos Valley Rd	Retail	581
Morro Bay	Miners Ace Hardware	510 Atascadero Rd	Retail	899
Morro Bay	Morro Bay Wastewater Plant HHW Facility	160 Atascadero Rd	HHW Facility	21,591
Nipomo	Miners Ace Hardware	553 W Tefft St	Retail	256
Nipomo	Nipomo HHW Facility	509 Southland St	HHW Facility	0
Paso Robles	Sherwin-Williams	1313 Riverside Ave	Retail	1,704
Paso Robles	Walmart	180 Niblick Rd	Retail	110
Paso Robles	Kelly-Moore	611 Creston Rd	Retail	1,033
Paso Robles	Paso Robles Landfill HHW Facility	9000 Highway 46 E	HHW Facility	0

City/Town	Site Name	Address	Type	Gallons		
Paso Robles	Heritage Ranch Community Service District HHW Facility	4860 Heritage Rd	HHW Facility	0		
Paso Robles	Blakes True Value Home Center	1701 Riverside Ave	Retail	203		
Paso Robles	Outdoor Supply Hardware	2005 Theatre Dr	Retail	116		
Pismo Beach	Outdoor Supply Hardware	825 Oak Park Blvd	Retail	207		
San Luis Obispo	Sherwin-Williams	102 Cross St	Retail	1,061		
San Luis Obispo	Kelly-Moore	187 Tank Farm Rd	Retail	1,112		
San Luis Obispo	Miners Ace Hardware	2034 Santa Barbara Rd	Retail	949		
San Luis Obispo	Sherwin-Williams	3281 S Higuera St	Retail	2,280		
San Luis Obispo	Cold Canyon Landfill HHW Facility	2268 Carpenter Canyon Rd	HHW Facility	0		
San Luis Obispo	Home Depot	1551 Froom Ranch Way	Retail	1,690		
San Luis Obispo	Dunn-Edwards	205 Higuera St	Retail	565		
Templeton	Hewitt Hardware	428 S Main St	Retail	108		
San Mateo County (26)						

Belmont	Grays Paint and Wallpaper	601 Ralston Ave	Retail	3,249
Burlingame	Sherwin-Williams	1525 Rollins Rd	Retail	2,218
Burlingame	Grays Paint and Wallpaper	783 California Dr	Retail	3,890
Daly City	Dunn-Edwards	2201 Junipero Serra Blvd	Retail	2,495
Daly City	Sherwin-Williams	7298 Mission St	Retail	3,325
Daly City	Kelly-Moore	6835 Mission St	Retail	1,410
Half Moon Bay	Hassett Ace Ocean Shore Hardware	111 Main St	Retail	2,892
Millbrae	Kelly-Moore	1497 El Camino Real	Retail	3,638
Millbrae	Outdoor Supply Hardware	900 El Camino Real	Retail	409
Pacifica	Linda Mar Ace Home Center	560 San Pedro Ave	Retail	1,044
Pacifica	Recology of the Coast ABOP	1046 Palmetto Ave	Transfer Station	2,406
Redwood City	Kelly-Moore	1391 Woodside Rd	Retail	9,697
Redwood City	Hassett Ace	282 Woodside Plaza	Retail	981
Redwood City	Outdoor Supply Hardware	2110 Middlefield Rd	Retail	428
San Bruno	Recology of San Bruno ABOP	101 Tanforan Ave	Transfer Station	1,610
San Carlos	PPG Paints	476 Industrial Rd	Retail	224
San Carlos	South Bay Recycling ABOP	333 Shoreway Rd	Transfer Station	16,701
San Carlos	Kelly-Moore	320 Industrial Rd	Retail	2,621

432

360

2,318

1,530

2,032

1,121

650

12,376

13,181

495

452

9,931

858

246

101

347

0

CALIFORNIA PAINTCARE SITES IN 2022

Sites with no gallons did not have paint picked up during the reporting year or had paint consolidated at another site.					
City/Town	Site Name	Address	Туре	Gallons	
San Mateo	Dunn-Edwards	3580 S El Camino Real	Retail	3,378	
San Mateo	Kelly-Moore	616 South B St	Retail	4,453	
San Mateo	Sherwin-Williams	2240 S El Camino Real	Retail	1,296	
San Mateo	Hassett Ace Hardware	545 1st Ave	Retail	502	
San Mateo	San Mateo HHW Facility	32 Tower Rd	HHW Facility	10,012	
San Mateo	Kelly-Moore	3690 S El Camino Real	Retail	2,229	
South San Francisco	Kelly-Moore	113 Hickey Blvd	Retail	2,318	
South San Francisco	Blue Line Transfer Station ABOP	500 E Jamie Ct	Transfer Station	8,863	
Santa Barbara County (20)					
Buellton	Waste Management - HSS Recycling Center	97 Commerce Dr	Recycling Center	296	
Carpinteria	City of Carpinteria ABOP Center	5775 Carpinteria Ave	Other	647	
Goleta	Goleta Recycle Center	20 David Love Pl	Recycling Center	3,802	

125 N Fairview Ave

137 W Central Ave

1585 North V St

233 W Carrillo St

617 Chapala St

526 Laguna St

725 Cacique St

721 S Miller St

2065 E Main St

2049 S Broadway

2339 S Broadway

1950 S Broadway

1665 Mission Dr

1760 S Broadway

1850 W Betteravia Rd

USCB EH&S Bldg - 565 Mesa Rd

516 E Gutierrez St

Retail

Recycling Center

Recycling Center

HHW Facility

HHW Facility

HHW Facility

Goleta

Lompoc

Lompoc

Santa Barbara

Santa Barbara

Santa Barbara

Santa Barbara

Santa Barbara

Santa Barbara

Santa Maria

Solvang

Miners Ace Hardware

Lompoc HHW Facility

Santa Barbara Paint Depot

Santa Barbara Recycle Center

Community Hazardous Waste

Waste Management - HSS Recycling

Santa Maria Landfill and HHW Facility

Valley Hardware and Garden Center

Sherwin-Williams

Dunn-Edwards

Vista Paint

Sherwin-Williams

Collection Center

Sherwin-Williams

Outdoor Supply Hardware

Dunn-Edwards

PPG Paints

Kelly-Moore

Center

City/Town	Site Name	Address	Туре	Gallons	
Santa Clara County (50)					
Campbell	Sherwin-Williams	1825 S Bascom Ave	Retail	1,721	
Campbell	Kelly-Moore	1501 W Campbell Ave	Retail	3,037	
Cupertino	Kelly-Moore	1505 S De Anza Blvd	Retail	6,013	
Cupertino	Sherwin-Williams	10650 S De Anza Blvd	Retail	256	
Gilroy	Kelly-Moore	8565 Monterey St	Retail	2,603	
Gilroy	Sherwin-Williams	8589 Monterey St	Retail	1,650	
Los Gatos	Los Gatos Ace Hardware	15300 Los Gatos Blvd	Retail	1,855	
Milpitas	Kelly-Moore	301 W Calaveras Blvd	Retail	3,158	
Milpitas	Sherwin-Williams	15 N Milpitas Blvd	Retail	1,687	
Morgan Hill	Kelly-Moore	820 E Dunne Ave	Retail	4,098	
Morgan Hill	Sherwin-Williams	257 Vineyard Town Center	Retail	907	
Mountain View	Dunn-Edwards	1949 W El Camino Real	Retail	826	
Mountain View	Kelly-Moore	180 El Camino Real East	Retail	5,313	
Mountain View	Kelly-Moore	411 Fairchild Dr	Retail	4,347	
Mountain View	Westlake Hardware	2555 Charleston Rd	Retail	432	
Palo Alto	Kelly-Moore	411 Page Mill Rd	Retail	4,364	
Palo Alto	Regional Water Quality Control Plant HHW Facility	2501 Embarcadero Way	HHW Facility	5,890	
San Jose	Dunn-Edwards	1029 Blossom Hill Rd	Retail	1,743	
San Jose	Dunn-Edwards	690 N Winchester Blvd	Retail	2,199	
San Jose	Kelly-Moore	1145 S Bascom Ave	Retail	6,356	
San Jose	Kelly-Moore	1650 E Capitol Expressway	Retail	3,014	
San Jose	Kelly-Moore	2910 Alum Rock Ave	Retail	5,917	
San Jose	Kelly-Moore	469 Blossom Hill Rd	Retail	5,454	
San Jose	Kelly-Moore	710 Auzerais Ave	Retail	7,922	
San Jose	Sherwin-Williams	944 Blossom Hill Rd	Retail	90	
San Jose	PPG Paints	1090 S Bascom Ave	Retail	621	
San Jose	Sherwin-Williams	960 S Bascom Ave	Retail	1,083	
San Jose	Kelly-Moore	1912 Camden Ave	Retail	6,624	
San Jose	Sherwin-Williams	2606 Alum Rock Rd	Retail	1,203	
San Jose	Santa Clara County HHW Facility - San Jose	1608 Las Plumas Ave	HHW Facility	69,515	

	Sites with no gamons did not have paint picked up during the reporting year of had paint consolidated at another site.				
	City/Town	Site Name	Address	Туре	Gallons
	San Jose	Sherwin-Williams	850 The Alameda	Retail	1,198
	San Jose	Leo Recycle	215 Leo Ave	Transfer Station	2,425
	San Jose	Kelly-Moore	375 Saratoga Ave	Retail	1,395
	San Jose	Sherwin-Williams	3019 Monterey Rd	Retail	777
	San Jose	Creative Paint	3159 Alum Rock Ave	Retail	808
	San Jose	Zanker Recycling	705 Los Esteros Rd	Transfer Station	163
	San Jose	Outdoor Supply Hardware	1375 Blossom Hill Rd	Retail	1,565
	San Jose	Outdoor Supply Hardware	1751 E Capitol Expy	Retail	276
	San Jose	Sherwin-Williams	1856 Camden Ave	Retail	596
	San Jose	ACTenviro San Jose Transfer Station	967 Mabury Rd	Transfer Station	1,265
	San Martin	Santa Clara County HHW Facility - San Martin	13055 Murphy Ave	HHW Facility	0
	Santa Clara	Kelly-Moore	2057 El Camino Real	Retail	1,627
	Santa Clara	Sherwin-Williams	1717 El Camino Real	Retail	1,483
	Santa Clara	Kelly-Moore	901 Laurelwood Rd	Retail	3,820
	Santa Clara	Centrihouse Paints	2050 Duane Ave	Retail	360
	Sunnyvale	California Paint Company	195 W El Camino Real	Retail	1,169
	Sunnyvale	Kelly-Moore	999 E El Camino Real	Retail	4,683
	Sunnyvale	Sherwin-Williams	510A E El Camino Real	Retail	112
	Sunnyvale	SMaRT Station	301 Carl Rd	Transfer Station	3,282
	Sunnyvale	Outdoor Supply Hardware	1601 Hollenbeck Ave	Retail	377
Santa Cruz County (10)					
	Aptos	Kelly-Moore	122 Rancho Del Mar	Retail	1,935
	Ben Lomond	HHW Facility at Ben Lomond Transfer	9835 Newell Creek Rd	HHW Facility	21,341

Aptos	Kelly-Moore	122 Rancho Del Mar	Retail	1,935
Ben Lomond	HHW Facility at Ben Lomond Transfer Station	9835 Newell Creek Rd	HHW Facility	21,341
Capitola	Outdoor Supply Hardware	1601 41st Ave	Retail	347
Freedom	Sherwin-Williams	110 Airport Blvd	Retail	1,609
Santa Cruz	Kelly-Moore	1001 Ocean St	Retail	6,365
Santa Cruz	Sherwin-Williams	408 Front St	Retail	2,918
Santa Cruz	HHW Facility at City of Santa Cruz Resource Recovery	605 DiMeo Ln	HHW Facility	0
Watsonville	Kelly-Moore	1405 Freedom Blvd	Retail	1,274
Watsonville	HHW Facility at Buena Vista Landfill	1231 Buena Vista Dr	HHW Facility	2,879

0.000	gament and not have paint product up dum	.g oporting your or mad paint of		
City/Town	Site Name	Address	Туре	Gallons
Watsonville	Watsonville Waste and Recycling Center HHW Facility	320 Harvest Dr	HHW Facility	4,088
Shasta County	(9)			
Anderson	Hardware Express	1900 Marx Way	Retail	184
Anderson	Paint Mart	3101 E St	Retail	181
Burney	Burney Transfer Station	21105 Black Ranch Rd	Transfer Station	C
Redding	Kelly-Moore	2686 Hilltop Dr	Retail	438
Redding	Sherwin-Williams	2365 Athens Ave	Retail	885
Redding	Hardware Express	2225 Eureka Way	Retail	191
Redding	Paint Mart	2330 Larkspur Ln	Retail	1,093
Redding	Redding HHWCF	2255 Abernathy Ln	HHW Facility	16,637
Shasta Lake	Hardware Express	3020 Cascade Blvd	Retail	96
Sierra County (1)			
Loyalton	Loyalton Landfill	1 Garbage Pit Rd	Landfill	600
Siskiyou County	y (7)			
Fort Jones	Fort Jones Lumber Yard	12325 Marble View Dr	Retail	406
Happy Camp	Happy Camp Transfer Station	65600 State Highway 96	Transfer Station	(
Mount Shasta	Solanos Alpine Hardware Do It Best	128 Morgan Way	Retail	171
Mount Shasta	Black Butte Transfer Station	3710 Spring Hill Rd	Transfer Station	2,111
Tulelake	Tulelake Transfer Station	County Rd 95001 Lower Lake	Transfer Station	288
Weed	Solanos Home Improvement Center	700 Shastina Dr	Retail	653
Yreka	Yreka Oberlin Road Transfer Station	2420 Oberlin Rd	Transfer Station	1,979
Solano County	(10)			
Benicia	City of Benicia Corp Yard ABOP	2400 E 2nd St	Other	1,809
Dixon	ACTenviro Dixon Transfer Station	6940 Tremont Road	Transfer Station	(
Fairfield	Solano Garbage HHW Facility	2901 Industrial Ct	HHW Facility	2,939
Fairfield	Kelly-Moore	1240 Oliver Rd	Retail	4,772
Suisun City	Pacific Ace Hardware	250 Sunset Ave	Retail	167
Vacaville	Kelly-Moore	105 Elmira Rd	Retail	2,354
Vacaville	Sherwin-Williams	141 Elmira Rd	Retail	1,829

Sites with no gallons did not have paint picked up during the reporting year or had paint consolidated at another site.

	onco min no ga	mono dia not have pame pionea ap adming	the reporting year or mad paint oon	oonaatea at another o	
С	tity/Town	Site Name	Address	Туре	Gallons
٧	'acaville	Vacaville-Solano HHW Facility	855 1/2 Davis St	HHW Facility	14,922
٧	'allejo	Kelly-Moore	815 Tennessee St	Retail	3,202
٧	'allejo	Recology Vallejo	2021 Broadway St	Transfer Station	2,831
S	Sonoma County (1	19)			
С	loverdale	Ace Hardware Cloverdale	750 S Cloverdale Blvd	Retail	709
С	otati	Dunn-Edwards	407 Aaron St	Retail	2,183
Н	lealdsburg	Garrett Ace Hardware	1340 Healdsburg Ave	Retail	1,659
Н	lealdsburg	Plaza Paint and Supply	1239 Healdsburg Ave	Retail	1,053
Р	etaluma	Sonoma County Household Toxics Facility	500 Mecham Rd	HHW Facility	49,502
Р	etaluma	Petersons Paint and Decorating	800 Lindberg Ln	Retail	2,727
Р	etaluma	Sherwin-Williams	905 E Washington St	Retail	1,659
Р	etaluma	Kelly-Moore	905 Lakeville St	Retail	2,206
R	ohnert Park	Kelly-Moore	480 Rohnert Park Expy	Retail	2,327
R	ohnert Park	Sherwin-Williams	5673 Redwood Dr	Retail	1,371
S	anta Rosa	Kelly-Moore	1026 4th St	Retail	3,532
S	anta Rosa	Kelly-Moore	1478 Guerneville Rd	Retail	3,058
S	anta Rosa	Kelly-Moore	217 Roberts Ave	Retail	2,766
S	anta Rosa	Sherwin-Williams	3310 Airway Dr	Retail	2,036
S	anta Rosa	Sherwin-Williams	1350 Farmers Ln	Retail	2,203
S	ebastopol	Sebastopol Hardware Center	660 Gravenstein Hwy N	Retail	1,617
S	onoma	Kelly-Moore	18506 Hwy 12	Retail	3,823
W	Vindsor Vindsor	Garrett Ace Hardware	10540 Old Redwood Hwy	Retail	1,644
W	/indsor	Kelly-Moore	8868 Lakewood Dr	Retail	857
S	Stanislaus County	(14)			
С	eres	Richland Ace Hardware	2531 E Whitmore Ave	Retail	116
M	N odesto	Dunn-Edwards	2000 W Orangeburg Ave	Retail	674
M	N odesto	PPG Paints	1447 Coldwell Ave	Retail	550
M	N odesto	Kelly-Moore	1004 McHenry Ave	Retail	2,410
M	N odesto	Sherwin-Williams	3301 McHenry Ave	Retail	2,269
M	N odesto	Habitat Restore Modesto	630 Kearney Ave	Reuse Store	543
M	Modesto (Vista Paint	3900 Pelandale Ave	Retail	71

Sites with no gallons did not have paint picked up during the reporting year or had paint consolidated at another site.

Tuolumne Cour				
Visalia	Nelsons Ace Hardware	2230 W Walnut Ave	Retail	192
Visalia	Dunn-Edwards	1501 S Mooney Blvd	Retail	385
Visalia	Visalia Corp Yard	335 N Cain St	HHW Facility	8,162
Visalia	Habitat ReStore Tulare County	637 S Lovers Ln	Reuse Store	635
Visalia	Kelly-Moore	3220 Mooney Blvd	Retail	184
Visalia	PPG Paints	2010 E Mineral King Ave	Retail	168
Porterville	Sherwin-Williams	1212 W Olive Ave	Retail	373
Dinuba	Dinuba Ace Lumber	441 W Tulare St	Retail	205
Cutler	Penas Disposal	12094 Avenue 408	Transfer Station	579
Weaverville Tulare County (Plotzke Ace Hardware (New Nov 2022) (9)	Hwy 299 W	Retail	0
Trinity County (· ·			
Red Bluff	Tehama County Landfill HHW Facility	19995 Plymire Rd	HHW Facility	7,067
Red Bluff	Paint Mart	435 Antelope Blvd	Retail	151
Los Molinos	Los Molinos Ace Hardware	7930 State Hwy 99E	Retail	0
Corning	McCoy Hardware and Farm Supply	2060 South Ave	Retail	104
Corning	Tehama County Landfill HHW Facility	3281 Hwy 99 W	HHW Facility	423
Tehama County				
Yuba City	Sherwin-Williams	1191 Bridge St	Retail	1,610
Sutter County (1)			
Turlock	Dunn-Edwards	2320 W Monte Vista Ave	Retail	768
Turlock	Westlake Hardware	3051 Geer Rd	Retail	334
Turlock	Kelly-Moore	2100 W Monte Vista Ave	Retail	664
Salida	Kelly-Moore	5382 Pirrone Rd	Retail	1,898
Patterson	Sherwin-Williams	1065 Sperry Ave	Retail	971
Modesto	Strand Ace Hardware	1800 Oakdale Rd	Retail	123
Modesto	Stanislaus County HHW Facility	1710 Morgan Rd	HHW Facility	16,399

Facility

Sites with no gallons did not have paint picked up during the reporting year or had paint consolidated at another site.

J		. 3, .		
City/Town	Site Name	Address	Туре	Gallons
Jamestown	Jamestown HHW Facility	17855 High School Rd	HHW Facility	367
Sonora	Kelly-Moore	880 Sanguinetti Rd	Retail	880
Sonora	Cal Sierra Transfer Station ABOP	19309 Industrial Dr	Transfer Station	4,443
Ventura County (2	(3)			
Camarillo	Decor West - Catalina Paints	2124 Ventura Blvd	Retail	1,488
Camarillo	City of Oxnard HHW Facility	880 Verdulera St	HHW Facility	2,016
Camarillo	City of Camarillo HHW Facility	880 Verdulera St	HHW Facility	4,014
Camarillo	Sherwin-Williams (New Dec 2022)	1612 Ventura Blvd	Retail	0
Moorpark	Sherwin-Williams	275 W Los Angeles Ave	Retail	2,054
Newbury Park	City of Thousand Oaks HHW Facility	2010 Conejo Center Dr	HHW Facility	13,627
Ojai	Catalina Frontier Paint	227 Baldwin Rd	Retail	1,704
Oxnard	Dunn-Edwards	685 E Ventura Blvd	Retail	7,913
Oxnard	Sherwin-Williams	2011 Auto Center Dr	Retail	728
Oxnard	Vista Paint	2100 Outlet Center Dr	Retail	912
Oxnard	Del Norte Regional Recycling and Transfer Station	111 S Del Norte Blvd	Transfer Station	0
Santa Paula	Miners Ace Hardware	568 W Main St	Retail	243
Simi Valley	Dunn-Edwards	50 W Easy St	Retail	9,574
Simi Valley	Sherwin-Williams	3200 E Los Angeles Ave	Retail	2,183
Simi Valley	Sherwin-Williams	540 E Los Angeles Ave	Retail	1,008
Thousand Oaks	Dunn-Edwards	360 E Thousand Oaks Blvd	Retail	8,984
Thousand Oaks	Sherwin-Williams	2994 E Thousand Oaks Blvd	Retail	1,640
Thousand Oaks	Decor Color and Design - Catalina Paints	2820 E Thousand Oaks Blvd	Retail	2,409
Thousand Oaks	Westlake Hardware	1934 E Avenida De Los Arboles	Retail	630
Ventura	County of Ventura Pollution Prevention Center HHW Facility	5777 N Ventura Ave	HHW Facility	2,057
Ventura	City of Ventura HHW Facility	5275 Colt St	HHW Facility	5,998
Ventura	Fuller Paint and Glass (Closed Feb 2023)	1870 E Thompson Blvd	Retail	719
Ventura	Gold Coast Recycling and Transfer Station	5275 Colt St	Transfer Station	4,362
Yolo County (6)				

4120 Chiles Rd

Retail

1,258

Davis

Kelly-Moore

City/Town	Site Name	Address	Туре	Gallons
Esparto	Esparto Recycling and Transfer Station	27075 County Rd 19A	Transfer Station	0
West Sacramento	Kelly-Moore	831 Harbor Blvd	Retail	1,079
Woodland	Sherwin-Williams	1392 E Main St	Retail	2,091
Woodland	Yolo County Central Landfill HHW Facility	44090 County Rd	HHW Facility	27,182
Woodland	Westlake Hardware	1350 E Main St	Retail	112
Yuba County (2)				
Yuba City	Yuba-Sutter HHW Facility	134 Burns Dr	HHW Facility	8,421
Yuba City	Kelly-Moore	1151 Bridge St	Retail	225

City/Town	Site Name	Address	Туре	Gallons
2. Supplementa	Il Sites			212,213
Alameda Count	y (7)			
Albany	Golden Gate Fields (County)	1100 Eastshore Hwy	HHW Event	2,169
Castro Valley	Canyon Middle School (County)	19600 Cull Canyon Rd	HHW Event	924
Dublin	Zeiss Innovation Center (HHW Event)	5300 Central Parkway	HHW Event	682
Oakland	Oakland Coliseum (County)	7000 Coliseum Way	HHW Event	514
Pleasanton	Alameda County Fairgrounds (County)	4501 Pleasanton Ave	HHW Event	1,444
San Leandro	San Leandro Public Works Yard (County)	14200 Chapman St	HHW Event	1,241
Union City	Tri-CED Community Recycling (County)	33377 Western Ave	HHW Event	923
Amador County	(2)			
Pioneer	Pioneer Park (County)	25100 Buckhorn Ridge Rd	HHW Event	196
River Pines	River Pines Station (County)	15045 Shenandoah Rd	HHW Event	229
Calaveras Coun	nty (3)			
Arnold	Arnold Calaveras County Rd Yard (County)	1191 Linebaugh Rd	HHW Event	298
San Andreas	San Andreas Government Center Parking Lot (County)	891 Mountain Ranch Rd	HHW Event	313
West Point	West Point CalTrans Yard (County)	22412 Hwy 26	HHW Event	84
Contra Costa Co	ounty (6)			
Brentwood	Brentwood Transfer Station (Delta Diablo)	2301 Elkins Way	HHW Event	515
Discovery Bay	Discovery Bay Elementary School (DDSD)	1700 Willow Lake Rd	HHW Event	241
El Sobrante	Hilltop Church of Christ (RecycleMore)	3301 Morningside Dr	HHW Event	987
Hercules	Hercules Corp Yard (WCCWMA)	1000 Sycamore Ave	HHW Event	1,717
Oakley	City of Oakley City Hall (Delta Diablo)	3231 Main St	HHW Event	0
Richmond	Richmond Galileo Club (RecycleMore)	371 S 23rd St	HHW Event	1,199
Del Norte Coun	ty (1)			
Crescent City	Del Norte County Transfer Station (County)	1700 State St	HHW Event	679

J	1 1 1 3	1 37 1		
City/Town	Site Name	Address	Туре	Gallons
Fresno County (6)				
Clovis	Clovis Rodeo Grounds (PaintCare)	748 Rodeo Dr	PaintCare Event	2,386
Coalinga	Coalinga/Keck Park Community Center (County)	555 Monroe St	HHW Event	68
Fresno	Kelly-Moore (Moved Jun 2022)	6244 N Blackstone Ave	Retail	489
Kerman	Fresno County HHW Facility (Moved Dec 2022)	18950 W American Ave	HHW Facility	1,626
Prather	CVS Pharmacy Parking Lot (County)	29412 Auberry Rd	HHW Event	527
Reedley	Reedley Community Center Parking Lot (County)	100 N East Ave	HHW Event	382
Fresno				
Selma	Selma Unified Transportation Yard (County)	1100 Valley View Ave	HHW Event	416
Inyo County (4)				
Big Pine	Big Pine Transfer Station HHW Facility	Big Pine Dump Rd	HHW Facility	56
Bishop	Bishop Landfill HHW Facility	110 Sunland Rd	HHW Facility	520
Independence	Independence Landfill HHW Facility	Dump Rd	HHW Facility	29
Lone Pine	Lone Pine Landfill HHW Facility	450 Substation Rd	HHW Facility	38
Kern County (10)				
Boron	Boron Landfill (County)	11400 Boron Ave	HHW Event	0
California City	California City Airport (County)	22636 Airport Way	HHW Event	244
Delano	McFarland Delano Transfer Station (County)	11249 Stradley Ave	HHW Event	0
Glennville	Glennville Transfer Station (County)	9301 Highway 155	HHW Event	0
Kernville	Kern Valley Transfer Station Kernville (County)	6092 Wulstein Ave	HHW Event	0
Lebec	Lebec Transfer Station (County)	300 Landfill Rd	HHW Event	0
Mojave	Kern County Mojave Special Waste Facility	17035 Finnin St	HHW Facility	6,207
Shafter	Shafter Wasco Sanitary Landfill (County)	17621 Scofield Ave	HHW Event	0
Taft	Taft Landfill (County)	13351 Elk Hills Rd	HHW Event	0
Tehachapi	Tehachapi Landfill (County)	12001 Tehachapi Blvd	HHW Event	0

City/Town	Cita Nama	Addross	Tuno	Callana
City/Town	Site Name	Address	Туре	Gallons
Kings County (1))			
Hanford	Habitat ReStore Kings County (Closed Jan 2022)	415 W Lacey Blvd	Reuse Store	99
Lake County (4)				
Clearlake	Four Corners True Value Builders Supply (Closed Jul 2022)	14975 Olympic Dr	Retail	130
Clearlake	Quackenbush Mountain Compost Facility (County)	16520 Davis St	HHW Event	0
Hidden Valley	Hidden Valley Fire Station (County)	19287 Hartman Rd	HHW Event	0
Lucerne	Lucerne Harbor (County)	6319 E Hwy 20	HHW Event	0
Los Angeles Cou	unty (63)			
Agoura	Calabasas Landfill (County)	5300 Lost Hills Rd	HHW Event	1,313
Alhambra	Alhambra DPW Parking Lot (County)	900 S Fremont Ave	HHW Event	1,354
Alhambra	Granada Park (PaintCare)	2000 W Hellman Ave	PaintCare Event	823
Altadena	LA County DPW Fleet Maintenance Yard (County)	252 W Mountain View Ave	HHW Event	1,000
Arcadia	Santa Anita Park (County)	Gate 6 Colorado Pl	HHW Event	2,469
Artesia	Artesia Park (County)	18750 Clarkdale Ave	HHW Event	1,131
Azusa	Northrop-Grumman Corp (County)	1111 W 3rd St	HHW Event	2,530
Azusa	Veolia Environmental Offices (City)	107 S Motor Ave	HHW Event	126
Baldwin Park	Morgan Park (County)	14320 Morgan St	HHW Event	990
Bell Gardens	Bell City Yard (County)	5320 Gage Ave	HHW Event	719
Bellflower	City of Bellflower - Simms Park (County)	16614 Clark Ave	HHW Event	279
Burbank	Burbank Fire Dept Training Center (County)	1845 N Ontario St	HHW Event	944
Carson	Joint Water Pollution Control Plant (County)	24501 S Figueroa St	HHW Event	330
Castaic	Val Verde Park (County)	30300 Arlington St	HHW Event	373
Claremont	Claremont Corporate Yard (County)	1616 Monte Vista Ave	HHW Event	2,888
Compton	Compton Woodley Airport (County)	901 W Alondra Blvd	HHW Event	629
Covina	Royal Oak Middle School (County)	303 Glendora Ave	HHW Event	2,339
Culver City	Wende Musuem (County)	10808 Culver Blvd	HHW Event	1,976
Diamond Bar	City Streets Gateway Corporate Center (County)	1300 Block of Bridge Gate Dr	HHW Event	1,959

City/Town	Site Name	Address	Туре	Gallons
Downey	City of Downey - L.A County Office of Education (County)	9300 Imperial Hwy	HHW Event	1,338
Duarte	California School of the Arts (County)	1401 Highland Ave	HHW Event	1,119
El Monte	El Monte Hazardous Waste Collection Center	3990 Arden Dr	HHW Facility	1,487
El Monte	El Monte Airport (County)	4233 N Santa Anita Ave	HHW Event	1,973
Gardena	Arthur Johnson Park (County)	1200 W 170th St	HHW Event	733
Glendora	Citrus College Stadium Parking Lot (County)	1000 W Foothill Blvd	HHW Event	2,095
Hacienda Heights	Dibble Adult School (County)	1600 Pontenova Ave	HHW Event	1,150
Hawthorne	Sports Center (County)	3851 W El Segundo Blvd	HHW Event	955
Hermosa Beach	Clark Field (County)	861 Valley Dr	HHW Event	1,489
La Habra Heights	Hacienda Park (County)	1885 N Hacienda Blvd	HHW Event	1,869
La Mirada	La Mirada Regional Park (County)	13701 Adelfa Dr	HHW Event	2,778
La Puente	La Puente Park (County)	501 N Glendora Ave	HHW Event	5,800
La Verne	LASD Vehicle Testing aka Brackett Field Airport (County)	Fairplex Dr and W McKinley Ave	HHW Event	1,467
La Verne	LA County Fairplex Gate 15	2400 Arrow Highway	HHW Event	2,824
Lake Los Angeles	Vista San Gabriel Elementary (County)	18020 E Ave O	HHW Event	194
Lawndale	Lawndale High School (County)	14901 S Inglewood Ave	HHW Event	482
Lomita	Lomita City Hall (County)	24300 Narbonne Ave	HHW Event	743
Los Angeles	Roosevelt Park Senior Center (County)	7600 Graham Ave	HHW Event	1,339
Lynwood	Adolfo Medina Park (County)	1790 Bellinger St	HHW Event	1,070
Malibu	Malibu Civic Center (County)	23519 W Civic Center Way	HHW Event	305
Manhattan Beach	Catalina Paints (Dropped Mar 2022)	708 N Sepulveda Blvd	Retail	93
Marina Del Rey	Boat Yard Parking Lot (County)	13501 Fiji Way	HHW Event	502
Maywood	Maywood Parks and Rec (County)	57th St @ Heliotrope Ave	HHW Event	689
Monrovia	Public Works Yard (County)	600 SMountain Ave	HHW Event	1,476
Norwalk	Cerritos College (County)	11110 Alondra Blvd	HHW Event	2,635
Palmdale	Palmdale Transportation Center (PaintCare)	39000 Clock Tower Plaza Dr	PaintCare Event	1,673
Paramount	Paramount Swap Meet (County)	7900 All America City Way	HHW Event	901
Pasadena	Brookside Park - Rose Bowl Lot I (County)	360 N Arroyo Blvd	HHW Event	1,644
Pico Rivera	SoCal Gas Pico Rivera (County)	8101 Rosemead Blvd	HHW Event	1,351

City/Town	Site Name	Address	Type	Gallons
Rancho Palos Verdes	Rancho Palos Verdes City Hall (County)	30940 Hawthorne Blvd	HHW Event	1,009
Redondo Beach	Performing Arts Center (County)	1935 Manhattan Beach Blvd	HHW Event	633
Rosemead	Southern California Edison (County)	2131 Walnut Grove Ave	HHW Event	1,616
S El Monte	Community Center Parking Lot (County)	1415 Santa Anita Ave	HHW Event	1,001
San Dimas	Vista Paint (Closed May 2022)	173 Village Ct	Retail	222
Santa Clarita	College of the Canyons (County)	26455 Rockwell Canyon Rd	HHW Event	4,964
Santa Clarita	Via Princessa Metrolink Station (County)	19201 Via Princessa	HHW Event	2,527
Santa Fe Springs	Rio Hondo College Fire Academy (County)	11400 Greenstone Ave	HHW Event	1,587
South Gate	South Gate Park (County)	4701 Tweedy Blvd	HHW Event	1,410
South Whittier	Liberty Community Plaza (County)	14181 Telegraph Rd	HHW Event	1,883
Torrance	Parking Lot at Honda in Torrance (County)	1919 Torrance Blvd	HHW Event	1,951
West Covina	Vista Paint (Dropped Jul 2022)	235 N Azusa Ave	Retail	171
West Covina	West Covina Maintenance Dept (County)	825 Sunset Ave	HHW Event	2,089
Whittier	Rio Hondo College (County)	3600 Workman Mill Rd	HHW Event	1,021
Whittier	Whittier High School (City)	12417 Philadelphia St	HHW Event	315
Madera County (1)			
Oakhurst	Yosemite High School (County)	50200 Rd 427	HHW Event	763
Marin County (2)				
Bolinas	Bolinas Fire Dept Mesa Park (City)	100 Mesa Rd	HHW Event	128
Point Reyes Station	Point Reyes Fire Station (City)	101 4th St	HHW Event	168
Mariposa County	(1)			
Mariposa	Mariposa County Fairgrounds (PaintCare)	5007 Fairgrounds Rd	PaintCare Event	1,668
Mendocino Count	y (5)			
Fort Bragg	HazMobile at Fort Bragg Disposal (County)	219 Pudding Creek Rd	HHW Event	0
Laytonville	HazMobile at Laytonville Fire Dept (County)	44950 Willis Ln	HHW Event	0

City/Town	Site Name	Address	Туре	Gallons
Point Arena	HazMobile at Point Arena Pier (County)	810 Port Rd	HHW Event	0
Sea Ranch	HazMobile at Sea Ranch North Fire Station (County)	960 Annapolis Rd	HHW Event	0
Willits	HazMobile at Willits Corp Yard (County)	380 E Commercial St	HHW Event	0
Merced County	(2)			
Los Banos	Los Banos Fairgrounds (County)	403 F St	HHW Event	308
Merced	ACTenviro Transfer Station (PaintCare)	265 Riggs Ave	PaintCare Event	2,504
Monterey Count	y (14)			
Aromas	A R Wilson Community Park (SVSWMA)	300 Aromas Rd	HHW Event	0
Chualar	Chualar School Parking Lot (SVSWMA)	24285 Lincoln St	HHW Event	0
Gonzales	Fairview Middle School (SVSWMA)	401 4th St	HHW Event	0
Greenfield	Primavera Park (SVSWMA)	520 10th St	HHW Event	0
King City	Salinas Valley Fair Grounds (SVSWMA)	625 Division St	HHW Event	0
Lockwood	San Antonio Elementary School (SVSWMA)	67550 Lockwood-Jolon Rd	HHW Event	0
Pajaro	Union Pacific (SVSWMA)	499 Salinas Rd	HHW Event	0
Pebble Beach	Pebble Beach Community Services District (PBCSD)	3101 Forest Lake Rd	HHW Event	423
Prunedale	Prunedale Grange Hall (SVSWMA)	17890 Moro Rd	HHW Event	0
Salinas	Sun Street HHW Facility (Moved Nov 2022)	139 Sun St	HHW Facility	11,782
San Ardo	Public Works Yard (SVSWMA)	62544 Main St	HHW Event	0
San Lucas	Dirt Lot (SVSWMA)	54660 Rosa St	HHW Event	0
Soledad	Soledad High School (SVSWMA)	425 Gablian Dr	HHW Event	0
Soledad	Soledad Catholic Church (SVSWMA)	235 Main St	HHW Event	0
Napa County (2)				
Calistoga	Napa County Fairgrounds (UVWMA)	1435 N Oak St	HHW Event	558
St Helena	Upper Valley Waste Service (UVWMA)	128 Whitehall Ln	HHW Event	393

City/Town	Site Name	Address	Type	Gallons
Orange County	(4)			
La Habra	La Habra Parks Maintenance Division (City)	621 W Lambert Rd	HHW Event	1,265
Lake Forest	El Toro High School (City)	25255 Toledo Way	HHW Event	1,530
Rancho Santa Margarita	City of Rancho Santa Margarita - Parking Lot (PaintCare)	22112 El Paseo	PaintCare Event	2,176
Tustin	Main Street Water Facility (City)	235 E Main St	HHW Event	692
Placer County (2	2)			
Colfax	Colfax High School (WPWMA)	24995 Ben Taylor Rd	HHW Event	690
Foresthill	Foresthill High School (WPWMA)	23319 Foresthill Rd	HHW Event	788
Plumas County	(2)			
Portola	Delleker Transfer Station (County)	73980-A Industrial Way	HHW Event	406
Quincy	Quincy Transfer Station (County)	50 Abernathy Ln	HHW Event	357
Riverside Count	y (15)			
Anza	Anza Transfer Station (County)	40329 Terwilliger Rd	HHW Event	50
Blythe	Blythe Sanitary Landfill (County)	1000 Midland Rd	HHW Event	79
Cathedral City	Edom Hill Transfer Station (County)	70-100 Edom Hill Rd	HHW Event	1,315
Coachella	Bagdouma Park (County)	84625 Bagdad Ave	HHW Event	350
Corona	City of Corona City Hall (County)	400 S Vicentia Ave	HHW Event	6,272
Hemet	City of Hemet Corp Yard (PaintCare)	3777 Industrial Ave	PaintCare Event	961
Idyllwild	Riverside County Transportation Maintenance Facility (County)	25780 Johnson Rd	HHW Event	184
Indio	Indio Corporate Yard (County)	83101 Avenue 45	HHW Event	534
La Quinta	La Quinta City Hall Parking Lot (County)	78495 Calle Tampico	HHW Event	1,302
Lake Elsinore	Lake Elsinore HHW Facility	512 N Langstaff St	HHW Facility	4,453
Moreno Valley	Moreno Valley City Maintenance Facility (County)	15670 Perris Blvd	HHW Event	855
Murrieta	Murrieta City Hall (County)	24601 Jefferson Ave	HHW Event	1,910
Perris	Mead Valley Community Center (County)	21091 Rider St	HHW Event	36
Pinyon Pines	Pinyon Flats Transfer Station (County)	South End of Pinyon Flats Rd	HHW Event	40
Riverside	Amazon Paint (Closed Jun 2022)	779 Palmyrita Ave	Paint Recycler	2,155

City/Town	Site Name	Address	Туре	Gallons
Sacramento Cou	nty (2)			
Rancho Cordova	Warehouse Paints (Moved Feb 2022)	10117 Mills Station Rd	Retail	1,076
Sacramento	Amazon Paint (Closed Jun 2022)	5101 Raley Blvd	Paint Recycler	3,665
San Benito Count	ty (1)			
Hollister	Veterans Memorial Park (PaintCare)	1023 Memorial Dr	PaintCare Event	1,181
San Bernardino C	County (8)			
Colton	Gonzales Community Center Parking Lot (PaintCare)	670 Colton Ave	PaintCare Event	585
Helendale	Helendale Fire Station (County)	27089 Helendale Rd	HHW Event	0
Needles	Needles City Yard (County)	112 Robuffa St	HHW Event	0
Redlands	ACTenviro Redlands Facility (PaintCare)	600 Iowa St	PaintCare Event	3,887
Trona	County Fire Station 127 (County)	83732 Trona Rd	HHW Event	0
Twentynine Palms	Twentynine Palms Junior High (PaintCare)	5798 Utah Trail	PaintCare Event	730
Wrightwood	County Transportation/Flood Yard (County)	1450 State Hwy 2	HHW Event	0
Yucaipa	Yucaipa Equestrian Center (County)	13273 California St	HHW Event	0
San Diego County	y (9)			
Campo	Campo Road Station (County)	970 Forrest Gate Rd	HHW Event	212
Chula Vista	City of Chula Vista Public Works Yard (PaintCare)	1800 Maxwell Rd	PaintCare Event	1,717
Fallbrook	Fallbrook High School (County)	2400 South State Coach Lane	HHW Event	2,202
La Mesa	City of La Mesa HHW Facility - EDCO Station	8184 Commercial St	HHW Facility	2,030
Pine Valley	Pine Valley County Park (County)	28810 Old Hwy 80	HHW Event	1,041
San Diego	Vista Paint (Closed Sept 2022)	7070 Miramar Rd	Retail	455
San Diego	Shilpark Paint (Moved Nov 2021)	7550 Miramar Rd	Retail	88
San Diego	Clean Harbors San Diego Hub (PaintCare)	6465 Marindustry Dr	PaintCare Event	1,739
San Diego	Pechanga Arena San Diego (PaintCare)	3500 Sports Arena Blvd	PaintCare Event	637

City/Town	Site Name	Address	Туре	Gallons
San Joaquin Cou	unty (3)			
Lathrop	Valverde Park (City)	15557 5th St	HHW Event	0
Lodi	Lodi Transfer Station (County)	1333 E Turner Rd	HHW Event	2,532
Tracy	Tracy City Hall (County)	333 Civic Center Dr	HHW Event	1,580
San Mateo Coun	ity (11)			
Daly City	Daly City City Hall (County)	333 90th St	HHW Event	182
East Palo Alto	East Palo Alto City Hall (County)	2415 University Ave	HHW Event	74
Foster City	Foster City - City Hall (County)	610 Foster City Blvd	HHW Event	323
Half Moon Bay	Half Moon Bay High School (County)	1 Lewis Foster Dr	HHW Event	98
La Honda	Corp Yard of La Honda (County)	59 Entrada Way	HHW Event	102
Menlo Park	Menlo Park Public Works (County)	333 Burgess Dr	HHW Event	592
Pacifica	Recology of the Coast (County)	1046 Palmetto Ave	HHW Event	0
Portola Valley	Portola Valley Town Hall (County)	765 Portola Valley Rd	HHW Event	163
Redwood City	Redwood City Maintenance Yard (County)	1400 Broadway St	HHW Event	797
San Bruno	Recology of San Bruno (City)	975 Sneath Ln	HHW Event	0
South San Francisc	co Blue Line Transfer Station (County)	500 E Jamie Ct	HHW Event	0
Santa Barbara C	ounty (4)			
Carpinteria	City Hall and Police Station Parking Lot (City)	5775 Carpinteria Ave	HHW Event	490
Los Olivos	Santa Ynez Valley Recycling and Transfer Station (County)	404 Foxen Canyon Rd	HHW Event	1,830
New Cuyama	New Cuyama Recycling and Transfer Station (County)	5073 Highway 166	HHW Event	164
Santa Barbara	PPG Paints (Closed Aug 2022)	132 E Montecito St	Retail	154
Santa Clara Cou	nty (6)			
Campbell	Sherwin-Williams (Dropped Oct 22)	1581 W Campbell Ave	Retail	140
Milpitas	Thomas Russell Middle School (County)	1500 Escuela Pkwy	HHW Event	353
Mountain View	Mountain View Corp Yard (County)	231 N Whishman Rd	HHW Event	1,074
Mountain View	Mountain View High School (PaintCare)	3535 Truman Ave	PaintCare Event	2,329

J	, , ,	, , , , , ,		
City/Town	Site Name	Address	Туре	Gallons
Santa Clara	City of Santa Clara Public Works (County)	1700 Walsh Ave	HHW Event	5,939
Sunnyvale	Sunnyvale Corp Yard (County)	221 Commercial St	HHW Event	3,016
Shasta County (1)				
Fall River Mills	Shasta County Maintenance Yard (County)	24665 Glenburn Rd	HHW Event	294
Solano County (1)				
Rio Vista	City of Rio Vista Public Works (City)	3000 Airport Rd	HHW Event	2,499
Stanislaus County	(7)			
Hughson	Hughson City Hall (County)	7016 Pine St	HHW Event	0
Newman	Newman Corp Yard (County)	712 Fresno St	HHW Event	0
Oakdale	Oakdale Public Works (County)	455 S 5th St	HHW Event	0
Patterson	Patterson Community Complex (County)	1025 W Las Palmas Ave	HHW Event	0
Riverbank	Riverbank Corp Yard (County)	2901 High St	HHW Event	0
Turlock	Turlock Water Quality Control (County)	901 S Walnut Rd	HHW Event	0
Waterford	Beard Park (County)	540 C St	HHW Event	0
Trinity County (3)				
Hayfork	Hayfork Library - Murray Building (County)	6641 State Highway 3	HHW Event	63
Weaverville	Trinity Lumber (Dropped Jan 2022)	230 Washington St	Retail	C
Weaverville	Trinity County Transfer Station (County)	173 Tom Bell Rd	HHW Event	517
Tuolumne County	(2)			
Big Oak Flat	Groveland Big Oak Flat (County)	11240 Wards Ferry Rd	HHW Event	465
Sonora	Cal Sierra Disposal (County)	14959 Camage Ave	HHW Event	479
Ventura County (3	3)			
Bell Canyon	Bus Stop in Bell Canyon (County)	Bell Canyon Rd	HHW Event	217
Fillmore	City of Fillmore (County)	743 Sespe Pl	HHW Event	641
Oxnard	Channel Islands Harbor (County)	3850 S Harbor Blvd	HHW Event	447

Sites with no gallons did not have paint picked up during the reporting year or had paint consolidated at another site.

City/Town	Site Name	Address	Туре	Gallons
3 Large Volum	e Pickup Sites			260,678
Alameda Coun	ity (31)			
Berkeley	[Painting Contractor]		RLVP	443
Berkeley	[Non-profit]		LVP	140
Emeryville	[Painting Contractor]		LVP	201
Emeryville	[Property Manager/Owner]		LVP	162
Emeryville	[Painting Contractor]		LVP	437
Emeryville	[Hotel]		LVP	113
Fremont	[Construction Drywall]		RLVP	1,596
Fremont	[Painting Contractor]		LVP	208
Fremont	[Property Manager/Owner]		LVP	91
Fremont	[Hospital]		LVP	91
Fremont	[Painting Contractor]		LVP	204
Hayward	[Construction]		RLVP	835
Livermore	[Painting Contractor]		LVP	368
Livermore	[Painting Contractor]		LVP	366
Livermore	[Painting Contractor]		LVP	1,415
Livermore	[Painting Contractor]		LVP	1,127
Livermore	[Federal Government]		LVP	673
Livermore	[Painting Contractor]		LVP	194
Oakland	[Painting Contractor]		RLVP	2,691
Oakland	[Painting Contractor]		RLVP	5,136
Oakland	[Property Manager/Owner]		LVP	246
Oakland	[Property Manager/Owner]		LVP	622
Oakland	[Construction]		LVP	196
Oakland	[Construction]		LVP	70
Oakland	[Property Manager/Owner]		LVP	219
Pleasanton	[Painting Contractor]		RLVP	463
San Jose	[Demolition]		LVP	621
San Leandro	[Painting Contractor]		LVP	958
San Leandro	[Painting Contractor]		LVP	212

City/Town	Site Name	Address	Туре	Gallons
Sunol	[Production Company]		LVP	40
Union City	[Painting Contractor]		LVP	534
Butte County (5)				
Chico	[Construction]		LVP	291
Chico	[Dorms]		LVP	228
Chico	[Painting Contractor]		LVP	91
Chico	[Construction]		LVP	89
Oroville	[Construction]		LVP	123
Contra Costa Co	unty (26)			
Antioch	[Painting contractor]		LVP	657
Berkeley	[Construction]		LVP	112
Brentwood	[Painting Contractor]		RLVP	444
Concord	[Painting Contractor]		RLVP	1,119
Concord	[Construction]		LVP	194
Concord	[Painting Contractor]		LVP	597
Concord	[Painting Contractor]		LVP	164
Concord	[Painting Contractor]		LVP	436
Danville	[Painting Contractor]		LVP	674
Danville	[Property Manager/Owner]		LVP	213
Danville	[Painting Contractor]		LVP	139
Martinez	[Construction]		LVP	103
Martinez	[Painting Contractor]		LVP	226
Oakley	[Painting Contractor]		LVP	65
Oakley	[Painting Contractor]		LVP	474
Pacheco	[Painting Contractor]		LVP	421
Pittsburg	[Painting Contractor]		LVP	71
Pleasant Hill	[Painting Contractor]		LVP	178
Pleasant Hill	[Property Manager/Owner]		LVP	124
Richmond	[Painting Contractor]		RLVP	6,795
Richmond	[Painting Contractor]		LVP	864
San Pablo	[Household]		LVP	218

Sites with no gallons did not have paint picked up during the reporting year or had paint consolidated at another site.

		3 1 3,		
City/Town	Site Name	Address	Туре	Gallons
San Ramon	[Painting Contractor]		LVP	492
Walnut Creek	[Painting Contractor]		LVP	1,685
Walnut Creek	[Property Manager/Owner]		LVP	117
Walnut Creek	[Property Manager/Owner]		LVP	79
El Dorado Coun	ty (3)			
El Dorado Hills	[Property Manager/Owner]		LVP	120
El Dorado Hills	[Property Manager/Owner]		LVP	200
Roseville	[Painting Contractor]		LVP	575
Fresno County ((23)			
Clovis	[Painting Contractor]	955 N Willow	LVP	488
Clovis	[Painting Contractor]		LVP	285
Fowler	[Painting Contractor]		LVP	304
Fresno	[Painting Contractor]		LVP	783
Fresno	[Painting Contractor]		LVP	3,084
Fresno	[Painting Contractor]		LVP	719
Fresno	[Household]		LVP	79
Fresno	[Painting Contractor]		LVP	194
Fresno	[Painting Contractor]		LVP	2,761
Fresno	[Household]		LVP	127
Fresno	[Church]		LVP	214
Fresno	[Household]		LVP	71
Fresno	[Painting Contractor]		LVP	366
Fresno	[Property Manager/Owner]		LVP	79
Fresno	[Construction]		LVP	102
Fresno	[Household]		LVP	310
Fresno	[Property Manager/Owner]		LVP	97
Fresno	[Packing House]		LVP	85
Fresno	[Construction]		LVP	66
Reedley	[Construction]		LVP	195
Reedley	[Farmer]		LVP	90
Sanger	[Painting Contractor]		LVP	700

City/Town	Site Name	Address	Туре	Gallons
Selma	[Household]		LVP	53
Humboldt Count	y (2)			
Eureka	[Non-profit]		LVP	1,422
Trinidad	[Tribe]		LVP	51
Kern County (5)				
Bakersfield	[Painting Contractor]		LVP	317
Bakersfield	[Painting Contractor]		LVP	77
Bakersfield	[Painting Contractor]		LVP	206
Bakersfield	[School or University]		LVP	374
Bakersfield	[Construction]		LVP	303
Lake County (1)				
	[0	1400 D-111111 D-1	LVD	0.00
Kelseyville	[Construction]		LVP	260
Lassen County (1)			
Susanville	[School or University]		LVP	220
Los Angeles Cou	unty (141)			
Agoura	[County Government]	5300 Lost Hills Rd	RLVP	553
Alhambra	[Painting Contractor]		LVP	168
Arcadia	[Household]		LVP	37
Azusa	[Painting Contractor]		LVP	439
Baldwin Park	[Construction]		LVP	483
Bell Gardens	[Household]		LVP	109
Bellflower	[Construction]		LVP	253
Beverly Hills	[Hotels and Resorts]		LVP	238
Beverly Hills	[Property Manager/Owner]		LVP	156
Beverly Hills	[Construction]		LVP	76
Beverly Hills Burbank	[Construction] [Television Studio]		LVP RLVP	76 0
Burbank	[Television Studio]		RLVP	0

City/Town	Site Name	Address	Type	Gallons
Castaic	[Painting Contractor]		LVP	912
Cerritos	[Painting Contractor]		LVP	155
Chatsworth	[Construction Drywall]		RLVP	157
Chatsworth	[Construction]		LVP	79
Chatsworth	[Construction]		LVP	288
Chatsworth	[storage]		LVP	117
Compton	[Household]		LVP	50
Covina	[Construction]		LVP	308
Covina	[Painting Contractor]		LVP	617
Culver City	[School or University]		LVP	210
Diamond Bar	[Household]		LVP	91
Diamond Bar	[Painting Contractor]		LVP	60
Downey	[Construction]		LVP	143
Downey	[other]		LVP	303
Downey	[Household]		LVP	65
El Segundo	[Painting Contractor]		LVP	124
Encino	[Property Manager/Owner]		LVP	290
Gardena	[Painting Contractor]		LVP	1,423
Gardena	[Painting Contractor]		LVP	110
Gardena	[Painting Contractor]		RLVP	569
Gardena	[Painting Contractor]		LVP	74
Glendale	[County Government]		RLVP	284
Harbor City	[Painting Contractor]		LVP	344
Hollywood	[Property Manager/Owner]		LVP	71
Inglewood	[Painting Contractor]		LVP	143
La Mirada	[Painting Contractor]		LVP	148
La Puente	[Painting Contractor]		LVP	213
La Puente	[Household]		LVP	99
Long Beach	[School or University]		LVP	268
Long Beach	[Public Service]		LVP	71
Long Beach	[Household]		LVP	120
Long Beach	[Property Manager/Owner]		LVP	204
Los Angeles	[School or University]		RLVP	790

City/Town	Site Name	Address	Туре	Gallons
Los Angeles	[School or University]		RLVP	194
Los Angeles	[Property Manager/Owner]		LVP	139
Los Angeles	[Painting Contractor]		LVP	155
Los Angeles	[Construction]		LVP	129
Los Angeles	[School or University]		LVP	85
Los Angeles	[Painting Contractor]		LVP	403
Los Angeles	[Painting Contractor]		LVP	65
Los Angeles	[Painting Contractor]		LVP	2,246
Los Angeles	[Property Manager/Owner]		LVP	91
Los Angeles	[Property Manager/Owner]		LVP	281
Los Angeles	[Painting Contractor]		LVP	115
Los Angeles	[School or University]		LVP	313
Los Angeles	[Painting Contractor]		LVP	287
Los Angeles	[Household]		LVP	75
Los Angeles	[Household]		LVP	76
Los Angeles	[Household]		LVP	49
Los Angeles	[Property Manager/Owner]		LVP	232
Los Angeles	[other]		LVP	2,356
Los Angeles	[Property Manager/Owner]		LVP	244
Los Angeles	[Property Manager/Owner]		LVP	322
Los Angeles	[Household]		LVP	40
Los Angeles	[Property Manager/Owner]		LVP	121
Los Angeles	[Construction]		LVP	111
Los Angeles	[PR Agency]		LVP	36
Los Angeles	[Construction]		LVP	72
Los Angeles	[Property Manager/Owner]		LVP	117
Los Angeles	[Property Manager/Owner]		LVP	536
Los Angeles	[Property Manager/Owner]		LVP	365
Los Angeles	[Restaurant]		LVP	9
Los Angeles	[Non-profit]		LVP	164
Los Angeles	[Property Manager/Owner]		LVP	131
Los Angeles	[Non-profit]		LVP	137
Los Angeles	[Comerical Rental]		LVP	41

City/Town	Site Name	Address	Туре	Gallons
Los Angeles	[Construction]		LVP	184
Los Angeles	[Construction]		LVP	17
Los Angeles	[Property Manager/Owner]		LVP	161
Los Angeles	[School or University]		LVP	203
Los Angeles	[School or University]		LVP	251
Los Angeles	[Hospital]		LVP	451
Los Angeles	[Property Manager/Owner]		LVP	101
Los Angeles	[Household]		LVP	12
Los Angeles	[Property Manager/Owner]		LVP	427
Los Angeles	[Museum]		LVP	98
Monrovia	[Property Manager/Owner]		LVP	227
Monterey Park	[Painting Contractor]		LVP	225
Moorpark	[Painting Contractor]		LVP	125
North Hills	[Construction]		LVP	145
North Hollywood	[Property Manager/Owner]		LVP	110
North Hollywood	[Construction]		LVP	283
Northridge	[Household]		LVP	104
Northridge	[paint distribution center]		LVP	676
Northridge	[Construction]		LVP	0
Norwalk	[Construction]		LVP	144
Pacoima	[Property Manager/Owner]		LVP	971
Palmdale	[Painting Contractor]		RLVP	0
Palmdale	[Household]		LVP	721
Palmdale	[Painting Contractor]		LVP	89
Pasadena	[School or University]		LVP	237
Pasadena	[Painting Contractor]		RLVP	215
Pasadena	[Property Manager/Owner]		LVP	214
Pomona	[Household]		LVP	185
Pomona	[Non-profit]		LVP	304
Rancho Palos Verdes	[Property Manager/Owner]		LVP	160
Redondo Beach	[Property Manager/Owner]		LVP	120
San Carlos	[Painting Contractor]		LVP	74

Sites with no gallons did not have paint picked up during the reporting year or had paint consolidated at another site.

Construction] Property Manager/Owner] Painting Contractor] Painting Contractor] Painting Contractor] Ogistics] Property Manager/Owner] Movie Props] School or University] Construction] Household] Events] Property Manager/Owner]		LVP	190 250 96 621 586 59 27 72 218 92
Painting Contractor] Painting Contractor] Painting Contractor] Ogistics] Property Manager/Owner] Movie Props] School or University] Construction] Household]		LVP LVP LVP LVP LVP LVP LVP	96 621 586 59 27 72 218 92
Painting Contractor] Painting Contractor] ogistics] Property Manager/Owner] Movie Props] School or University] Construction] Household]		LVP LVP LVP LVP LVP LVP	621 586 59 27 72 218 92
Painting Contractor] ogistics] Property Manager/Owner] Movie Props] School or University] Construction] Household]		LVP LVP LVP LVP LVP	586 59 27 72 218 92
ogistics] Property Manager/Owner] Movie Props] School or University] Construction] Household] Events]		LVP LVP LVP LVP	59 27 72 218 92
Property Manager/Owner] Movie Props] School or University] Construction] Household] Events]		LVP LVP LVP	27 72 218 92
Movie Props] School or University] Construction] Household] Events]		LVP LVP LVP	72 218 92
School or University] Construction] Household] Events]		LVP LVP	218 92
Construction] Household] Events]		LVP	92
Household] Events]			
Events]		LVP	
			118
Property Manager/Ownerl		LVP	102
Toperty Manager/Owner		LVP	65
Property Manager/Owner]		LVP	213
Property Manager/Owner]		LVP	260
Painting Contractor]		RLVP	546
Painting Contractor]		LVP	111
Manufacturing]		LVP	137
Painting Contractor]		LVP	125
Construction]		LVP	73
Household]		LVP	54
Property Manager/Owner]		LVP	135
School or University]		LVP	46
Painting Contractor]		RLVP	254
County Government]		RLVP	414
Property Manager/Owner]		LVP	230
City Government]		LVP	547
Painting Contractor]		LVP	610
Property Manager/Owner]		LVP	181
	roperty Manager/Owner] rainting Contractor] rainting Contractor] rainting Contractor] rainting Contractor] rainting Contractor] roperty Manager/Owner] rainting Contractor] rainting Contractor] rainting Contractor] roperty Manager/Owner] roperty Manager/Owner] roperty Manager/Owner] roperty Manager/Owner] rity Government]	roperty Manager/Owner] ainting Contractor] ainting Contractor] ainting Contractor] Annufacturing] ainting Contractor] ainting Contractor] ainting Contractor] ainting Contractor] ainting Contractor] ainting Contractor] aunufacturing] ainting Contractor] construction] aunufacturing] ainting Contractor] county Manager/Owner] ainting Contractor] aunufacturing Contractor]	rroperty Manager/Owner] 100 Universal City Plaza LVP ainting Contractor] RLVP ainting Contractor] 28355 Industry Dr LVP Manufacturing] LVP ainting Contractor] 2107 W San Bernardino Rd LVP construction] LVP dousehold] LVP droperty Manager/Owner] LVP chool or University] 5495 Via Rocas LVP ainting Contractor] RLVP dounty Government] 2808 Workman Mill Rd RLVP droperty Manager/Owner] LVP drifty Government] LVP drainting Contractor] LVP

LVP

LVP

178

192

[Painting Contractor]

[Painting Contractor]

Ahwahnee

Coarsegold

City/Town	Site Name	Address	Type	Gallons
Madera	[Construction]		LVP	561
	[concuration,]			•
Marin County (9)				
Larkspur	[Property Manager/Owner]		LVP	132
Novato	[Painting Contractor]		LVP	649
San Rafael	[Painting Contractor]		RLVP	4,094
San Rafael	[School]		LVP	145
San Rafael	[Painting Contractor]		RLVP	1,565
San Rafael	[Painting Contractor]		LVP	123
San Rafael	[Painting Contractor]		LVP	217
San Rafael	[Painting Contractor]		LVP	89
Sausalito	[Property Manager/Owner]		LVP	90
Merced County (5)			
Atwater	[Drywall Contractor]		RLVP	836
Le Grand	[School or University]		LVP	75
Merced	[Painting Contractor]		LVP	367
Merced	[Painting Contractor]		LVP	3,485
Winton	[Painting Contractor]		LVP	197
Mono County (1)				
Mammoth Lakes	[Property Manager/Owner]	3253 Meridian Blvd	LVP	281
Monterey County	y (2)			
Salinas	[Government City]		LVP	282
Salinas	[Sheriff]		LVP	335
Name O 1 (C)				
Napa County (8)				
American Canyon	[Manufacturing]		LVP	100
American Canyon	[Painting Contractor]		RLVP	0
Calistoga	[Painting Contractor]		LVP	102
Napa	[School]		LVP	254
Napa	[Painting Contractor]		LVP	186
Napa	[Construction]		LVP	121

Sites with no gallons did not have paint picked up during the reporting year or had paint consolidated at another site.

3		3 1 3,		
City/Town	Site Name	Address	Type	Gallons
Napa	[Household]		LVP	101
St Helena	[Property Manager/Owner]		LVP	42
Nevada County (3	3)			
Grass Valley	[Household]		LVP	167
Penn Valley	[Painting Contractor]		LVP	250
Truckee	[Painting Contractor]		RLVP	0
Orange County (5	52)			
Aliso Viejo	[School or University]	7 Pursuit	LVP	151
Anaheim	[Painting Contractor]		LVP	389
Anaheim	[Painting Contractor]		RLVP	141
Anaheim	[Painting Contractor]		LVP	542
Anaheim	[Construction]		LVP	198
Anaheim	[Painting Contractor]		LVP	126
Anaheim	[Construction]		LVP	52
Anaheim	[Property Manager/Owner]		LVP	128
Anaheim	[Painting Contractor]		LVP	596
Brea	[Clothing Manufacturer]		LVP	41
Buena Park	[Amusement Park]		RLVP	226
Buena Park	[City Government]		LVP	158
Compton	[Construction]		LVP	165
Costa Mesa	[Dental Supply Showroom]		LVP	92
Fountain Valley	[Painting Contractor]		LVP	148
Fountain Valley	[Property Manager/Owner]		LVP	180
Fullerton	[Painting Contractor]		LVP	141
Fullerton	[Property Manager/Owner]		LVP	204
Garden Grove	[Painting Contractor]		LVP	162
Garden Grove	[Painting Contractor]		LVP	1,175
Garden Grove	[Property Manager/Owner]		LVP	258
Huntington Beach	[Property Manager/Owner]		LVP	209
Irvine	[University or College]		RLVP	0
Irvine	[Pest Control]		LVP	76

City/Town	Site Name	Address	Туре	Gallons
Irvine	[Painting Contractor]		LVP	284
Irvine	[Property Manager/Owner]		LVP	141
Irvine	[School or University]		RLVP	535
Irvine	[Property Manager/Owner]		LVP	191
Irvine	[Painting Contractor]		LVP	515
Irvine	[Property Manager/Owner]		LVP	236
La Habra	[Property Manager/Owner]		LVP	208
Ladera Ranch	[Property Manager/Owner]		LVP	56
Laguna Hills	[Nonprofit]		RLVP	235
Laguna Hills	[Property Manager/Owner]		LVP	104
Laguna Niguel	[Construction]		LVP	143
Lake Forest	[General Contractor]		LVP	196
Lake Forest	[Household]		LVP	119
Mission Viejo	[Property Manager/Owner]		LVP	150
Orange	[Painting Contractor]		RLVP	5,466
Orange	[Painting Contractor]		LVP	170
Orange	[Construction]		LVP	147
Orange	[Painting Contractor]		LVP	226
Orange	[Painting Contractor]		LVP	141
Santa Ana	[Painting Contractor]		LVP	883
Santa Ana	[Construction]		LVP	200
Santa Ana	[Construction]		LVP	125
Santa Ana	[Construction]		LVP	94
Santa Ana	[Painting Contractor]		LVP	458
Santa Ana	[Construction]		LVP	140
Tustin	[Property Manager/Owner]		LVP	243
Tustin	[Painting Contractor]		LVP	276
Westminster	[Painting Contractor]		LVP	305
Placer County (10)			
Auburn	[Painting Contractor]	1480 Crystal Springs Rd	LVP	230
Lincoln	[Painting Contractor]		LVP	387
Loomis	[Household]		LVP	158

Sites with no gallons did not have paint picked up during the reporting year or had paint consolidated at another site.

City/Town	Site Name	Address	Туре	Gallons
Newcastle	[Painting Contractor]		LVP	267
Rocklin	[Painting Contractor]		RLVP	585
Rocklin	[Painting Contractor]		LVP	1,154
Roseville	[Property Manager/Owner]		LVP	90
Roseville	[Painting Contractor]		LVP	225
Roseville	[Painting Contractor]		LVP	410
Truckee	[School or University]		LVP	77
Riverside Count	y (47)			
Banning	[Church]	2562 W Wilson St	LVP	114
Banning	[Painting Contractor]		LVP	464
Chino	[Construction]		LVP	111
Coachella	[Painting Contractor]		LVP	254
Corona	[Construction]		LVP	791
Corona	[Painting Contractor]		LVP	951
Corona	[Painting Contractor]		LVP	3,244
Corona	[Painting Contractor]		LVP	438
Corona	[Painting Contractor]		LVP	182
Eastvale	[Property Manager/Owner]		LVP	403
Hemet	[School or University]		LVP	200
Hemet	[Household]		LVP	34
Indio	[Painting Contractor]		LVP	376
Indio	[Property Manager/Owner]		LVP	239
La Quinta	[Construction]		LVP	71
Menifee	[Painting Contractor]		LVP	161
Menifee	[Painting Contractor]		LVP	630
Menifee	[Painting Contractor]		LVP	378
Mira Loma	[Construction]		LVP	522
Montclair	[Painting Contractor]		LVP	310
Murrieta	[Painting Contractor]		LVP	173
Murrieta	[Painting Contractor]		RLVP	4,438
Murrieta	[Painting Contractor]		LVP	93
Murrieta	[Household]		LVP	89

Sites with no gallons did not have paint picked up during the reporting year or had paint consolidated at another site.

City/Town	Site Name	Address	Туре	Gallons
Murrieta	[Painting Contractor]	38820 Sky Canyon Dr	LVP	531
Murrieta	[Painting Contractor]		LVP	614
Norco	[Painting Contractor]		RLVP	385
Palm Desert	[Painting Contractor]		LVP	269
Palm Desert	[Hotel]		LVP	61
Palm Desert	[Painting Contractor]		LVP	549
Palm Desert	[Painting Contractor]		LVP	342
Palm Desert	[Painting Contractor]		LVP	73
Palm Desert	[Household]		LVP	157
Palm Desert	[Household]		LVP	238
	•		LVP	238
Palm Springs	[School or University]			
Perris	[Transfer Station]		RLVP	0
Perris	[Painting Contractor]		LVP	288
Riverside	[Painting Contractor]		LVP	343
Riverside	[Painting Contractor]		LVP	616
Riverside	[Painting Contractor]		RLVP	5,432
Riverside	[Construction]		LVP	85
Riverside	[Painting Contractor]		LVP	242
Riverside	[Painting Contractor]		LVP	172
Riverside	[Household]		LVP	87
Riverside	[Painting Contractor]		LVP	335
San Jacinto	[Casino]		LVP	61
Temecula	[Painting Contractor]		LVP	323
Sacramento Co	unty (26)			
Antelope	[Property Manager/Owner]		LVP	408
Carmichael	[Property Manager/Owner]		LVP	91
Carmichael	[Property Manager/Owner]		LVP	121
El Dorado Hills	[Painting Contractor]		LVP	354
Elk Grove	[Painting Contractor]		LVP	69
Elk Grove	[Construction]		LVP	205
Elk Grove	[Household]		LVP	471
Fair Oaks	[Painting Contractor]		LVP	813

City/Town	Site Name	Address	Туре	Gallons
Folsom	[Painting Contractor]		LVP	146
Galt	[School or University]		LVP	170
North Highlands	[Painting Contractor]		LVP	1,445
Rancho Cordova	[School District]		RLVP	179
Rancho Cordova	[Painting Contractor]		LVP	256
Rancho Cordova	[Painting Contractor]		LVP	868
Sacramento	[Construction]		RLVP	74
Sacramento	[Painting Contractor]		RLVP	180
Sacramento	[Property Manager/Owner]		LVP	212
Sacramento	[Property Manager/Owner]		LVP	278
Sacramento	[Painting Contractor]		LVP	487
Sacramento	[Construction]		LVP	143
Sacramento	[Non-profit]		LVP	514
Sacramento	[Construction]		LVP	27
Sacramento	[Painting Contractor]		LVP	300
Sacramento	[Construction]		LVP	48
Sacramento	[Property Manager/Owner]		LVP	78
Woodland	[Painting Contractor]		LVP	196
San Benito Cou	nty (1)			
Hollister	[Painting Contractor]		LVP	637
San Bernardino	County (21)			
Big Bear City	[Household]		LVP	193
Big Bear Lake	[Ski Resort]		LVP	192
Chino	[Painting Contractor]		RLVP	6,071
Fontana	[Construction]		LVP	79
Fontana	[Construction]		LVP	38
Grand Terrace	[Construction]		LVP	412
Highland	[Tribe]		LVP	623
Highland	[Painting Contractor]		LVP	167
Ontario	[Painting Contractor]		RLVP	3,241
Ontario	[Construction]		LVP	140

Sites with no gallons did not have paint picked up during the reporting year or had paint consolidated at another site.

City/Town	Site Name	Address	Туре	Gallons
Ontario	[Construction]		LVP	229
Rancho Cucamonga	[Painting Contractor]		RLVP	0
Rancho Cucamonga	[Painting Contractor]		RLVP	581
Rancho Cucamonga	[Household]		LVP	107
Rancho Cucamonga	[Property Manager/Owner]		LVP	281
Rancho Cucamonga	[Painting Contractor]		LVP	476
Redlands	[School or University]		LVP	1,039
San Bernardino	[Painting Contractor]		LVP	1,118
San Bernardino	[Property Manager/Owner]		LVP	388
San Bernardino	[Painting Contractor]		LVP	111
Upland	[Household]		LVP	1,568
Son Diago County	(E1)			
San Diego County	· · ·			
Carlsbad	[School or University]		LVP	126
Carlsbad	[Retirement Community]		LVP	117
Carlsbad	[Construction]		LVP	177
Carlsbad	[Painting Contractor]		LVP	116
Coronado	[Property Manager/Owner]		LVP	87
El Cajon	[Property Manager/Owner]		LVP	78
El Cajon	[School or University]		LVP	111
El Cajon	[Construction]		LVP	80
El Cajon	[Construction]		LVP	101
El Cajon	[Household]		LVP	1,191
El Cajon	[Painting Contractor]		LVP	272
Encinitas	[Painting Contractor]		LVP	132
Encinitas	[Painting Contractor]		LVP	86
Escondido	[Painting Contractor]		LVP	199
Escondido	[Painting Contractor]		LVP	304
Escondido	[Painting Contractor]		LVP	195
Fallbrook	[Painting Contractor]		LVP	326
La Jolla	[School or University]		RLVP	663
La Mesa	[Painting Contractor]		LVP	687
Lemon Grove	[Painting Contractor]		LVP	605

City/Town	Site Name	Address	Туре	Gallons
Lemon Grove	[Painting Contractor]		LVP	85
Oceanside	[Property Manager]		RLVP	656
Oceanside	[Painting Contractor]		RLVP	1,386
Oceanside	[Property Manager/Owner]		LVP	245
Ramona	[Painting Contractor]		LVP	151
San Diego	[Paint Retailer]		LVP	612
San Diego	[Military Housing]		RLVP	170
San Diego	[Painting Contractor]		RLVP	449
San Diego	[Military Housing]		RLVP	131
San Diego	[Painting Contractor]		LVP	167
San Diego	[Property Manager/Owner]		LVP	170
San Diego	[US Marine Corps]		LVP	145
San Diego	[Painting Contractor]		LVP	91
San Diego	[Property Manager/Owner]		LVP	94
San Diego	[School or University]		LVP	111
San Diego	[Household]		LVP	134
San Diego	[Household]		LVP	605
San Diego	[Property Manager/Owner]		LVP	58
San Diego	[Property Manager/Owner]		LVP	93
San Diego	[Household]		LVP	296
San Diego	[Property Manager/Owner]		LVP	120
San Diego	[Church]		LVP	85
San Diego	[Property Manager/Owner]		LVP	114
San Marcos	[Painting Contractor]		LVP	96
Santee	[Painting Contractor]		LVP	4,248
Santee	[Construction]		LVP	190
Santee	[Painting Contractor]		LVP	218
Santee	[Property Manager/Owner]		LVP	56
Vista	[Painting Contractor]		LVP	1,502
Vista	[School or University]		LVP	174
Vista	[Painting Contractor]		LVP	293

City/Town	Site Name	Address	Туре	Gallons
San Francisco (County (21)			
San Francisco	[Painting Contractor]		RLVP	1,880
San Francisco	[City Government]		RLVP	2,314
San Francisco	[Hospital]		LVP	63
San Francisco	[Paint Retailer]		LVP	965
San Francisco	[School or University]		LVP	54
San Francisco	[Painting Contractor]		LVP	571
San Francisco	[Property Manager/Owner]		LVP	479
San Francisco	[Property Manager/Owner]		LVP	87
San Francisco	[Property Manager/Owner]		LVP	4
San Francisco	[Household]		LVP	21
San Francisco	[Property Manager/Owner]		LVP	52
San Francisco	[Construction]		LVP	87
San Francisco	[Property Manager/Owner]		LVP	204
San Francisco	[Property Manager/Owner]		LVP	94
San Francisco	[Property Manager/Owner]		LVP	82
San Francisco	[Property Manager/Owner]		LVP	53
San Francisco	[Non Profit Housing]		LVP	0
San Francisco	[Construction]		LVP	44
San Francisco	[Property Manager/Owner]		LVP	487
San Francisco	[School or University]		LVP	857
San Francisco	[Wallcoverings]		LVP	83
San Joaquin Co	ounty (11)			
Acampo	[Painting Contractor]		LVP	132
Escalon	[Painting Contractor]		LVP	307
French Camp	[Household]		LVP	222
Lathrop	[City Government]		RLVP	167
Lathrop	[Painting Contractor]		LVP	388
Manteca	[Painting Contractor]		LVP	133
Stockton	[Painting Contractor]		LVP	384
Stockton	[Painting Contractor]		LVP	1,111

City/Town	Site Name	Address	Type	Gallons
Stockton	[Household]		LVP	47
Tracy	[Cheese Manufacturer]		LVP	58
Tracy	[Painting Contractor]		LVP	155
San Luis Obispo	County (9)			
		000 000 100 100	LVD	0.50
Arroyo Grande	[School or University]		LVP	353
Atascadero	[Painting Contractor]		LVP	714
Nipomo	[Painting Contractor]		LVP	266
Pismo Beach	[Painting Contractor]		LVP	139
San Luis Obispo	[Painting Contractor]		RLVP	2,232
San Luis Obispo	[Construction]		RLVP	0
San Luis Obispo	[Property Manager/Owner]		LVP	163
San Simeon	[Park and Recreation]		LVP	250
San Mateo Coun	ty (17)			
Atherton	[School or University]	150 Valparaiso Ave	LVP	222
Daly City	[Household]		LVP	96
Daly City	[Painting Contractor]		LVP	307
Half Moon Bay	[Household]		LVP	135
Hillsborough	[Household]		LVP	65
Menlo Park	[Painting Contractor]		LVP	508
Menlo Park	[School or University]		LVP	40
Menlo Park	[Household]		LVP	111
Menlo Park	[Property Manager/Owner]		LVP	246
Pacifica	[Construction]		LVP	118
Redwood City	[Painting Contractor]		RLVP	517
Redwood City	[County Government]		LVP	193
San Francisco	[Hotel]		LVP	96
San Mateo	[Painting Contractor]		LVP	226
San Mateo	[Property Manager/Owner]		LVP	43
San Mateo	[School or University]		LVP	152
South San Francisc	co [Painting Contractor]		RLVP	560

City/Town	Site Name	Address	Type	Gallons
San Mateo				
Belmont	[Cabinet Maker]		LVP	174
Santa Barbara C	ounty (9)			
Carpinteria	[Building Rentals]	5144 Foothill Rd	LVP	74
Lompoc	[Painting Contractor]		LVP	169
Santa Barbara	[School or University]		LVP	49
Santa Barbara	[Painting Contractor]		LVP	113
Santa Barbara	[School or University]		RLVP	0
Santa Barbara	[Painting Contractor]		LVP	110
Santa Maria	[Painting Contractor]		LVP	418
Santa Maria	[Painting Contractor]		LVP	289
Santa Maria	[Construction]		LVP	235
Santa Clara Cou	nty (49)			
Campbell	[Painting Contractor]		RLVP	587
Campbell	[Painting Contractor]		RLVP	586
Campbell	[School or University]		LVP	338
Campbell	[Painting Contractor]		LVP	310
Fremont	[Painting Contractor]		RLVP	2,717
Milpitas	[Hotel]		LVP	64
Milpitas	[Painting Contractor]		LVP	230
Morgan Hill	[Construction]		RLVP	0
Morgan Hill	[Painting Contractor]		LVP	1,581
Morgan Hill	[Painting Contractor]		LVP	100
Mountain View	[Technology]		LVP	334
Mountain View	[Property Manager/Owner]		LVP	200
Palo Alto	[City Government]		RLVP	0
San Jose	[Painting Contractor]		RLVP	1,839
San Jose	[Property Manager/Owner]		LVP	395
San Jose	[Painting Contractor]		RLVP	1,071
San Jose	[Property Manager Residential]		LVP	48

City/Town	Site Name	Address	Туре	Gallons
San Jose	[Painting Contractor]		RLVP	207
San Jose	[Painting Contractor]		LVP	627
San Jose	[Painting Contractor]		LVP	170
San Jose	[Painting Contractor]		RLVP	782
San Jose	[Property Manager/Owner]		LVP	281
San Jose	[Painting Contractor]		LVP	89
San Jose	[Construction]		LVP	97
San Jose	[Construction]		LVP	116
San Jose	[Property Manager/Owner]		LVP	341
San Jose	[Household]		LVP	0
San Jose	[Property Manager/Owner]		LVP	281
San Jose	[Painting Contractor]		LVP	140
san Jose	[Property Manager/Owner]		LVP	414
San Jose	[Construction]		LVP	99
San Jose	[Property Manager/Owner]		LVP	326
San Jose	[Painting Contractor]		LVP	604
San Jose	[Painting Contractor]		LVP	435
San Jose	[Sports & Events]		LVP	149
San Jose	[Property Manager/Owner]		LVP	206
San Martin	[Painting Contractor]		LVP	627
Santa Clara	[Painting Contractor]		RLVP	4,338
Santa Clara	[Painting Contractor]		RLVP	304
Santa Clara	[Painting Contractor]		LVP	334
Santa Clara	[Painting Contractor]		LVP	540
Santa Clara	[Loadchecking]		RLVP	1,531
Santa Clara	[Painting Contractor]		LVP	486
Santa Clara	[Property Manager/Owner]		LVP	217
Santa Cruz	[Property Manager/Owner]		LVP	93
Sunnyvale	[Property Manager/Owner]		LVP	273
Sunnyvale	[Retailer]		LVP	217
Sunnyvale	[Property Manager/Owner]		LVP	45
Sunnyvale	[Property Manager/Owner]		LVP	69

Oiles with no	ganons did not have paint picked up	daring the reporting year or had pain	t consolidated at all	other site.
City/Town	Site Name	Address	Туре	Gallons
Santa Cruz Cou	nty (1)			
Ben Lomond	[School or University]	7103 Highway 9	LVP	220
Shasta County (3)			
Cottonwood	[Household]		LVP	72
Redding	[Household]		LVP	232
Redding	[Painting Contractor]		LVP	581
Solano County (8)			
Benicia	[Construction]	4740 E 2nd St	RLVP	161
Fairfield	[School or University]		LVP	305
Fairfield	[Painting Contractor]		LVP	1,195
Fairfield	[Household]		LVP	94
Fairfield	[Painting Contractor]		LVP	183
Fairfield	[Painting Contractor]		LVP	412
Vacaville	[Painting Contractor]		LVP	350
Vacaville	[Painting Contractor]		LVP	495
Sonoma County	(13)			
Kenwood	[Household]	1152 Kenilworth	LVP	337
Petaluma	[Painting Contractor]		RLVP	961
Petaluma	[Painting Contractor]		LVP	186
Rohnert Park	[Painting Contractor]		LVP	124
Santa Rosa	[Painting Contractor]		LVP	331
Santa Rosa	[Painting Contractor]		LVP	120
Santa Rosa	[School or University]		LVP	139
Santa Rosa	[Property Manager/Owner]		LVP	117
Santa Rosa	[Construction]		LVP	58
Santa Rosa	[Construction]		LVP	90
Santa Rosa	[Painting Contractor]		LVP	143
Santa Rosa	[Painting Contractor]		LVP	155
Santa Rosa	[Property Manager/Owner]		LVP	210

CALIFORNIA PAINTCARE SITES IN 2022

Sites with no gallons did not have paint picked up during the reporting year or had paint consolidated at another site.

City/Town	Site Name	Address	Typo	Gallons
Oity/ TOWII	SILE IVAILLE	Muuicoo	Type	Gallons
Stainslaus Cou	nty (2)			
Ceres	[Government City]		LVP	53
Newman	[City Government]		LVP	223
Stanislaus Cou	nty (9)			
Modesto	[Painting Contractor]		RLVP	1,545
Modesto	[Painting Contractor]		RLVP	0
Modesto	[Painting Contractor]		LVP	975
Modesto	[Painting Contractor]		LVP	302
Modesto	[Painting Contractor]		LVP	1,841
Modesto	[School or University]		LVP	313
Modesto	[Property Manager/Owner]		LVP	69
Turlock	[Painting Contractor]		LVP	110
Turlock	[Painting Contractor]		LVP	331
Sutter County (2)			
Yuba City	[Painting Contractor]	2921 Commercial Dr	LVP	152
Yuba City	[Household]		LVP	389
Tehama County	v (1)			
Gerber	[Construction]	7587 State Highway 99 West	LVP	56
Tulare County (3)			
Porterville	[Plant Operations]		LVP	548
Porterville	[Household]		LVP	78
Visalia	[Construction]		LVP	514
W	(4.4)			
Ventura County				
Camarillo	[Property Manager/Owner]		LVP	140
Carpinteria	[Painting Contractor]		LVP	326
Newbury Park	[Painting Contractor]		LVP	142
Newbury Park	[Painting Contractor]		LVP	87
Newbury Park	[Sign Installation]		LVP	52

CALIFORNIA PAINTCARE SITES IN 2022

Sites with no gallons did not have paint picked up during the reporting year or had paint consolidated at another site.

City/Town	Site Name	Address	Туре	Gallons
Newbury Park	[Pharmaceuticals]		LVP	136
Oak View	[Construction]		LVP	93
Oxnard	[Painting Contractor]		LVP	211
Oxnard	[Painting Contractor]		LVP	397
Port Hueneme	[Property Manager/Owner]		LVP	449
Simi Valley	[Painting Contractor]		LVP	154
Somis	[Painting Contractor]		LVP	514
Ventura	[Construction]		LVP	90
Ventura	[Construction]		LVP	146
Yolo County (4)				
Davis	[Painting Contractor]		LVP	212
West Sacramento	[City Government]		LVP	4
Woodland	[Construction]		LVP	552
Woodland	[Property Manager/Owner]		LVP	48
Yuba County (2)				
Olivehurst	[Painting Contractor]		LVP	218
Wheatland	[Painting Contractor]		LVP	284

CALIFORNIA PAINTCARE SITES IN 2022

Sites with no gallons did not have paint picked up during the reporting year or had paint consolidated at another site.

City/Town	Site Name	Туре	Gallons	
4. Door-to-Door Pi	rograms			12,028
Contra Costa Cour	nty (1)			
San Ramon	San Ramon Service Center - DTD Program	5000 Crow Canyon Rd	D2D	0
Los Angeles Coun	ty (8)			
Agoura Hills	Agoura Hills DTD Program	30001 Ladyface Ct	D2D	0
Arcadia	Arcadia DTD Program	(No street address)	D2D	195
Calabasas	Calabasas DTD Program	100 Civic Center Way	D2D	380
Diamond Bar	Diamond Bar DTD Program	(No street address)	D2D	476
Manhattan Beach	Manhattan Beach DTD Program	1400 Highland Ave	D2D	472
Rolling Hills Estates	Rolling Hills Estates DTD Program	4045 Palos Verdes Dr North	D2D	15
Santa Monica	Santa Monica DTD Program	(No street address)	D2D	1,636
Westlake Village	Westlake Village DTD Program	31200 Oak Crest Dr	D2D	220
Orange County (3)				
Laguna Beach	Laguna Beach DTD Program	505 Forest Ave	D2D	420
Laguna Woods	Laguna Woods DTD Program	24264 El Toro Rd	D2D	252
Mission Viejo	Mission Viejo DTD Program	200 Civic Center	D2D	322
Riverside County ((4)			
Indian Wells	Indian Wells D2D Program	44-950 Eldorado Drive	D2D	0
Palm Desert	Palm Desert D2D Program	41-800 Corporate Way	D2D	0
Rancho Mirage	Rancho Mirage D2D Program	69-825 Highway 111	D2D	0
Rancho Mirage	Rancho Mirage D2D Program	69-825 Highway 111	D2D	0
Sacramento Coun	ty (1)			
Folsom	Folsom DTD Program	1300 Leidesdorff St	D2D	7,639
San Francisco Cou	unty (1)			
San Francisco	San Francisco D2D Program - Recology	(No street address)	D2D	0

Ρ	ad	le	6	6

CALIFORNIA PAINTCARE SITES IN 2022


Sites with no gallons did not have paint picked up during the reporting year or had paint consolidated at another site.

City/Town Site Name Address Type Gallons

Solano County (1)

Benicia City of Benicia Corp Yard - D2D 2400 E 2nd St D2D 0

Total for All Sites in 2022 3,494,072



Financial Statements and Independent Auditor's Report

December 31, 2022 and 2021

Financial Statements December 31, 2022 and 2021

Contents

Independent Auditor's Report	1-3
Financial Statements	
Statements of Financial Position	4
Statements of Activities	5
Statements of Functional Expenses	6-7
Statements of Cash Flows	8
Notes to Financial Statements	9-18
Supplementary Information	
Schedules of Activities, Organized by Program	19-20





8300 Boone Boulevard Suite 600 Vienna, Virginia 22182

703.893.0300 voice 703.893.4070 facsimile www.rogerspllc.com

INDEPENDENT AUDITOR'S REPORT

To the Board of Directors of PaintCare Inc.

Opinion

We have audited the accompanying financial statements of PaintCare Inc. ("PaintCare"), which comprise the statements of financial position as of December 31, 2022 and 2021; the related statements of activities, functional expenses, and cash flows for the years then ended; and the related notes to the financial statements.

In our opinion, the financial statements referred to above present fairly, in all material respects, the financial position of PaintCare as of December 31, 2022 and 2021, and the changes in its net assets and its cash flows for the years then ended in accordance with accounting principles generally accepted in the United States of America.

Basis for Opinion

We conducted our audits in accordance with auditing standards generally accepted in the United States of America. Our responsibilities under those standards are further described in the Auditor's Responsibilities for the Audit of the Financial Statements section of our report. We are required to be independent of PaintCare and to meet our other ethical responsibilities in accordance with the relevant ethical requirements relating to our audits. We believe that the audit evidence we have obtained is sufficient and appropriate to provide a basis for our audit opinion.

Responsibilities of Management for the Financial Statements

Management is responsible for the preparation and fair presentation of the financial statements in accordance with accounting principles generally accepted in the United States of America, and for the design, implementation, and maintenance of internal control relevant to the preparation and fair presentation of financial statements that are free from material misstatement, whether due to fraud or error.



Responsibilities of Management for the Financial Statements (continued)

In preparing the financial statements, management is required to evaluate whether there are conditions or events, considered in the aggregate, that raise substantial doubt about PaintCare's ability to continue as a going concern within one year after the date that the financial statements are available to be issued.

Auditor's Responsibilities for the Audit of the Financial Statements

Our objectives are to obtain reasonable assurance about whether the financial statements as a whole are free from material misstatement, whether due to fraud or error, and to issue an auditor's report that includes our opinion. Reasonable assurance is a high level of assurance but is not absolute assurance and therefore is not a guarantee that an audit conducted in accordance with generally accepted auditing standards will always detect a material misstatement when it exists. The risk of not detecting a material misstatement resulting from fraud is higher than for one resulting from error, as fraud may involve collusion, forgery, intentional omissions, misrepresentations, or the override of internal control. Misstatements, including omissions, are considered material if there is a substantial likelihood that, individually or in the aggregate, they would influence the judgment made by a reasonable user based on the financial statements.

In performing an audit in accordance with generally accepted auditing standards, we:

- Exercise professional judgment and maintain professional skepticism throughout the audit.
- Identify and assess the risks of material misstatement of the financial statements, whether due to fraud or error, and design and perform audit procedures responsive to those risks. Such procedures include examining, on a test basis, evidence regarding the amounts and disclosures in the financial statements.
- Obtain an understanding of internal control relevant to the audit in order to design audit procedures that are appropriate in the circumstances, but not for the purpose of expressing an opinion on the effectiveness of PaintCare's internal control. Accordingly, no such opinion is expressed.
- Evaluate the appropriateness of accounting policies used and the reasonableness of significant accounting estimates made by management, as well as evaluate the overall presentation of the financial statements.
- Conclude whether, in our judgment, there are conditions or events, considered in the aggregate, that raise substantial doubt about PaintCare's ability to continue as a going concern for a reasonable period of time.



Auditor's Responsibilities for the Audit of the Financial Statements (continued)

We are required to communicate with those charged with governance regarding, among other matters, the planned scope and timing of the audit, significant audit findings, and certain internal control related matters that we identified during the audit.

Supplementary Information

Our audits were conducted for the purpose of forming an opinion on the financial statements as a whole. The supplementary information included on pages 19-20 is presented for purposes of additional analysis and is not a required part of the financial statements. Such information is the responsibility of management and was derived from and relates directly to the underlying accounting and other records used to prepare the financial statements. The information has been subjected to the auditing procedures applied in the audit of the financial statements and certain additional procedures, including comparing and reconciling such information directly to the underlying accounting and other records used to prepare the financial statements or to the financial statements themselves, and other additional procedures in accordance with auditing standards generally accepted in the United States of America. In our opinion, the information is fairly stated in all material respects in relation to the financial statements as a whole.

Vienna, Virginia March 27, 2023

12 overs + Company PLIC

Statements of Financial Position December 31, 2022 and 2021

	2022	2021
Assets		
Current assets:		
Cash and cash equivalents	\$ 37,696,942	\$ 36,963,562
Accounts receivable, net	6,233,448	4,896,293
Investments	55,517,141	62,580,051
Prepaid expenses	1,357,829	219,541
Total current assets	100,805,360	104,659,447
Intangible assets, net	146,397	224,852
Total assets	\$ 100,951,757	\$ 104,884,299
Liabilities and Net Assets		
Liabilities		
Current liabilities:		
Accounts payable and accrued expenses	\$ 9,621,789	\$ 8,342,451
Due to affiliate	6,661,163	7,098,980
Grants payable		100,101
Total liabilities	16,282,952	15,541,532
Net Assets		
Without donor restrictions	84,668,805	89,342,767
Total net assets	84,668,805	89,342,767
Total liabilities and net assets	\$ 100,951,757	\$ 104,884,299

Statements of Activities For the Years Ended December 31, 2022 and 2021

	2022	2021		
Operating Revenue and Support				
Paint recovery fees	\$ 78,051,449	\$ 72,051,580		
Total operating revenue and support	78,051,449	72,051,580		
Expenses				
Program and delivery services:				
Oregon	4,571,582	5,024,398		
California	32,227,769	32,604,671		
Connecticut	3,466,111	3,345,656		
Rhode Island	918,970	1,023,818		
Minnesota	5,304,423	5,568,865		
Vermont	804,083	743,644		
Maine	1,321,721	1,285,606		
Colorado	7,002,971	6,403,821		
District of Columbia	501,498	473,101		
Washington	7,154,880	4,408,803		
New York	5,698,353	276,923		
Total program and delivery services	68,972,361	61,159,306		
General and administrative	6,690,140	5,393,837		
Total expenses	75,662,501	66,553,143		
Change in Net Assets from Operations	2,388,948	5,498,437		
Non-Operating Activity				
Investment return, net	(7,062,910)	3,242,541		
Total non-operating activity	(7,062,910)	3,242,541		
Change in Net Assets	(4,673,962)	8,740,978		
Net Assets, beginning of year	89,342,767	80,601,789		
Net Assets, end of year	\$ 84,668,805	\$ 89,342,767		

Statement of Functional Expenses For the Year Ended December 31, 2022

Program and Delivery Services

	District of						General and						
	Oregon	California	Connecticut	Rhode Island	Minnesota	Vermont	Maine	Colorado	Columbia	Washington	New York	Administrative	Total
Expenses													
Salaries and related benefits	\$ 106,723	\$ 1,053,694	\$ 104,051	\$ 30,995 \$	\$ 221,670 \$	44,446 \$	94,184 \$	316,161 \$	26,229 \$	332,291	\$ 557,993	\$ 2,107,646	\$ 4,996,083
Collection support	52,293	3,788,395	452,291	146,673	445,235	109,303	166,021	575,247	37,614	484,942	960,041	8,086	7,226,141
Transportation and processing	4,133,896	22,358,002	2,566,540	535,805	4,033,345	619,635	898,622	5,097,024	272,049	5,377,658	3,497,290	-	49,389,866
Communications	205,029	4,517,754	292,464	173,586	489,373	17,048	41,932	827,229	116,127	813,698	384,619	135,905	8,014,764
Legal fees	3,046	11,243	2,688	-	8,535	-	-	2,861	3,267	204	7,306	266,125	305,275
State agency administrative fees	40,000	255,007	21,000	-	25,053	15,000	82,000	120,000	28,446	24,934	-	-	611,440
Professional fees	973	71,650	18,278	26,125	54,151	(6,215)	19,442	16,286	2,141	17,746	34,841	130,191	385,609
Office and supplies	6,308	13,261	532	53	1,534	317	354	2,856	142	8,237	5,225	9,446	48,265
Subscriptions and publications	353	4,476	-	-	593	-	89	-	-	663	140	77,673	83,987
Professional development	2,400	11,282	80	-	304	98	102	1,517	-	8,195	1,160	5,990	31,128
Travel	19,309	134,857	7,529	5,061	15,450	4,451	13,096	41,576	14,573	45,487	88,752	195,120	585,261
Meetings	123	8,148	144	13	340	-	45	2,214	270	1,192	2,797	83,665	98,951
Bank fees	564	-	514	659	-	-	650	-	640	509	505	124,670	128,711
Management fees	-	-	-	-	-	-	-	-	-	-	-	3,253,455	3,253,455
Insurance	-	-	-	-	-	-	-	-	-	-	4,898	192,890	197,788
Amortization	-	-	-	-	-	-	-	-	-	-	977	96,993	97,970
Interest	-	-	-	-	-	-	-	-	-	35,046	134,104	-	169,150
Other expenses	565	-	-	-	8,840	-	5,184	-	-	4,078	17,705	2,285	38,657
Total Expenses	\$ 4,571,582	\$ 32,227,769	\$ 3,466,111	\$ 918,970 \$	5,304,423 \$	804,083 \$	1,321,721 \$	7,002,971 \$	501,498 \$	7,154,880	\$ 5,698,353	\$ 6,690,140	\$ 75,662,501

See accompanying notes. 6

Statement of Functional Expenses For the Year Ended December 31, 2021

Program and Delivery Services

						Fiogram	and Denvery Serv	ices						
	District of Control of							General and						
		Oregon	California	Connecticut	Rhode Island	Minnesota	Vermont	Maine	Colorado	Columbia	Washington	New York	Administrative	Total
Expenses														
Salaries and related benefits	\$	116,655 \$	1,024,821	\$ 98,195	\$ 30,746	\$ 247,684 \$	41,778 \$	88,658 \$	257,799 \$	20,660 \$	218,577	\$ 97,364	\$ 1,821,544	\$ 4,064,481
Collection support		73,523	3,382,046	496,113	159,445	376,479	77,773	154,340	565,391	42,510	714,369	_	· -	6,041,989
Transportation and processing		4,724,976	23,257,761	2,350,669	592,179	4,522,049	580,973	912,673	4,646,488	240,433	3,205,769	_	_	45,033,970
Communications		44,445	4,491,661	338,788	214,175	320,554	13,731	32,175	754,596	137,446	142,277	67,685	113,419	6,670,952
Legal fees		-	-	-		13,189	-	-	-	-		161	26,202	39,552
State agency administrative fees		40,000	294,095	20,000	-	20,559	15,000	80,035	120,000	26,786	20,452	_	-	636,927
Professional fees		538	42,441	31,561	19,557	32,690	9,348	5,600	12,643	430	18,047	51,396	66,790	291,041
Office and supplies		6,589	11,085	507	107	2,047	215	325	2,616	63	8,115	791	23,721	56,181
Subscriptions and publications		651	3,868	145	43	719	60	217	4,880	_	1,760	110	81,974	94,427
Professional development		2,480	22,197	2,689	833	4,729	372	784	2,912	_	3,760	12,385	27,053	80,194
Travel		11,112	70,708	5,706	5,122	10,892	2,519	9,642	31,709	3,821	37,066	45,814	21,139	255,250
Meetings		171	3,988	66	_	-	-	_	1,228	· -	311	707	1,890	8,361
Bank fees		1,174	_	1,003	1,174	_	-	1,157	-	97	1,124	_	119,158	124,887
Management fees		_	_	_	_	_	-	_	_	_	-	_	2,755,595	2,755,595
Insurance		-	_	_	-	_	-	_	_	-	-	_	213,433	213,433
Amortization		-	_	_	-	_	-	-	-	-	-	-	77,177	77,177
Interest		-	_	_	-	_	-	_	_	-	35,188	_	-	35,188
Other expenses		2,084	-	214	437	17,274	1,875	-	3,559	855	1,988	510	44,742	73,538
T-4-1 F	•	5.024.209 @	22 604 671	\$ 3,345,656	\$ 1,023,818	\$ 5,568,865 \$	743,644 \$	1,285,606 \$	6,403,821 \$	473,101 \$	4,408,803	\$ 276,923	\$ 5,393,837	© 66.552.142
Total Expenses	Ф	5,024,398 \$	32,604,671	\$ 3,343,030	\$ 1,023,818	\$ 5,568,865 \$	/43,044 \$	1,200,000 \$	0,403,821 \$	4/3,101 \$	4,408,803	\$ \(\alpha/0,923\)	\$ 2,393,83/	\$ 66,553,143

Statements of Cash Flows For the Years Ended December 31, 2022 and 2021

	2022	2021		
Cash Flows from Operating Activities				
Change in net assets	\$ (4,673,962)	\$	8,740,978	
Adjustments to reconcile change in net assets to				
net cash provided by operating activities:				
Amortization	97,970		77,177	
Net realized and unrealized loss (gain)				
on investments	8,270,961		(2,209,604)	
Change in allowance for doubtful accounts				
receivable	28,202		(2,193)	
Change in operating assets and liabilities:				
(Increase) decrease in:				
Accounts receivable	(1,365,357)		(287,430)	
Prepaid expenses	(1,138,288)		(157,605)	
Increase (decrease) in:	,			
Accounts payable and accrued expenses	1,279,338		(963,490)	
Due to affiliate	(437,817)		4,959,431	
Grants payable	 (100,101)			
Net cash provided by operating activities	 1,960,946		10,157,264	
Cash Flows from Investing Activities				
Purchases of investments	(10,970,373)		(17,692,279)	
Proceeds from sale of investments	9,762,322		16,659,341	
Purchases of intangible assets	 (19,515)		(72,423)	
Net cash used in investing activities	(1,227,566)		(1,105,361)	
Net Increase in Cash and Cash Equivalents	733,380		9,051,903	
Cash and Cash Equivalents, beginning of year	36,963,562		27,911,659	
Cash and Cash Equivalents, end of year	\$ 37,696,942	\$	36,963,562	

Notes to Financial Statements December 31, 2022 and 2021

1. Nature of Operations

PaintCare Inc. ("PaintCare"), a not-for-profit 501(c)(3) organization, was created in October 2009 by the American Coatings Association (ACA), who, working with state and local government stakeholders, passed the first ever paint product stewardship law in the United States in the state of Oregon in 2009. Similar legislation has subsequently been passed in other jurisdictions. The paint stewardship legislation guides an industry-led, end-of-life management program for post-consumer paint, which PaintCare operates. The PaintCare Board is made up of architectural paint manufacturers and participation in PaintCare is not limited to ACA members, but open to all architectural paint manufacturers. There are no dues or registration fees associated with PaintCare.

PaintCare organized single-member limited liability companies (LLC) for the Oregon, Connecticut, Rhode Island, Maine, District of Columbia, Washington, New York, and Colorado programs in an effort to shield the assets of each state program from liability stemming from acts and obligations of other PaintCare state programs.

2. Summary of Significant Accounting Policies

Basis of Accounting and Presentation

PaintCare's financial statements are prepared on the accrual basis of accounting. Net assets without donor restrictions represent funds that are not subject to donor-imposed stipulations and are available for support of PaintCare's operations. At December 31, 2022 and 2021, all net assets were without donor restrictions.

Cash Equivalents

For the purpose of the statements of cash flows, PaintCare considers as cash equivalents all highly liquid investments, which can be converted into known amounts of cash and have a maturity period of 90 days or less at the time of purchase.

Accounts Receivable

Accounts receivable are recorded at net realizable value and represent amounts due from post-consumer paint recovery fees. PaintCare provides an allowance for bad debts using the allowance method, which is based on management's judgment considering historical information. Accounts are individually analyzed for collectability, and will be reserved based on individual evaluation and specific circumstances. When all collection efforts have been exhausted, the accounts are written off against the related allowance. At December 31, 2022 and 2021, an allowance of \$85,908 and \$57,706, respectively, was recognized.

Notes to Financial Statements December 31, 2022 and 2021

2. Summary of Significant Accounting Policies (continued)

Investments

Investments are stated at fair value, based on quoted market prices. All realized and unrealized gains and losses, net of investment management fees, are reported as a component of net investment return in the accompanying statements of activities.

Intangible Assets

PaintCare capitalizes certain costs associated with computer software developed or obtained for internal use in accordance with the provision of Financial Accounting Standards Board (FASB) Accounting Standards Codification (ASC) 350-40, *Internal Use Software*. PaintCare's policy provides for the capitalization of external direct costs of materials and services, and directly related payroll costs. Costs associated with preliminary project state activities, training, maintenance, and post implementation stage activities are expensed as incurred. Capitalized costs are amortized over the estimated useful life of five years on a straight-line basis.

Grants Payable

Grants payable represent amounts awarded to organizations for the Innovation Recycling Grant Competition. These funds were committed as of June 30, 2019 and were paid out over a period of three years on a reimbursement-only basis. Grants payable are included in the accompanying statements of financial position, totaling \$0 and \$100,101 at December 31, 2022 and 2021, respectively.

Revenue Recognition

PaintCare recognizes revenue from post-consumer paint recovery fees at the time architectural paint product is sold by a manufacturer participant of the paint product stewardship program. Manufacturer participants in the program pay the PaintCare recovery fee to PaintCare based on the amount of program products they sell on a monthly basis. The majority of PaintCare's revenue arrangements generally consist of a single performance obligation to transfer promised services. Revenue is recognized when PaintCare delivers the services. Based on PaintCare's evaluation process and review of its contracts with customers, the timing and amount of revenue previously recognized is consistent with how revenue is recognized under the new standard. No changes were required to previously reported revenues as a result of the adoption.

Notes to Financial Statements December 31, 2022 and 2021

2. Summary of Significant Accounting Policies (continued)

Revenue Recognition (continued)

Program participants report their monthly unit sales of paint through a secure, HTTPS online system using their unique user ID and password. The participant must pay a paint recovery fee per unit sold, based on container size, according to the established fee schedule for each state program. As the PaintCare recovery fee is added to the wholesale price of paint and passed through uniformly to the retail purchase price of paint—so that the manufacturer, distributor, and/or retailer is made whole—in some cases, distributors or retailers have elected to undertake the obligation of the manufacturer for these fees. Thus, PaintCare has allowed remitter agreements in the program, whereby a distributor or retailer reports and remits directly to PaintCare on behalf of a participant manufacturer's brand or brands. Reports and payments are due by the end of the month following the reporting period.

Revenue from all other sources is recognized when earned.

Functional Allocation of Expenses

The costs of program and supporting services activities have been summarized on a functional basis in the statements of activities. The statements of functional expenses present the natural classification detail of expenses by function. Accordingly, certain costs have been allocated among the programs and supporting services benefited. The expenses that are allocated include occupancy and amortization, which are allocated on a square footage basis, as well as salaries and wages, benefits, payroll taxes, professional services, office expenses, information technology, interest, insurance, and other, which are allocated on the basis of estimates of time and effort.

Communications Costs

PaintCare holds communication-related contracts for advertising, marketing, and consumer awareness. Communications costs are charged to operations when incurred. Communications expenses were \$8,014,764 and \$6,670,952 for the years ended December 31, 2022 and 2021, respectively.

Notes to Financial Statements December 31, 2022 and 2021

2. Summary of Significant Accounting Policies (continued)

Use of Estimates

The preparation of the financial statements in conformity with accounting principles generally accepted in the United States of America requires management to make estimates and assumptions that affect the amounts reported in the financial statements and accompanying notes. Actual results could differ from those estimates.

Measure of Operations

PaintCare includes in its measure of operations all revenues and expenses that are an integral part of its programs and supporting activities, and excludes net investment return.

Subsequent Events

In preparing these financial statements, PaintCare has evaluated events and transactions for potential recognition or disclosure through March 27, 2023, the date the financial statements were available to be issued.

3. Liquidity and Availability

PaintCare strives to maintain liquid financial assets sufficient to cover 90 days of general expenditures. Management periodically reviews PaintCare's liquid asset needs and adjusts the cash and cash equivalents balances as necessary.

Financial assets available for general expenditures, that is, without donor or other restrictions limiting their use, within one year of the statements of financial position date, comprise the following at December 31:

	2022	 2021		
Cash and cash equivalents Accounts receivable, net Investments, short term	\$ 37,696,942 6,233,448 37,007,185	\$ 36,963,562 4,896,293 43,095,840		
Total available for general expenditures	\$ 80,937,575	\$ 84,955,695		

Notes to Financial Statements December 31, 2022 and 2021

4. Concentration of Credit Risk

Financial instruments that potentially subject PaintCare to significant concentrations of credit risk consist of cash and cash equivalents, and investments. PaintCare maintains cash deposit and transaction accounts, along with investments, with various financial institutions and these values, from time to time, may exceed insurable limits under the Federal Deposit Insurance Corporation (FDIC) and Securities Investor Protection Corporation (SIPC). PaintCare has not experienced any credit losses on its cash and cash equivalents, and investments to date as it relates to FDIC and SIPC insurance limits. Management periodically assesses the financial condition of these financial institutions and believes that the risk of any credit loss is minimal.

5. Accounts Receivable

Accounts receivable related to the following programs were due as follows at December 31:

	2022	2021
California	\$ 3,411,421	\$ 2,546,825
New York	1,192,427	-
Washington	391,647	529,207
Colorado	361,431	435,946
Oregon	286,199	377,308
Minnesota	283,555	595,720
Connecticut	197,968	232,476
Maine	71,206	80,140
Rhode Island	50,125	56,258
District of Columbia	34,664	49,110
Vermont	 38,713	 51,009
Total accounts receivable	6,319,356	4,953,999
Less: allowance for doubtful accounts	(85,908)	(57,706)
Accounts receivable, net	\$ 6,233,448	\$ 4,896,293

Notes to Financial Statements December 31, 2022 and 2021

6. Investments and Fair Value Measurements

Net investment return consisted of the following for the years ended December 31:

	 2022	 2021
Interest and dividend income Net realized and unrealized (loss) gain Investment management fees	\$ 1,373,519 (8,270,961) (165,468)	\$ 1,216,669 2,209,604 (183,732)
Total investment return, net	\$ (7,062,910)	\$ 3,242,541

PaintCare invests a portion of its accumulated surplus in a portfolio with Merrill Lynch. The sole objective of the portfolio is to earn a return equal to the rate of inflation and thus preserve the purchasing power of its capital. Interest, dividends, changes in market value, and other investment activities are allocated to each state program based on the relative net asset balances of each state program. Oversight of the investments is provided by the PaintCare Budget and Finance Committee and by the PaintCare Board of Directors.

PaintCare follows FASB ASC 820, Fair Value Measurements and Disclosures, for its financial assets. This standard establishes a fair value hierarchy that prioritizes the inputs to valuation techniques used to measure fair value. Fair value measurement standards require an entity to maximize the use of observable inputs (such as quoted prices in active markets) and minimize the use of unobservable inputs (such as appraisals or other valuation techniques) to determine fair value. The categorization of a financial instrument within the hierarchy is based upon the pricing transparency of the instrument and does not necessarily correspond to the entity's perceived risk of that instrument.

The inputs used in measuring fair value are categorized into three levels. Level 1 inputs consist of unadjusted quoted prices in active markets for identical assets and liabilities and have the highest priority. Level 2 is based upon observable inputs other than quoted market prices, and Level 3 is based on unobservable inputs. Transfers between levels in the fair value hierarchy are recognized at the end of the reporting period.

In general, and where applicable, PaintCare uses quoted prices in active markets for identical assets to determine fair value. This pricing methodology applies to Level 1 investments. Level 2 inputs include government securities, which are valued based on quoted prices in less active markets.

Notes to Financial Statements December 31, 2022 and 2021

6. Investments and Fair Value Measurements (continued)

The following table presents PaintCare's fair value hierarchy for those assets measured on a recurring basis as of December 31, 2022:

		Level 1		Level 2	Level 3	Total
E-mitian.						
Equities:	Φ	675 452	Ф	Φ.	Φ.	655.452
Energy	\$	675,453	\$	- \$	- \$	675,453
Materials		719,099		-	-	719,099
Industrials		1,948,053		-	-	1,948,053
Consumer discretionary	7	1,613,504		-	-	1,613,504
Consumer staples		1,478,552		-	-	1,478,552
Health care		2,547,584		-	-	2,547,584
Financials		2,535,797		-	-	2,535,797
Information technology		3,131,480		-	-	3,131,480
Telecommunication						
service		993,792		-	-	993,792
Utilities		687,469		-	-	687,469
Real estate		492,479		-	-	492,479
Blend		140,845		_	_	140,845
Mutual funds:						
Exchange traded funds		6,360,310		-	-	6,360,310
Fixed income		11,455,611		-	-	11,455,611
Corporate bonds		5,145,921		-	-	5,145,921
Cash equivalents		1,253,085		_	_	1,253,085
Government securities:						
U.S. Treasury		-		11,033,637	_	11,033,637
U.S. Agency		-		3,304,470	-	3,304,470
Total investments	\$	41,179,034	\$	14,338,107 \$	- \$	55,517,141

Notes to Financial Statements December 31, 2022 and 2021

6. Investments and Fair Value Measurements (continued)

The following table presents PaintCare's fair value hierarchy for those assets measured on a recurring basis as of December 31, 2021:

		Level 1		Level 2	Level 3		Total
Equities:							
•	\$	512 202	Ф	O	,	- \$	512 202
Energy	Ф	513,392	Ф	- \$)	- Þ	513,392
Materials		761,332		-		-	761,332
Industrials		2,072,705		-		-	2,072,705
Consumer discretionary	7	2,394,567		-		-	2,394,567
Consumer staples		1,357,142		-		-	1,357,142
Health care		2,472,775		-		-	2,472,775
Financials		2,469,937		-		-	2,469,937
Information technology		4,212,549		-		-	4,212,549
Telecommunication							
service		1,603,182		-		-	1,603,182
Utilities		646,460		-		-	646,460
Real estate		702,934		-		-	702,934
Blend		94,454		-		-	94,454
Mutual funds:							
Exchange traded funds		6,690,359		-		-	6,690,359
Fixed income		12,631,950		-		-	12,631,950
Corporate bonds		6,903,831		-		-	6,903,831
Cash equivalents		1,578,305		-		-	1,578,305
Government securities:							
U.S. Treasury		-		11,614,320		_	11,614,320
U.S. Agency		-		3,859,857		-	3,859,857
Total investments	\$	47,105,874	\$	15,474,177	S	- \$	62,580,051

Notes to Financial Statements December 31, 2022 and 2021

7. Intangible Assets

Intangible assets consist of the following at December 31:

	 2022	2021		
Software Less: accumulated amortization	\$ 496,777 (350,380)	\$	477,262 (252,410)	
Intangible assets, net	\$ 146,397	\$	224,852	

Amortization expense for each year of the estimated remaining lives is estimated to be as follows for the years ending December 31:

2023 2024	\$ 97,970 48,427
Future estimated amortization	\$ 146,397

8. Related Party Transactions

ACA, a related party, is a separate, 501(c)(6) nonprofit organization working to advance the needs of the paint and coatings industry and the professionals who work in it. Through advocacy of the industry and its positions on legislative, regulatory, and judicial issues at the federal, state, and local levels, it acts as an effective ally, ensuring that the industry is represented and fairly considered. ACA also devotes itself to advancing industry efforts with regard to product stewardship, focuses on advancements in science and technology through its technical conferences and journals, as well as online training opportunities. ACA incorporated PaintCare for the sole purpose of implementing programs for post-consumer architectural paint. ACA maintains a controlling interest in PaintCare through the ability to appoint its Board of Directors.

In February 2011, ACA and PaintCare entered into an affiliation agreement whereby ACA charges PaintCare an administrative fee, annually, to cover the following expense categories: allocation of time incurred by PaintCare officers, allocation of other direct labor, and allocation of occupancy and infrastructure costs. The term of the agreement is for one year and it automatically renews for one-year terms unless canceled by either party.

Notes to Financial Statements December 31, 2022 and 2021

8. Related Party Transactions (continued)

For the years ended December 31, 2022 and 2021, the total administrative fees charged by ACA to PaintCare were \$3,416,530 and \$2,933,470, respectively. At December 31, 2022 and 2021, PaintCare owed ACA \$6,661,163 and \$7,098,980, respectively, which is recorded as due to affiliate in the accompanying statements of financial position.

9. Income Taxes

PaintCare is recognized as a tax-exempt organization under Section 501(c)(3) of the Internal Revenue Code (IRC), and is exempt from income taxes except for taxes on unrelated business activities.

No tax expense is recorded in the accompanying financial statements for PaintCare, as there was no unrelated business taxable income.

Management evaluated PaintCare's tax positions, and concluded that PaintCare's financial statements do not include any uncertain tax positions.

SUPPLEMENTARY INFORMATION


.

Schedule of Activities, Organized by Program For the Year Ended December 31, 2022

Patricular Note 1,000 1,											District of			General and	
Part			Oregon	California	Connecticut	Rhode Island	Minnesota	Vermont	Maine	Colorado	Columbia	Washington	New York	Administrative	Total
Part		\$	5 553 008 \$	31 816 730 \$	3 333 185 \$	858 301 \$	6.068.583 \$	810.635 \$	1 360 185 \$	6 601 551 \$	509.802 \$	8 112 788 °C	12 606 582 \$	_ \$	78 051 449
Page	1 and recovery rees	9	3,333,000 \$	31,610,737 \$	3,333,163 \$	656,571 \$	0,000,303 \$	810,033 \$	1,500,165	0,001,551 \$	307,802 \$	0,442,700 \$	12,070,382 \$	- ψ	78,031,447
Property Name	Total operating revenue and support		5,553,008	31,816,739	3,333,185	858,391	6,068,583	810,635	1,360,185	6,601,551	509,802	8,442,788	12,696,582	-	78,051,449
Control of the Control of Contr	Expenses														
Marche M	Program and delivery services:														
Commendation 20,009 4,517,54 22,464 17,46 489,375 17,448 41,972 22,229 11,6122 813,698 38,469 . 7,378,389 1,529 1,529 1,520	Collection support		52,293	3,788,395	452,291	146,673	445,235	109,303	166,021	575,247	37,614	484,942	960,041	-	7,218,055
Part	Transportation and processing		4,133,896	22,358,002	2,566,540	535,805	4,033,345	619,635	898,622	5,097,024	272,049	5,377,658	3,497,290	-	49,389,866
Manuscant	Communications		205,029	4,517,754	292,464	173,586	489,373	17,048	41,932	827,229	116,127	813,698	384,619	-	7,878,859
Other programs expenses 137,318 1,297,368 131,128 6,096 302,882 44,097 133,146 380,610 44,095 433,446 140,07 - 3,384,490 140,000 140,0	Legal fees		3,046	11,243	2,688	-	8,535	-	-	2,861	3,267	204	7,306	-	39,150
Total program and addivery services 4,571,582 32,227,69 3,466,111 918,790 5,304,423 804,083 1,231,721 7,002,971 501,981 7,548,80 5,598,353 5,088,353 5,0	State agency administrative fees		40,000	255,007	21,000	-	25,053	15,000	82,000	120,000	28,446	24,934	-	-	611,440
Central and administrative:	Other program expenses		137,318	1,297,368	131,128	62,906	302,882	43,097	133,146	380,610	43,995	453,444	849,097	-	3,834,991
Clarge	Total program and delivery services		4,571,582	32,227,769	3,466,111	918,970	5,304,423	804,083	1,321,721	7,002,971	501,498	7,154,880	5,698,353	-	68,972,361
Management fees	General and administrative:														
Management fees 1	Legal fees		-	-	-	-	-	-	-	-	-	-	-	266,125	266,125
Other expense	Management fees		-	-	-	-	-	-	-	-	-	-	-		3,253,455
Total general and administrative	Insurance		-	-	-	-	-	-	-	-	-	-	-	192,890	192,890
Total expenses 4,571,582 32,227,69 3,466,111 918,970 5,304,423 804,083 1,321,721 7,002,971 501,498 7,154,880 5,698,353 6,690,140 75,662,501 Change in Net Assets from Operations 981,426 (411,030) (132,926) (60,579) 764,160 6,552 38,464 (401,420) 8,304 1,287,908 6,998,229 (66,690,140) 2,388,948 Non-Operating Activity Investment return, net Change in Net Assets Before Allocation of General and Administrative Activities 981,426 (411,030) (132,926) (60,579) 764,160 6,552 38,464 (401,420) 8,304 1,287,908 6,998,229 (13,753,050) (4,673,962) General and Administrative Activities 981,426 (411,030) (132,926) (60,579) 764,160 6,552 38,464 (401,420) 8,304 1,287,908 6,998,229 (13,753,050) (4,673,962) General and Administrative Activities (313,177) (2,922,284) (266,517) (81,108) (421,769) (44,310) (100,692) (426,737) (50,965) (569,500) (1,493,081) 6,690,140 - 100,000 (1,400,000)	Other expense		-	-	-	-	-	-	-	-	-	-	-	2,977,670	2,977,670
Change in Net Assets from Operations 981,426 (411,030) (132,926) (60,579) 764,160 6,552 38,464 (401,420) 8,304 1,287,908 6,998,229 (6,690,140) 2,388,948 Non-Operating Activity Investment return, net	Total general and administrative		-	-	-	-	-	-	-	-	-	-	-	6,690,140	6,690,140
Non-Operating Activity Investment return, net Change in Net Assets Before Allocation of General and Administrative Activities 981,426 (411,030) (132,926) (60,579) 764,160 6,552 38,464 (401,420) 8,304 1,287,908 6,998,229 (13,753,050) (4,673,962) General and administrative allocation Investment allocation 10 (313,177) (2,922,284) (266,517) (81,108) (421,769) (44,310) (100,692) (426,737) (50,965) (50,965) (50,950) (1,93,081) 6,690,140 - 10 (31,751,050) (7,062,910) (7,062,910) 10 (4,673,962) (1,993,981)	Total expenses		4,571,582	32,227,769	3,466,111	918,970	5,304,423	804,083	1,321,721	7,002,971	501,498	7,154,880	5,698,353	6,690,140	75,662,501
Change in Net Assets Before Allocation of General and Administrative Activities	Change in Net Assets from Operations		981,426	(411,030)	(132,926)	(60,579)	764,160	6,552	38,464	(401,420)	8,304	1,287,908	6,998,229	(6,690,140)	2,388,948
Change in Net Assets Before Allocation of General and Administrative Activities 981,426 (411,030) (132,926) (60,579) 764,160 6,552 38,464 (401,420) 8,304 1,287,908 6,998,229 (13,753,050) (4,673,962) General and administrative allocation (313,177) (2,922,284) (266,517) (81,108) (421,769) (44,310) (100,692) (426,737) (50,965) (569,500) (1,493,081) 6,690,140 - Investment allocation - (5,723,364) (488,297) 12,848 - (782,450) (81,647) 7,062,910 - Total Change in Net Assets 668,249 (9,056,678) (399,443) (141,687) (145,906) (24,910) (62,228) (1,610,607) (124,308) 718,408 5,505,148 - (4,673,962) Net Assets (Deficit), beginning of year 2,472,922 65,359,607 3,895,821 954,656 5,004,771 (193,047) 678,757 8,879,649 941,129 1,870,731 (522,229) - 89,342,767	Non-Operating Activity														
General and Administrative Activities 981,426 (411,030) (132,926) (60,579) 764,160 6,552 38,464 (401,420) 8,304 1,287,908 6,998,229 (13,753,050) (4,673,962) General and administrative allocation (313,177) (2,922,284) (266,517) (81,108) (421,769) (44,310) (100,692) (426,737) (50,965) (59,500) (1,493,081) 6,690,140 - Investment allocation - (5,723,364) - - (488,297) 12,848 - (782,450) (81,647) - - 7,062,910 - Total Change in Net Assets 668,249 (9,056,678) (399,443) (141,687) (145,906) (24,910) (62,228) (1,610,607) (124,308) 718,408 5,505,148 - (4,673,962) Net Assets (Deficit), beginning of year 2,472,922 65,359,607 3,895,821 954,656 5,004,771 (193,047) 678,757 8,879,649 941,129 1,870,731 (522,229) - 89,342,767	Investment return, net		-	-	-	-	-	-	-	-	-	-	-	(7,062,910)	(7,062,910)
General and administrative allocation [313,177] (2,922,284) (266,517) (81,108) (421,769) (44,310) (100,692) (426,737) (50,965) (569,500) (1,493,081) 6,690,140 - Investment allocation - (5,723,364) (488,297) 12,848 - (782,450) (81,647) 7,062,910 Total Change in Net Assets Total Change in Net Assets 668,249 (9,056,678) (399,443) (141,687) (145,906) (24,910) (62,228) (1,610,607) (124,308) 718,408 5,505,148 - (4,673,962) (1,673,962) (Change in Net Assets Before Allocation of														
Investment allocation - (5,723,364) (488,297) 12,848 - (782,450) (81,647) 7,062,910 Total Change in Net Assets Total Change in Net Assets 668,249 (9,056,678) (399,443) (141,687) (145,906) (24,910) (62,228) (1,610,607) (124,308) 718,408 5,505,148 - (4,673,962) (1,610,607) (1,610,6	General and Administrative Activities		981,426	(411,030)	(132,926)	(60,579)	764,160	6,552	38,464	(401,420)	8,304	1,287,908	6,998,229	(13,753,050)	(4,673,962)
Total Change in Net Assets 668,249 (9,056,678) (399,443) (141,687) (145,906) (24,910) (62,228) (1,610,607) (124,308) 718,408 5,505,148 - (4,673,962) Net Assets (Deficit), beginning of year 2,472,922 65,359,607 3,895,821 954,656 5,004,771 (193,047) 678,757 8,879,649 941,129 1,870,731 (522,229) - 89,342,767	General and administrative allocation		(313,177)	(2,922,284)	(266,517)	(81,108)	(421,769)	(44,310)	(100,692)	(426,737)	(50,965)	(569,500)	(1,493,081)	6,690,140	-
Net Assets (Deficit), beginning of year 2,472,922 65,359,607 3,895,821 954,656 5,004,771 (193,047) 678,757 8,879,649 941,129 1,870,731 (522,229) - 89,342,767	Investment allocation		-	(5,723,364)	-	-	(488,297)	12,848	-	(782,450)	(81,647)	-	-	7,062,910	
	Total Change in Net Assets		668,249	(9,056,678)	(399,443)	(141,687)	(145,906)	(24,910)	(62,228)	(1,610,607)	(124,308)	718,408	5,505,148	-	(4,673,962)
Not Accept (Definit) and a funct. \$ 3,141.171 \$ 56,302.929 \$ 3,496.378 \$ 812.969 \$ 4.858.865 \$ (217.957) \$ 616.529 \$ 7.269.042 \$ 816.821 \$ 2.589.139 \$ 4.982.919 \$ - \$ 84.668.805	Net Assets (Deficit), beginning of year		2,472,922	65,359,607	3,895,821	954,656	5,004,771	(193,047)	678,757	8,879,649	941,129	1,870,731	(522,229)	-	89,342,767
$\frac{1}{\sqrt{2}} \frac{1}{\sqrt{2}} \frac{1}{\sqrt{2}$	Net Assets (Deficit), end of year	\$	3,141,171 \$	56,302,929 \$	3,496,378 \$	812,969 \$	4,858,865 \$	(217,957) \$	616,529 \$	7,269,042 \$	816,821 \$	2,589,139 \$	4,982,919 \$	- \$	84,668,805

Schedule of Activities, Organized by Program For the Year Ended December 31, 2021

										District of			General and	
		Oregon	California	Connecticut	Rhode Island	Minnesota	Vermont	Maine	Colorado	Columbia	Washington	New York	Administrative	Total
Operating Revenue and Support														
Paint recovery fees	\$	6,004,763 \$	36,562,083 \$	3,712,972 \$	959,460 \$	7,332,221 \$	940,824 \$	1,528,052 \$	7,188,288 \$	645,448 \$	7,177,469 \$	- \$	- \$	72,051,580
Total operating revenue and support		6,004,763	36,562,083	3,712,972	959,460	7,332,221	940,824	1,528,052	7,188,288	645,448	7,177,469	-	-	72,051,580
Expenses														
Program and delivery services:														
Collection support		73,523	3,382,046	496,113	159,445	376,479	77,773	154,340	565,391	42,510	714,369	-	-	6,041,989
Transportation and processing		4,724,976	23,257,761	2,350,669	592,179	4,522,049	580,973	912,673	4,646,488	240,433	3,205,769	-	-	45,033,970
Communications		44,445	4,491,661	338,788	214,175	320,554	13,731	32,175	754,596	137,446	142,277	67,685	-	6,557,533
Legal fees		-	-	-	-	13,189	-	-	-	-	-	161	-	13,350
State agency administrative fees		40,000	294,095	20,000	-	20,559	15,000	80,035	120,000	26,786	20,452	-	-	636,927
Other program expenses		141,454	1,179,108	140,086	58,019	316,035	56,167	106,383	317,346	25,926	325,936	209,077	-	2,875,537
Total program and delivery services		5,024,398	32,604,671	3,345,656	1,023,818	5,568,865	743,644	1,285,606	6,403,821	473,101	4,408,803	276,923	-	61,159,306
General and administrative:														
Legal fees		-	-	_	-	-	-	-	-	-	-	-	26,202	26,202
Management fees		-	-	_	-	-	-	-	-	-	-	-	2,755,595	2,755,595
Insurance		-	-	_	-	-	-	-	-	-	-	-	213,433	213,433
Other expense		-	-	-	-	-	-	-	-	-	-	-	2,398,607	2,398,607
Total general and administrative		-	-	-	-	-	-	-	-	-	-	-	5,393,837	5,393,837
Total expenses		5,024,398	32,604,671	3,345,656	1,023,818	5,568,865	743,644	1,285,606	6,403,821	473,101	4,408,803	276,923	5,393,837	66,553,143
Change in Net Assets from Operations		980,365	3,957,412	367,316	(64,358)	1,763,356	197,180	242,446	784,467	172,347	2,768,666	(276,923)	(5,393,837)	5,498,437
Non-Operating Activity														
Investment return, net		-	-	-	<u>-</u>	-	<u> </u>	<u> </u>	-	<u> </u>	-	<u>-</u>	3,242,541	3,242,541
Change in Net Assets Before Allocation of General and Administrative Activities		980,365	3,957,412	367,316	(64,358)	1,763,356	197,180	242,446	784,467	172,347	2,768,666	(276,923)	(2,151,296)	8,740,978
Other at and Administrative Activities		780,303	3,737,412	307,310	(04,336)	1,705,550	177,100	242,440	704,407	1/2,54/	2,700,000	(270,723)	(2,131,270)	6,740,776
General and administrative allocation		(305,546)	(2,954,447)	(281,565)	(83,276)	(421,408)	(49,414)	(104,870)	(403,223)	(48,231)	(539,002)	(202,855)	5,393,837	-
Investment allocation		-	2,681,305	-	-	194,328	(10,045)	-	342,456	34,497	-	-	(3,242,541)	<u> </u>
Total Change in Net Assets		674,819	3,684,270	85,751	(147,634)	1,536,276	137,721	137,576	723,700	158,613	2,229,664	(479,778)	-	8,740,978
Net Assets (Deficit), beginning of year		1,798,103	61,675,337	3,810,070	1,102,290	3,468,495	(330,768)	541,181	8,155,949	782,516	(358,933)	(42,451)	-	80,601,789
Net Assets (Deficit), end of year	\$	2,472,922 \$	65,359,607 \$	3,895,821 \$	954,656 \$	5,004,771 \$	(193,047) \$	678,757 \$	8,879,649 \$	941,129 \$	1,870,731 \$	(522,229) \$	- \$	89,342,767
(Delicity, olid of your		7	/ / /	-/	/	-/ / +	(/ / -		-// *	- / - +	// -	· / ·/ ·	-	/- /





A Program to Manage Leftover Paint

Each year about 800 million gallons of architectural paint are sold in the United States. Did you know that about 10 percent goes unused and is available for recycling?

California's paint stewardship law requires the paint manufacturing industry to develop a financially sustainable and environmentally responsible program to manage postconsumer (leftover) architectural paint. Paint manufacturers established PaintCare, a nonprofit organization, to run paint stewardship programs in states with applicable laws.

The program includes education about buying the right amount of paint, tips for using up remaining paint, and setting up convenient recycling locations throughout the state.

PaintCare Products

These products have a fee when you buy them and are accepted for drop-off at no additional cost:

- Interior and exterior architectural paints: latex, acrylic, water-based, alkyd, oil-based, enamel (including textured coatings)
- Deck coatings, floor paints (including elastomeric)
- · Primers, sealers, undercoaters
- Stains
- Shellacs, lacquers, varnishes, urethanes (single component)
- Waterproofing concrete/masonry/wood sealers and repellents (not tar or bitumen-based)
- Metal coatings, rust preventatives
- Field and lawn paints

Leaking, unlabeled, and empty containers are not accepted at drop-off sites.

Non-PaintCare Products

- · Paint thinners, mineral spirits, solvents
- Aerosol paints (spray cans)
- · Auto and marine paints
- Art and craft paints
- · Caulk, epoxies, glues, adhesives
- · Paint additives, colorants, tints, resins
- Wood preservatives (containing pesticides)
- · Roof patch and repair
- Asphalt, tar, and bitumen-based products
- · 2-component coatings
- Deck cleaners
- Traffic and road marking paints
- Industrial Maintenance (IM) coatings
- Original Equipment Manufacturer (OEM) (shop application) paints and finishes

For information about recycling and proper disposal of non-PaintCare products, please contact your garbage hauler, local environmental health agency, household hazardous waste program, or public works department.







Places to Take Leftover Paint

Paint recycling is more convenient with PaintCare. We set up paint drop-off sites throughout the state. To find your nearest drop-off site, use PaintCare's search tool at www.paintcare.org or call our hotline at (855) PAINT09.

How to Recycle

PaintCare sites accept all brands of leftover house paint, stain, and varnish, whether recently used or many years old. Containers must be five gallons or smaller, and some types of paint are not accepted. See back panel for a list of what PaintCare accepts for recycling.

All PaintCare drop-off sites accept up to five gallons of paint per visit. Some sites accept more. Please call sites in advance to make sure they can accept the amount of paint you would like to recycle.

Make sure all paint containers have lids and original labels, and load them securely in your vehicle. Take them to a drop-off site during their regular business hours. We'll take it from there.



What Happens to the Paint?

PaintCare makes sure that your leftover paint is remixed into recycled paint, used as a fuel, made into other products, or is properly disposed if no other beneficial use for it can be found.

Who Can Use the Program?

Households may drop off as much latex or oil-based paint as the site is willing to accept.

Businesses may drop off any amount of latex-based paint the site is willing to accept. To use the PaintCare program for oil-based paint, a business must qualify as an exempt generator under federal and any analogous state hazardous waste generator rules. Please visit www.paintcare.org/VSQG for more information on exempt generator rules. If your business does not qualify as an exempt generator, it will not be able to use the program for oil-based paint, but it can still use the program for latex products.

Do You Accept Large Volumes of Paint?

If you have at least 100 gallons of paint to recycle at your business or home, ask about our free large volume pickup service. Please visit www.paintcare.org for more details or to request a pickup.





PaintCare Fee

PaintCare is funded by a fee paid by paint manufacturers for each can of paint sold in the state. Manufacturers pass the fee to retailers, who then apply it to the price of paint. Retailers are encouraged to show the fee on customer receipts. The fee is based on the size of the container as follows:

\$0.00	Half pint or smaller
\$0.30	Larger than half pint up to smaller than 1 gallon
\$0.65	1 gallon up to 2 gallons
\$1.50	Larger than 2 gallons up to 5 gallons

Not a Deposit

The fee is not a deposit—it is part of the purchase price. The fee is used to fund the costs of running the program, including recycling, public education, staffing, and other expenses.

Contact Us

To learn more or find a drop-off site, please visit www.paintcare.org or call (855) PAINT09.





Paint Smarter

Scan the code above with your smart phone or visit **paintcare.org/paint-smarter** to get tips on how to buy the right amount of paint, use up what's left, and recycle the rest with PaintCare.

A nonprofit organization created by paint manufacturers, PaintCare is committed to making it easy and convenient to recycle leftover paint in states with paint stewardship laws.

xx-mcen-0522

Mini Card



About the Paint Recycling Program

Paint manufacturers created PaintCare, a nonprofit organization, to provide convenient places for households and businesses to recycle leftover paint. PaintCare sets up paint drop-off sites throughout states that pass paint stewardship laws.

PAINTCARE PRODUCTS

These products have a fee when you buy them and are accepted for drop-off at no additional cost:

- Interior and exterior architectural paints: latex, acrylic, water-based, alkyd, oil-based, enamel (including textured coatings)
- Deck coatings, floor paints (including elastomeric)
- Primers, sealers, undercoaters
- Stains
- Shellacs, lacquers, varnishes, urethanes (single component)
- Waterproofing concrete/masonry/wood sealers and repellents (not tar or bitumen-based)
- Metal coatings, rust preventatives
- Field and lawn paints

Leaking, unlabeled, and empty containers are not accepted at drop-off sites.

PAINTCARE FEE

The PaintCare fee is applied to the purchase price of architectural paint as required by law. The fee funds collection, transportation, and processing costs. The fee is based on container size as follows:

\$0.00	Half pint or smaller
\$0.30	Larger than half pint up to smaller than 1 gallon
\$0.65	1 gallon up to 2 gallons
\$1.50	Larger than 2 gallons up to 5 gallons

For more information or to find a place to take your unwanted paint for recycling, please ask for the PaintCare brochure, visit **paintcare.org**, or call **(855) PAINT09**.

8 NON-PAINTCARE PRODUCTS

- · Paint thinners, mineral spirits, solvents
- Aerosol paints (spray cans)
- Auto and marine paints
- · Art and craft paints
- · Caulk, epoxies, glues, adhesives
- · Paint additives, colorants, tints, resins
- Wood preservatives (containing pesticides)
- Roof patch and repair
- · Asphalt, tar, and bitumen-based products
- 2-component coatings
- Deck cleaners
- · Traffic and road marking paints
- · Industrial Maintenance (IM) coatings
- Original Equipment Manufacturer (OEM) (shop application) paints and finishes



Counter Mat

Recycle with PaintCare!



Buy Right: Consult with painting professionals and retailers to buy the right amount of paint and reduce potential waste.



Use It Up: Use up leftover paint on the surface you are painting, on additional painting projects around the house, or give it to someone else in your community.



Recycle the Rest: When you can't use up leftover paint, drop it off with PaintCare to get it recycled!

Visit www.paintcare.org to find a year-round paint dropoff site near you or schedule a large volume pickup.



What types of paint products can be recycled with PaintCare?

PAINTCARE PRODUCTS

The following are products included in the program. When purchased, the PaintCare fee is applied. These products are accepted at no additional cost when dropped off at PaintCare's participating drop-off sites.

- Interior and exterior architectural paints: latex, acrylic, water-based, alkyd, oil-based Deck coatings, floor paints (including textured coatings)
- Primers, sealers, undercoaters
- Stains
 Shellacs, lacquers, varnishes, urethanes (single component)
- Waterproofing concrete/masonry/wood sealers and repellents (not tar or bitumen-based)
- Metal coatings, rust preventatives Field and lawn paints

NON-PAINTCARE PRODUCTS

The following are non-PaintCare products and are not included in the program. When purchased, the PaintCare fee is not applied. They are not accepted at PaintCare's participating drop-off sites.

- · Paint thinners, mineral spirits, solvents
- Aerosol paints (spray cans) Auto and marine paints
- Art and craft paints
- Caulk, epoxies, glues, adhesives
 Paint additives, colorants, tints, resins
 Wood preservatives (containing pesticides)
- Roof patch and repair
 Asphalt, tar, and bitumen-based products
 2-component coatings
- Deck cleaners
- Traffic and road marking paints Industrial Maintenance (IM) coatings
- Original Equipment Manufacturing (OEM) (shop application) paints and finishes
- Containers that are leaking or empty, and containers without the original printed manufacturer's label are not accepted at retail drop-off sites

PROGRAM FUNDING

The PaintCare fee is applied to the purchase price of architectural paint sold in California as required by law. The fee is based on container size:

Half pint or smaller	\$0.00
Larger than half pint up to smaller than 1 gallon	\$0.30
1 gallon up to 2 gallons	\$0.65
Larger than 2 gallons up to 5 gallons	\$1.50

Recycle Paint at This Store



PAINTCARE PRODUCTS

Paint must be in sealed, original container with original manufacturer label.

- House paint and primers (latex or oil-based)
- Stains
- Deck and concrete sealers
- Clear finishes (e.g., varnishes, shellac)

NON-PAINTCARE PRODUCTS

- No leaking, unlabeled, or empty containers
- No aerosol spray paints
- No drums or containers larger than 5 gallons
- We cannot accept other hazardous waste or chemicals such as paint thinner, solvents, motor oil, spackle, glue, adhesive, roofing tar, pesticides, cleaning chemicals

Paint is accepted during business hours only. Staff will check all products before accepting.

For a complete list of PaintCare Products, please ask for the PaintCare brochure, visit www.paintcare.org, or call (855) PAINT09.



XX-WDSM-0621



We are a PaintCare Partner

The fee on the sale of paint in California funds our program.

Recycle with PaintCare

To learn more, visit **paintcare.org** or call **(855) PAINT09**.





PaintCare Products

These products have a fee when you buy them and are accepted for drop-off at no additional cost:

- Interior and exterior architectural paints: latex, acrylic, water-based, alkyd, oil-based, enamel (including textured coatings)
- Deck coatings, floor paints (including elastomeric)
- Primers, sealers, undercoaters
- Stains
- Shellacs, lacquers, varnishes, urethanes (single component)
- Waterproofing concrete/masonry/wood sealers and repellents (not tar or bitumen-based)
- Metal coatings, rust preventatives
- · Field and lawn paints

Products must be in original containers with original labels. Latex paint that is dried out and "rock hard" is also acceptable.

Non-PaintCare Products

These products do not have a fee when purchased and are not accepted at drop-off sites:

- Paint thinners, mineral spirits, solvents
- Aerosol paints (spray cans)
- Auto and marine paints
- Arts and crafts paints
- · Caulk, epoxies, glues, adhesives
- Paint additives, colorants, tints, resins
- Wood preservatives (containing pesticides)
- Roof patch and repair
- · Asphalt, tar, and bitumen-based products
- 2-component coatings
- Deck cleaners
- Traffic and road marking paints
- Industrial Maintenance (IM) coatings
- Original Equipment Manufacturer (OEM) (shop application) paints and finishes

Leaking, unlabeled, and empty containers are not accepted at drop-off sites.

To learn more, please call (855) PAINT09 or visit www.paintcare.org

XX-PPSM-0521

NO DUMPING

STOP! IT'S ILLEGAL to dump or abandon Paint, Oil, or other Hazardous Waste



THIS AREA MAY BE UNDER VIDEO SURVEILLANCE

Violators Will Be Prosecuted

PAINT STEWARDSHIP PROGRAMS IN THE U.S.

Large Volume Pickup (LVP) Service

Updated — November 2022



PaintCare offers a free pickup service to painting contractors, property managers, and others with large amounts of leftover architectural paint.

Who Is PaintCare?

PaintCare is a nonprofit organization established by the American Coatings Association to operate paint stewardship programs on behalf of paint manufacturers in states that pass paint stewardship laws.

In states with a paint stewardship program (see www.paintcare.org/states), PaintCare's primary effort is to set up conveniently located drop-off sites—places where households and businesses may take their unwanted paint for no charge. Sites set their own limits on the volume of paint they accept from customers per visit, usually from 5 to 20 gallons. To find a drop-off site near you, visit www.paintcare.org/drop-off-sites or call (855) PAINT09.

Large Volume Pickups

In states where PaintCare operates, those who have accumulated a large volume of paint may be eligible for PaintCare's large volume pickup service (LVP). Large volume means 100 or more gallons, measured by container size, not liquid volume. On a case-by-case basis, PaintCare may approve a pickup for less than 100 gallons. After two or three pickups, you may be switched to a recurring pickup service (see next page).

Drums and Bulked Paint Are Not Accepted

PaintCare only accepts paint in containers that are 5 gallons or smaller in size. Leave paint in original cans with original labels; do not combine or bulk paint from small cans into larger ones. If you have unwanted paint in drums or containers larger than 5 gallons, please contact a paint recycling company or a hazardous waste transportation company to assist you.

HOW TO REQUEST AN LVP

1. Sort and count your paint

Tally the number of each container size and the type of products you have, sorted into two categories: (1) water-based paints and stains, and (2) oil-based paints and stains and any other program products (sealers and clear top-coat products, such as varnish and shellac).

2. Fill out the request form

Fill out the Large Volume Pickup Request Form on our website at www.paintcare.org/pickup.
Call PaintCare at (855) PAINT09 if you have any difficulty using the web form.

Scheduling

After reviewing your form, PaintCare staff will either approve your site for a pickup or inform you of the best place to take your paint if you do not meet the requirements. Once approved, you will be put in contact with our licensed transporter to schedule a pickup. It may be several weeks before your pickup occurs.

On the Day of Your Pickup

Sort your products into the two categories as noted above and store them in an area that has easy access for the transporter. If the paint is far from where the transporter parks, the path between should be at least four feet wide to accommodate movement of the paint collection bins.



The transporter is responsible for packing the paint into the bins. Once your paint is properly packed and loaded onto the transporter's truck, you will sign a shipping document and receive a copy for your records. Your paint will then be taken to a state authorized processing facility for recycling.

Recurring Service for LVPs

For those that generate large volumes of leftover paint on a regular basis, a service for recurring pickups is available. With this service, you will be provided with collection bins and can request a pickup when at least three bins are filled. Your full bins will be swapped with empty bins each time a pickup occurs. You will be required to sign a contract with PaintCare, and PaintCare will provide onsite training on how to properly pack the paint.

Business Limits

To use the PaintCare program for oil-based paint, a business must qualify as an exempt generator under federal and any analogous state hazardous waste generator rules. Please visit www.paintcare.org/VSQG for more information on exempt generator rules. If your business does not qualify as an exempt generator, it will not be able to use the program for oil-based paint, but it can still use the program for latex products. (Non-exempt generators may use the pickup service in New York. Contact PaintCare for details.)

If You Have Products We Don't Accept

PaintCare does not accept certain paint products (such as aerosols and automotive finishes) or other hazardous waste. If you have solvents, thinners, pesticides, or any non-PaintCare products (see list to right for examples), we recommend that households contact their local household hazardous waste (HHW) program. Some HHW programs also allow businesses to use their program for a modest fee. Otherwise, businesses should contact a licensed hazardous waste transportation company.

What Products Are Covered?

The products accepted by the PaintCare program are the same products that have a fee when they are sold. PaintCare products include interior and exterior architectural coatings sold in container sizes of five gallons or less. They do not include aerosol products (spray cans), industrial maintenance (IM), original equipment manufacturer (OEM), or specialty coatings.

PAINTCARE PRODUCTS

- Interior and exterior architectural paints: latex, acrylic, water-based, alkyd, oil-based, enamel (including textured coatings)
- Deck coatings, floor paints
- Primers, sealers, undercoaters
- Stains
- Shellacs, lacquers, varnishes, urethanes
- Waterproofing concrete/masonry/wood sealers and repellents (not tar or bitumen-based)
- Metal coatings, rust preventatives
- Field and lawn paints

NON-PAINTCARE PRODUCTS

- Paint thinners, mineral spirits, solvents
- Aerosol paints (spray cans)
- Auto and marine paints
- Art and craft paints
- Caulking compounds, epoxies, glues, adhesives
- Paint additives, colorants, tints, resins
- Wood preservatives (containing pesticides)
- Roof patch and repair
- Asphalt, tar, and bitumen-based products
- 2-component coatings
- Deck cleaners
- Traffic and road marking paints
- Industrial Maintenance (IM) coatings
 Original Equipment Manufacturer (OEM) (shop application) paints and finishes

901 NEW YORK AVE NW WASHINGTON, DC 20001

PAINT STEWARDSHIP LAWS IN THE U.S.

Information for Painting Contractors

Updated — February 2023



How do paint stewardship laws affect painting contractors?

PaintCare

PaintCare is a nonprofit organization established by the American Coatings Association to implement manufacturer-led paint stewardship programs in states that pass paint stewardship laws. PaintCare currently operates programs in California, Colorado, Connecticut, District of Columbia, Maine, Minnesota, New York, Oregon, Rhode Island, Vermont, and Washington.

Paint Drop-Off Sites

The primary requirement of paint stewardship laws is for paint manufacturers to set up paint drop-off sites at retailers and other locations where households and businesses can take postconsumer (leftover) architectural paint, free of charge. Most drop-off sites are paint and hardware stores; others are waste transfer stations, recycling centers, landfills, and household hazardous waste (HHW) facilities. Participation as a drop-off site is voluntary. There are more than 2,400 drop-off sites across all PaintCare programs. To find a drop-off location, visit paintcare.org/drop-off-sites.

Fee and Funding

As required by laws in PaintCare jurisdictions, the program is funded by a fee (known as the PaintCare fee) that must be added by manufacturers to the wholesale price of all architectural paint sold in the state, including paint sold in stores and online. This fee is paid by manufacturers to PaintCare to fund program operations including paint collection and recycling, consumer education, and program administration. Displaying the fee on receipts is optional for retailers; however, PaintCare encourages retailers to show the fee to inform consumers about the program. (See reverse for complete listing of fees by state.)

Recommendations for Contractors

Preparing Estimates

When estimating jobs, contractors should take the PaintCare fee into account by checking with suppliers to make sure their quotes for paint products include the fee.

Pass Fee to Customers

PaintCare suggests that painting contractors pass on the fee to customers in order to recoup the fee they pay. Tell customers that quotes include the PaintCare fee and that the fee funds a statewide paint recycling program.

Convenient Paint Drop-Off Sites

With paint drop-off sites conveniently located throughout PaintCare states, anyone can drop off their leftover paint year-round. Many contractors report clearing out their storage spaces and no longer stockpiling paint. Contractors now have an answer for customers who ask what to do with old paint they no longer want; they can recommend that they use PaintCare drop-off sites too.

Most drop-off sites take 5 gallons per customer per trip, though some take more. All retail drop-off sites take paint from businesses, although some transfer stations and household hazardous waste programs only serve households. Always call a drop-off site ahead of visiting to make sure they have space for your volume and to confirm they take paint from businesses.

Pickup Service for Large Volumes

Painting contractors with at least 100 gallons of leftover paint to recycle may qualify to have their paint picked up by PaintCare for free. To learn more about this service or to request an appointment, visit www.paintcare.org/pickup or call (855) PAINT09.

Business Limits

To use the PaintCare program for oil-based paint, a business must qualify as an exempt generator under federal and any analogous state hazardous waste generator rules. Please visit www.paintcare.org/VSQG for more information on exempt generator rules. If your business does not qualify as an exempt generator, it will not be able to use the program for oil-based paint, but it can still use the program for latex products. (Non-exempt generators may use the pickup service in New York. Contact PaintCare for details.)

What Are the Fee Amounts?

The PaintCare fee is based on container size and varies from one program to another:

	Half pint or smaller	Larger than half pint up to smaller than 1 gallon	1 gallon up to 2 gallons	Larger than 2 gallons up to 5 gallons
California	\$0.00	\$0.30	\$0.65	\$1.50
Colorado	\$0.00	\$0.35	\$0.75	\$1.60
Connecticut	\$0.00	\$0.35	\$0.75	\$1.60
District of Columbia	\$0.00	\$0.30	\$0.70	\$1.60
Maine	\$0.00	\$0.35	\$0.75	\$1.60
Minnesota	\$0.00	\$0.49	\$0.99	\$1.99
New York	\$0.00	\$0.45	\$0.95	\$1.95
Oregon	\$0.00	\$0.45	\$0.95	\$1.95
Rhode Island	\$0.00	\$0.35	\$0.75	\$1.60
Vermont	\$0.00	\$0.49	\$0.99	\$1.99
Washington	\$0.00	\$0.45	\$0.95	\$1.95

What Products Are Covered?

The products accepted by the PaintCare program are the same products that have a fee when they are sold. PaintCare products include interior and exterior architectural coatings sold in containers of five gallons or less. They do not include aerosol products (spray cans), industrial maintenance (IM), original equipment manufacturer (OEM), or specialty coatings.

PAINTCARE PRODUCTS

- Interior and exterior architectural paints: latex, acrylic, water-based, alkyd, oil-based, enamel (including textured coatings)
- Deck coatings, floor paints
- Primers, sealers, undercoaters
- Stains
- Shellacs, lacquers, varnishes, urethanes
- Waterproofing concrete/masonry/wood sealers and repellents (not tar or bitumen-based)
- Metal coatings, rust preventatives
- Field and lawn paints

NON-PAINTCARE PRODUCTS

- Paint thinners, mineral spirits, solvents
- Aerosol paints (spray cans)
- Auto and marine paints
- Art and craft paints
- Caulking compounds, epoxies, glues, adhesives
- Paint additives, colorants, tints, resins
- Wood preservatives (containing pesticides)
- Roof patch and repair
- Asphalt, tar, and bitumen-based products
- 2-component coatings
- Deck cleaners
- Traffic and road marking paints
- Industrial Maintenance (IM) coatings
- Original Equipment Manufacturer (OEM) (shop application) paints and finishes

PAINT STEWARDSHIP PROGRAMS IN THE U.S.

Become a Retail Drop-Off Site for Paint

Updated — January 2023



PaintCare makes it easy for paint retailers to provide a convenient and valuable service for their community. Funding for the program comes from a fee applied to the price of architectural paint sold in states with paint stewardship laws.

PaintCare is a nonprofit organization established by the American Coatings Association to implement manufacturer-led paint stewardship programs in states that pass paint stewardship laws. PaintCare currently operates programs in California, Colorado, Connecticut, District of Columbia, Maine, Minnesota, New York, Oregon, Rhode Island, Vermont, and Washington.

Paint Drop-Off Sites

The primary requirement of paint stewardship laws is for paint manufacturers to set up paint drop-off sites at retailers and other locations where households and businesses can take postconsumer (leftover) architectural paint, free of charge.

Most drop-off sites are paint and hardware stores; others are waste transfer stations, recycling centers, landfills, and household hazardous waste (HHW) facilities. Participation as a drop-off site is voluntary. There are more than 2,400 drop-off sites across all PaintCare programs.

All retailers in active PaintCare states should 1) be aware of the program, 2) that the PaintCare fee is applied to the price of architectural paint products, and 3) that drop-off sites are available throughout the state.

Benefits to Retailers and Their Customers

There are many benefits to becoming a paint drop-off site. As a participating retailer, you will:

- Make recycling of leftover paint more convenient for your customers
- Support the paint industry's effort to lead the way in being responsible for end-of-life management of its products
- Keep leftover paint out of landfills and put to a beneficial use
- Promote your store's environmental responsibility
- Increase customer foot traffic and sales opportunities
- Help relieve local government of their cost of managing leftover paint
- Be advertised by PaintCare on their website and in consumer outreach efforts
- Help your state conserve resources, keep paint out of the waste stream, and prevent the improper disposal of paint in your community

Become a Paint Drop-Off Site

Retailers interested in becoming drop-off sites can fill out the Interest Form available at www.paintcare.org/drop-off-site-interest-form/.



PaintCare Drop-Off Sites Receive Free of Charge

- Reusable bins for storing collected PaintCare products
- Transportation and recycling of the collected PaintCare products
- Training materials and staff training at your site
- Program brochures, signage, and customer education materials
- Paint spill kits
- Listing of your store as a drop-off site on our website and in advertisements and promotional materials

Drop-Off Site Responsibilities

- Provide secure storage area for reusable paint collection bins
- Accept all brands of leftover PaintCare products from the public during regular business hours
- Place only PaintCare products in reusable collection bins, taking care not to open containers
- Keep bins neat and properly packed
- Complete minimal paperwork related to tracking outgoing paint shipments
- Ensure all staff maintain training on PaintCare program guidelines and operating procedures
- Display "drop-off site" signs in store window and provide consumers education materials about the program



What Products Are Covered?

The products accepted by the PaintCare program are the same products that have a fee when they are sold. PaintCare products include interior and exterior architectural coatings sold in container sizes of five gallons or less. They do not include aerosol products (spray cans), industrial maintenance (IM), original equipment manufacturer (OEM), or specialty coatings.

PAINTCARE PRODUCTS

- Interior and exterior architectural paints: latex, acrylic, water-based, alkyd, oil-based, enamel (including textured coatings)
- Deck coatings, floor paints
- Primers, sealers, undercoaters
- Stains
- Shellacs, lacquers, varnishes, urethanes
- Waterproofing concrete/masonry/wood sealers and repellents (not tar or bitumen-based)
- Metal coatings, rust preventatives
- Field and lawn paints

NON-PAINTCARE PRODUCTS

- Paint thinners, mineral spirits, solvents
- Aerosol paints (spray cans)
- Auto and marine paints
- Art and craft paints
- Caulking compounds, epoxies, glues, adhesives
- Paint additives, colorants, tints, resins
- Wood preservatives (containing pesticides)
- Roof patch and repair
- Asphalt, tar, and bitumen-based products
- 2-component coatings
- Deck cleaners
- Traffic and road marking paints
- Industrial Maintenance (IM) coatings
 Original Equipment Manufacturer (OEM) (shop application) paints and finishes

901 NEW YORK AVE NW

CALIFORNIA PAINT STEWARDSHIP PROGRAM

How Does the California Paint Stewardship Program Affect Paint Retailers?

Updated — January 2023



California's paint stewardship law requires a fee to be applied to the price of architectural paint sold in California. Retail stores must pass the fee on to consumers and may volunteer to be a drop-off site. The program started in October 2012.

PaintCare

PaintCare is a nonprofit organization established by the American Coatings Association to implement manufacturer-led paint stewardship programs in states that pass paint stewardship laws. PaintCare currently operates programs in California, Colorado, Connecticut, District of Columbia, Maine, Minnesota, New York, Oregon, Rhode Island, Vermont, and Washington.

Paint Drop-Off Sites

The primary requirement of paint stewardship laws is for paint manufacturers to set up paint drop-off sites at retailers and other locations where households and businesses can take postconsumer (leftover) architectural paint, free of charge. PaintCare has established more than 2,400 paint drop-off sites across its programs. Most sites are paint and hardware stores, as well as government run waste collection facilities.


Participation as a Drop-Off Site is Voluntary

Paint retailers are encouraged to participate as drop-off sites. Participating as a drop-off site can increase foot traffic and provide an environmentally responsible service for the community by making it convenient for their customers to recycle leftover paint.

Store staff will screen and accept paint from the public. All supplies, including collection bins, as well as transportation and recycling of the paint, and site training, will be provided by the PaintCare program. PaintCare also promotes sites to the local community.

BECOME A PAINT DROP-OFF SITE

Retailers interested in becoming drop-off sites can fill out the Interest Form available at www.paintcare.org/drop-off-site-interest-form.



REQUIREMENTS OF RETAILERS

1. Check Registered Manufacturers and Brands

Retailers must ensure that they do not sell unregistered brands of architectural paint by monitoring the brand lists posted on the PaintCare website at www.paintcare.org/manufacturers and the CalRecycle website at www.calrecycle.ca.gov/paint/mfrbrands. If you are a retailer and do not see a manufacturer or brand of paint sold in your store on the lists, please contact PaintCare at (855) PAINT09.

2. Pass on the PaintCare Fee

State law requires that a stewardship fee (PaintCare fee) is applied by manufacturers to the wholesale price of architectural paint sold in stores and online in California. This fee funds all aspects of running the program. The fee is not a tax.

The fee is remitted by manufacturers to PaintCare. Manufacturers then pass the fee to their dealers and retailers, who add it to the wholesale price of covered products. Retailers should see the PaintCare fee on

invoices from suppliers. The law also requires that retailers and distributors apply the fee to the price of architectural paint they sell. The fee paid by customers to retailers offsets the fee charged to the retailers. This ensures a level playing field for all parties.

3. Record Keeping

Retailers are required to maintain records for three years that identify the manufacturer, the date(s) paint was purchased from suppliers, and the date(s) paint was sold to the consumer. Retailers may maintain this information in any way they believe will verify compliance in the event of a review by CalRecycle, the state oversight agency. CalRecycle may use a variety of mechanisms to verify retailer compliance, including, but not limited to, program awareness, physical inspection, product review, and inspection of records as noted above. CalRecycle has stated that it takes a progressive enforcement approach, with education being the first step in the case of noncompliance. If you have additional questions about this requirement, please email CalRecycle at paint@calrecycle.ca.gov.

COMMON QUESTIONS

How much is the fee?

The fee is by container size, as follows:

\$ 0.00 — Half pint or smaller

\$ 0.30 — Larger than half pint up to smaller than 1 gallon

\$0.65 - 1 gallon up to 2 gallons

\$1.50 — Larger than 2 gallon up to 5 gallons

How is the fee calculated?

The fee is set to cover the cost of a fully operating program. PaintCare estimated the annual program expenses and sales of architectural paint in California and determined a fee structure that will provide the revenue needed to fund the program. PaintCare is a nonprofit organization and operates programs on a state-by-state basis, so the fee may increase or decrease in the future and is different from state to state.

Is sales tax applied to the fee itself?

Yes. The fee is part of the purchase price; therefore, sales tax is collected on the fee. The fee itself is not a tax

Is the fee a deposit to be returned to customers?

The fee is not a deposit. The fee is used entirely to cover the expenses of running the program. The fee is not given back as a deposit for dropping off PaintCare products or empty paint cans (empty cans are not accepted by the PaintCare program at all).

Are we required to show the fee on receipts?

Showing the fee on receipts is not required, but most stores show the fee in order to explain the price increase to their customers. PaintCare encourages retailers to display the fee to increase awareness of the program.

Do we refund the fee if a product is returned?

Yes, the fee should be refunded because it is part of the purchase price.

How does the public know about the fee?

PaintCare provides printed materials for retailers to distribute to the public to help explain the purpose of the fee, how the program works, and how to find a paint dropoff site. Translated materials are available in Spanish and over two dozen other languages, provided upon request. Additional materials can be ordered as needed for no charge. In addition to retailers, PaintCare works with contractor associations to inform professional painting contractors and conducts general outreach campaigns that may include digital and online advertising, direct mail, newspaper, radio, and television.

What products are covered?

Architectural paints include most house paints, stains, and clear coatings (e.g., varnish and shellac). For the definition of architectural paint for the purposes of this program or examples of PaintCare and non-PaintCare products, please contact PaintCare or visit www.paintcare.org.

Contact

Visit www.paintcare.org/CA or call (855) PAINT09 for the contact information of the PaintCare coordinator in your area.

901 NEW YORK AVE NW WASHINGTON, DC 20001 (855) PAINT09 www.paintcare.org info@paint.org

PAINT STEWARDSHIP PROGRAMS IN THE U.S.

About the PaintCare Fee

Updated — February 2023



Paint stewardship laws require retailers to add a fee to architectural paint products and make sure they are not selling unregistered brands of architectural paint.

PaintCare

PaintCare is a nonprofit organization established by the American Coatings Association to implement manufacturer-led paint stewardship programs in states that pass paint stewardship laws. PaintCare currently operates programs in California, Colorado, Connecticut, District of Columbia, Maine, Minnesota, New York, Oregon, Rhode Island, Vermont, and Washington. The main goal of PaintCare is to decrease paint waste and recycle more postconsumer paint by setting up convenient drop-off sites in each state.

What is the recovery fee and how does it work?

The PaintCare program is funded through a paint stewardship fee called the PaintCare fee. The PaintCare fee is applied to the purchase price of architectural paint. The fee funds collection, transportation, and processing of unused

postconsumer (leftover) architectural paint, public education about proper paint management, and administrative costs. The fee is paid to PaintCare by paint manufacturers. This fee is then added to the wholesale and retail purchase price of paint, passing the cost of managing postconsumer paint to everyone who purchases paint. This reduces local and state government costs for paint management and provides a funding source for a more convenient, statewide paint management program.

Do retailers have to pass on the fee?

Yes, each state or jurisdiction's law requires retailers to pass on the fee to consumers, ensuring a level playing field for all parties. This requirement includes paint sold online on any ecommerce websites.

Recommendations for Contractors

Preparing Estimates

When estimating jobs, contractors should take the PaintCare fee into account by checking with suppliers to make sure their quotes for paint products include the fee.

Pass Fee to Customers

PaintCare suggests that painting contractors pass on the fee to customers in order to recoup the fee they pay. Tell customers that quotes include the PaintCare fee and that the fee funds a statewide paint recycling program.

How much is the fee?

The PaintCare fee is based on container size and varies from one program to another:

	Half pint or smaller Larger than half pint up 1 gallon up to 2 to smaller than 1 gallon gallons			Larger than 2 gallons up to 5 gallons		
California	\$0.00	\$0.30	\$0.65	\$1.50		
Colorado	\$0.00	\$0.35	\$0.75	\$1.60		
Connecticut	\$0.00	\$0.35	\$0.75	\$1.60		
District of Columbia	\$0.00	\$0.30	\$0.70	\$1.60		
Maine	\$0.00	\$0.35	\$0.75	\$1.60		
Minnesota	\$0.00	\$0.49	\$0.99	\$1.99		
New York	\$0.00	\$0.45	\$0.95	\$1.95		
Oregon	\$0.00	\$0.45	\$0.95	\$1.95		
Rhode Island	\$0.00	\$0.35	\$0.75	\$1.60		
Vermont	\$0.00	\$0.49	\$0.99	\$1.99		
Washington	\$0.00	\$0.45	\$0.95	\$1.95		

How is the fee initially calculated?

When a new program starts, the fee is set to cover the cost of a fully implemented program. PaintCare estimates annual sales of paint in each state and then divides the cost of the program in that state by the number of containers sold in that state. Next, the fee is adjusted based on container size by taking into consideration the typical percentage of unused paint for each size (e.g., the percentage of unused paint from one 5 gallon container is typically less than from five 1 gallon containers).

PaintCare is a nonprofit organization, so the fee may be decreased if set at a level beyond what is needed to cover program expenses. Likewise, the fee may be increased if PaintCare does not collect enough revenue to cover the costs to operate the state program.

Are retailers required to show the fee on receipts?

While it's not required, PaintCare encourages retailers to list the PaintCare fee on purchase receipts to aid in consumer education, and most stores do so.

Is the fee taxable?

Yes, the fee is part of the purchase price of paint. Sales tax is collected on the fee in most cases, except in Oregon, a state that does not have a sales tax, and Maine, per supplemental legislation.

Is the fee to be applied to paint sold to customers who are exempt from sales tax?

Yes, government agencies and other organizations that are exempt from sales tax in PaintCare States must still pay the fee, because it is part of the price of paint. However, the fee, like the rest of the product price, should not be taxed for sales tax-exempt organizations.

Is the fee a deposit that is returned to customers when they bring paint to a drop-off site?

No, the fee is not a deposit. The fee is used entirely to cover the cost of running the program.

Do retailers return the fee if someone returns a product?

Yes. The fee should be returned as part of the purchase price.

How does the public know about the fee?

PaintCare provides public education materials to retailers. These materials explain the purpose of the fee, where to take paint for recycling, and other information about the program. When a new state program begins, PaintCare mails a package of materials to retailers. As needed, retailers may order additional free materials from PaintCare at any time. In addition to retailer information, PaintCare works with contractor associations to provide information to trade painters and conducts general outreach including newspaper, radio, television, and online advertising.

How do we as retailers know what products to put the fee on?

Suppliers' invoices should indicate that you are being charged the fee, so you simply pass on the fee for those items. Additionally, PaintCare and each state's oversight agency list all architectural paint manufacturers and brands that are registered for the program on their websites. Retailers may not sell brands that are not registered with the program. If your store sells architectural coatings that are not on the list of registered products, please notify PaintCare so we can contact the manufacturer to get them registered.

What products are covered?

The products accepted at PaintCare drop-off sites are the same products that have a fee when they are sold. PaintCare Products include interior and exterior architectural coatings sold in container sizes of five gallons or less. They do not include aerosol products (spray cans), industrial maintenance (IM), original equipment manufacturer (OEM), or specialty coatings. For a detailed list of PaintCare and non-PaintCare products, please visit www.paintcare.org/products-we-accept.

FOR NEW PROGRAMS

Do we apply the fee to sales on the first day of the program for inventory purchased before the first day of the program, even though we didn't pay a fee for the product to the distributor or manufacturer?

Yes, retailers must add the fee on all covered products sold on or after the first day of the program, regardless of when (before or after program launch) they were purchased from the distributor or manufacturer.

901 NEW YORK AVE NW WASHINGTON, DC 20001 (855) PAINT09 www.paintcare.org info@paint.org

PAINT STEWARDSHIP PROGRAM IN THE U.S.

Information for HHW Programs

Updated — January 2023



Paint stewardship laws benefit household hazardous waste (HHW) programs.

PaintCare

PaintCare is a nonprofit organization established by the American Coatings Association to implement manufacturer-led paint stewardship programs in states that pass paint stewardship laws. PaintCare currently operates programs in California, Colorado, Connecticut, District of Columbia, Maine, Minnesota, New York, Oregon, Rhode Island, Vermont, and Washington. The main goal of the programs is to decrease paint waste and recycle more postconsumer (leftover) paint.

Paint Drop-Off Sites

The primary requirement of paint stewardship laws is for paint manufacturers to set up paint drop-off sites at retailers and other locations where households and businesses can take leftover architectural paint free of charge. PaintCare has established more than 2,400 paint drop-off sites across its programs. While most sites are paint and hardware stores, solid waste facilities including transfer stations, recycling centers, and landfills, as well as household hazardous waste collection programs are also important partners and may participate as paint drop-off sites and have their paint transportation and recycling costs paid by PaintCare.



Become a Drop-Off Site

HHW programs that would like their facilities and/or events to become paint drop-off sites can fill out fill out the interest form available at www.paintcare.org/drop-off-site-interest-form/.

Benefits of Partnering with PaintCare

There are many benefits to becoming a paint drop-off site. The cost of transportation and recycling of products accepted by PaintCare (e.g., paint, stain, varnish) will be paid by PaintCare. As a participating drop-off site, you will:

- Save on paint management (supplies, transportation, and recycling) and public outreach
- Help your state conserve resources, keep paint out of the solid waste stream, and prevent the improper disposal of paint in your community
- Make recycling of leftover paint more convenient for your community

Water-Based (Latex) Paint is a Resource

An important goal of PaintCare is to conserve resources and increase the amount of paint that is recycled. In areas where HHW programs do not accept water-based paint, households and businesses are often instructed to let water-based paint dry out and then dispose of the dry paint in the trash. Through the PaintCare program, all paint—including latex paint—is recycled to the maximum extent possible.

PaintCare Drop-Off Sites Receive Free of Charge

- Staff training at your site
- Reusable paint collection bins
- Paint transportation and processing services
- Site signage
- Compensation for value-added services including paint reuse programs, bulking of oil-based paint, and other optional services
- Publicity of HHW site or event (optional)

Drop-Off Site Responsibilities

- Provide secure storage area for reusable paint collection bins
- Accept all brands of leftover PaintCare products from the public during operating hours
- Place only PaintCare products in bins
- Keep bins neat and properly packed
- Complete minimal paperwork related to tracking outgoing paint shipments
- Ensure all staff maintain training on PaintCare program guidelines and operating procedures

How do billing and payments work?

- In the most common scenario, when your site ships out PaintCare products, the hauler sends PaintCare an invoice directly. This avoids the need for reimbursement.
- If your site also contracts with PaintCare for valueadded services such as paint reuse, your program sends an invoice to PaintCare for reimbursement.

Will PaintCare Require Operational Changes?

- If your program does not currently accept latex paint, PaintCare will not require you to do so. If you wish to start accepting latex, PaintCare will cover the transportation and processing costs.
- If your program does not currently accept paint from businesses, PaintCare will not require you to do so. If you wish to start accepting paint from businesses, PaintCare will cover the transportation and processing costs.
- HHW programs may continue to put restrictions on who can use their programs, e.g., to residents of certain towns or cities. (PaintCare retail drop-off sites accept paint from anyone in the state, and from both households and businesses.)

Our Program Would Like to Partner with PaintCare, What Are Our Next Steps?

- Contact PaintCare to begin contracting discussions as early as possible
- Analyze your current operations so you can describe them in detail to PaintCare to help determine the most appropriate type of contracting approach for your program
- Reach out internally to those who will be involved with the contracting process to understand their needs and time constraints
- Consult with staff involved with paint management operations to ensure they understand how partnership with PaintCare works and to address any questions and concerns with PaintCare staff
- Review the Fact Sheet: Contracting with PaintCare for more details on contract types and other considerations as you prepare. Get a copy by contacting PaintCare or find the fact sheet in the Waste Facilities section of www.paintcare.org.

901 NEW YORK AVE NW WASHINGTON, DC 20001 (855) PAINT09 www.paintcare.org info@paint.org

PAINT STEWARDSHIP PROGRAMS IN THE U.S.

Information for Solid Waste Facilities Including Transfer Stations, Recycling Centers, and Landfills



Updated — January 2023

PaintCare supports paint collection activities at solid waste facilities in states with paint stewardship laws. Funding for the program comes from a fee applied to the price of architectural paint sold in these states.

PaintCare

PaintCare is a nonprofit organization established by the American Coatings Association to implement manufacturer-led paint stewardship programs in states that pass paint stewardship laws. PaintCare currently operates programs in California, Colorado, Connecticut, District of Columbia, Maine, Minnesota, New York, Oregon, Rhode Island, Vermont, and Washington.

Paint Drop-Off Sites

The primary requirement of paint stewardship laws is for paint manufacturers to set up paint drop-off sites at retailers and other locations where households and businesses can take postconsumer (leftover) architectural paint, free of charge. PaintCare has established more than 2,400 paint drop-off sites across its programs. While most sites are paint and hardware stores, solid waste facilities including transfer stations, recycling centers, and landfills, as well as household hazardous waste (HHW) facilities, may participate as paint drop-off sites.

Become a Drop-off Site

Solid Waste Facilities that would like to become a drop-off site can fill out the interest form available at www.paintcare.org/drop-off-site-interest-form/.

Benefits to Solid Waste Facilities and Their Customers of Becoming a PaintCare Drop-Off Site

There are many benefits to becoming a paint drop-off site. The cost of transportation and recycling of PaintCare accepted products (e.g., paint, stain, varnish) will be paid by PaintCare. As a participating drop-off site, you will:

- Make recycling of leftover paint more convenient for your customers
- Help relieve local government of their cost of managing leftover paint
- Help your state conserve resources, keep paint out of the solid waste stream, and prevent the improper disposal of paint in your community
- Optional: offer paint in good condition collected at your site to the public for reuse and receive a reimbursement of \$1.60 per gallon. See our fact sheet, Reuse Program – Compensation and Reporting, for more information.

PaintCare Drop-Off Sites Receive Free of Charge

- Bins for storing collected PaintCare products
- Transportation and recycling of the collected PaintCare products
- Training materials and staff training at your site
- Program brochures, signage, and customer education materials
- Optional: listing your drop-off site on PaintCare website and in ads and promotional materials

Drop-Off Site Responsibilities

- Provide secure storage area for paint collection bins
- Accept all brands of leftover PaintCare products from the public during operating hours
- Place only PaintCare products in paint collection bins, taking care not to open containers
- Keep paint collection bins neat and properly packed
- Complete minimal paperwork related to tracking outgoing paint shipments
- Ensure all staff maintain training on PaintCare drop-off site guidelines and operating procedures

Water-Based (Latex) Paint is a Resource

An important goal of PaintCare is to conserve resources and increase the amount of paint that is recycled. In areas where HHW programs do not accept water-based paint, households and businesses are often instructed to let water-based paint dry out and then dispose of the dry paint in the trash. Through the PaintCare program, all paint—including latex paint—is recycled to the maximum extent possible.

Will Becoming a PaintCare Drop-Off Site Require Operational Changes?

No. Your facility may continue to put restrictions on who can access the paint collection program at your site. If your facility only services a specific geographic region (e.g., specific towns, cities, or counties), you will not be required to service customers that live outside of your service area. Similarly, if your facility is not permitted to take business waste, you will not be required to do so. (PaintCare retail sites accept paint from anyone in the state and from both households and businesses.)

Benefits of PaintCare to Solid Waste Facilities

Solid waste facilities that generate leftover paint but are not PaintCare drop-off sites can still participate in the PaintCare program.

- Solid waste facilities, like other entities, can drop off leftover paint at PaintCare sites. All PaintCare drop-off sites accept up to 5 gallons of paint, but some PaintCare sites accept more. Visit paintcare.org/drop-off-locations to find a site.
- PaintCare offers a free pickup service for households, businesses, and organizations that have accumulated 100+ gallons of paint measured by container size (not volume). Learn more about this in our fact sheet titled Large Volume Pickup (LVP) Service or at paintcare.org/pickup.
- For entities that generate large volumes of unwanted paint on a regular basis, a service for recurring direct pickups is available. Contact PaintCare for additional information.

What Products Are Covered?

The products accepted by the PaintCare program are the same products that have a fee when they are sold. PaintCare products include interior and exterior architectural coatings sold in container sizes of five gallons or less. They do not include aerosol products (spray cans), industrial maintenance (IM), original equipment manufacturer (OEM), or specialty coatings.

PAINTCARE PRODUCTS

- Interior and exterior architectural paints: latex, acrylic, water-based, alkyd, oil-based, enamel (including textured coatings)
- Deck coatings, floor paints
- Primers, sealers, undercoaters
- Stains
- Shellacs, lacquers, varnishes, urethanes
- Waterproofing concrete/masonry/wood sealers and repellents (not tar or bitumen-based)
- Metal coatings, rust preventatives
- Field and lawn paints

NON-PAINTCARE PRODUCTS

- Paint thinners, mineral spirits, solvents
- Aerosol paints (spray cans)
- Auto and marine paints
- Art and craft paints
- Caulking compounds, epoxies, glues, adhesives
- Paint additives, colorants, tints, resins
- Wood preservatives (containing pesticides)
- Roof patch and repair
- Asphalt, tar, and bitumen-based products
- 2-component coatings
- Deck cleaners
- Traffic and road marking paints
- Industrial Maintenance (IM) coatings
 Original Equipment Manufacturer (OEM) (shop application) paints and finishes

901 NEW YORK AVE NW WASHINGTON, DC 20001 (855) PAINT09 www.paintcare.org info@paint.org

FOR GOVERNMENT AGENCIES PARTNERING WITH PAINTCARE

Joint Outreach Projects

Updated — January 2022



Introduction

If you are a local government that has partnered with PaintCare, we offer limited funding support for outreach activities that promote the PaintCare program. We are most interested in partnering with you when setting up new PaintCare sites, where participation is low, or to promote one-day household hazardous waste events to boost the amount of paint collected. We support radio, newspaper, social media, and direct mail, and will consider other media.

REVIEW AND APPROVAL

Project budgets and all creative work must be reviewed and pre-approved by PaintCare. Creative work includes text, images, and scripts. All projects must include PaintCare's website address and logo and mention that other PaintCare drop-off sites can be found at www.paintcare.org.

PROPOSAL FORM

Please complete our Proposal Form for Joint Outreach Projects on the Waste Facilities page at www.paintcare.org/joint-outreach/, or email brodgers@paint.org with questions.

IMAGES

We have artwork and photos you can borrow for creating drafts at www.flickr.com/photos/paintcare/, but please be sure to request permission to use them in your final design.

Your Responsibilities

At the start of each project, we request that you provide PaintCare with draft text, dimensions and/or specs, and due dates for the materials.

PRINT (BROCHURES, POSTCARDS, ETC.)

You are responsible for sending artwork files to your printer, coordinating mailings, and distribution. After the project is completed, we request a description of how, when, and where the piece was distributed and an electronic copy of the final piece.

NEWSPAPER

You are responsible for scheduling and sending artwork files to the newspaper. After the project is completed, we request a list of run dates for each newspaper and a scan of each ad.

RADIO

You are responsible for providing the pre-approved scripts to the stations and handling scheduling. After the project is completed, we request you provide text of the final script with a list of run dates and times.

DIGITAL MEDIA & OTHER

We are open to other types of projects such as digital advertising and social media campaigns, as well as other forms of outreach. Please coordinate details in advance and send PaintCare supporting documentation along with your invoice so we have a record of the projects and examples to show others.

Design Assistance

PaintCare can provide assistance with basic layout and graphic design for print and digital projects. When we provide this type of assistance, we will provide electronic files for you to send for printing or ad placement. Other than editing and commenting on scripts, we do not provide in-house assistance with audio or video production.

Please allow plenty of time for project planning, approvals, and editing. Depending on the time of year, this may take 4–8 weeks.

Reimbursement

PaintCare provides reimbursements for pre-approved projects only. We do not provide money up front, pay vendors directly, or accept requests for reimbursements on projects that have already been completed. Generally, PaintCare will reimburse costs for pre-approved projects proportional to the amount of the project dedicated to PaintCare information. Funding amounts may also differ depending on budgets available and our other outreach taking place in your area.

To be reimbursed after the project is completed, send an invoice from your government agency, samples of final pieces, and copies of invoices from your vendors to paintcare@bill.com and copy Brett Rodgers at

brodgers@paint.org. The "To:" space on the invoice should be addressed to PaintCare Inc., 901 New York Ave NW, Suite 300 West, Washington DC, 20001. In the space for purchase orders please write "6369 Communications: Other, Joint Projects." See sample invoice below.

{SAMPLE INVOICE}

Environmental Services Program

Washington County 123 Government Way Anytown, State 55776

June 24, 2021

Invoice: 2452187

Purchase Order: 6369 Communications: Other, Joint Projects

Outreach Department PaintCare Inc. 901 New York Ave NW #300W Washington DC, 20005

Description:

- Newspaper ad promoting one day event held in Anytown on May 1, 2021
- Three 5x5 ads ran on April 13, 2021 in the County Journal
- Total invoices from newspapers: \$1,487.00
- Invoice and copy of one ad are attached
- Per prior discussion, PaintCare agreed to reimburse county for \$750
- Contact person: Marie Chen, 202-555-1212

Invoice Amount: \$750.00

Remit to:

Environmental Services Program Washington County 123 Government Way Anytown, State 55776

901 NEW YORK AVE NW WASHINGTON, DC 20001 (855) PAINT09 www.paintcare.org info@paint.org

FACT SHEET FOR OFFERING A REUSE PROGRAM

Reuse Programs - Compensation & Reporting

Updated — May 2021



PaintCare encourages household hazardous waste programs, reuse stores, and others to operate paint reuse programs (i.e., swap shops or exchanges). Reuse programs return good quality, unused paint to the local community at low or no cost. Reuse is a preferred method of waste management.

To encourage reuse, PaintCare will compensate paint drop-off sites operating a reuse program under a contract with PaintCare.

Operating a Reuse Program

Any PaintCare products (qualifying paint, stain, and varnish as defined by PaintCare – please see www.paintcare.org/products-we-accept) that are distributed through reuse programs must be in their original container, have an original label, and be in good physical and aesthetic condition. Contents must be liquid and relatively new. Containers should be closed securely before being placed in the reuse storage area.

Customers must sign a waiver form explaining that the paint is taken "as is" with no guarantee of quality or contents. The customer is required to read, complete, and sign the form, and site staff members are required to verify and record what has been taken by the customer. If a reuse facility does not use a waiver form, the facility accepts the liability for the materials. The staff must record the number of containers taken by each participant and the total estimated volume on the log.




Reuse room at the Household Hazardous Waste Facility at the Yolo County Central Landfill in Woodland, CA.

Track and Report by Volume (gallons)

- Containers may contain any amount of paint in them
- The site must determine and report the total gallons of latex paint and the total gallons of oil-based paint distributed for reuse
- Compensation is provided at \$1.60 per gallon

The site must track and report the actual volume of paint in the containers using an internal methodology (e.g., weigh the cans on a scale, estimate weight by hand, do visual inspection). The methodology must be provided to PaintCare upon request.

901 NEW YORK AVE NW





2022 Annual Consumer Survey Results

prepared by



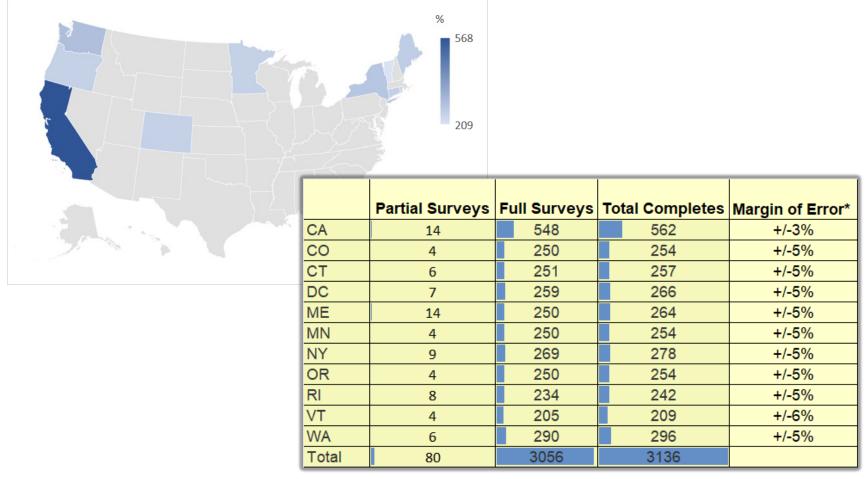
Table of Contents

Response Summary	page 3
Respondent Profiles	page 4
Consumer Behavior, Purchasing/Disposal	page 15
Paint Recycling/Disposal Awareness	page 33
Awareness Matrices	page 38
Recycling Process Awareness and Behaviors	page 43
Paint Recycling Future Intentions	page 54
Advertising/Marketing Considerations	page 70

APPENDIX 1: The Impact of Profiles on Results (Cross-Tabs)	page 77
APPENDIX 1: The Impact of Recency on Awareness (Cross-Tabs)	page 83
APPENDIX 3: State/District Results	Encl.

Response Summary

- 3,136 surveys were conducted in 10 states plus the District of Columbia in October 2022.
- Panel research methodologies were applied to attain distribution of results by gender, age, ethnicity, and income. Surveyed consumers were all over the age of 18.



^{*}at a 90% level of confidence

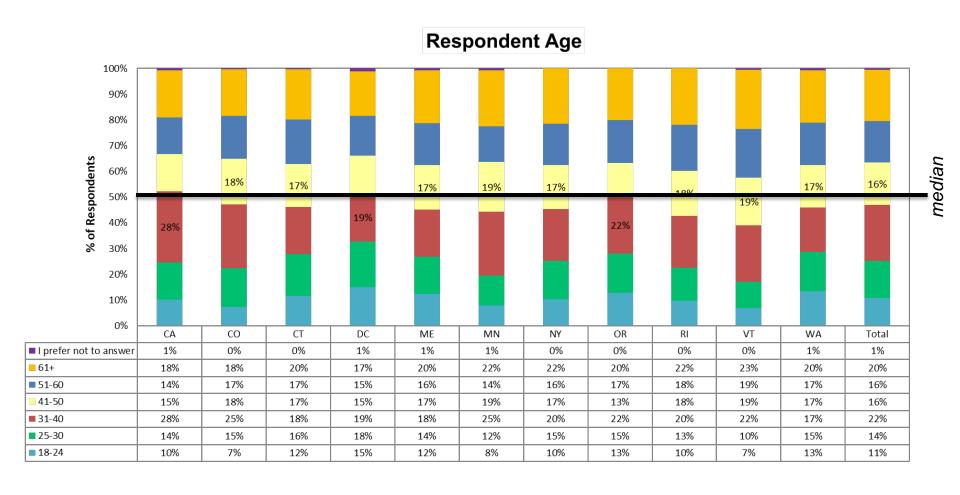
KB Insights 3



RESPONDENT PROFILES

Profile of Respondents - Age

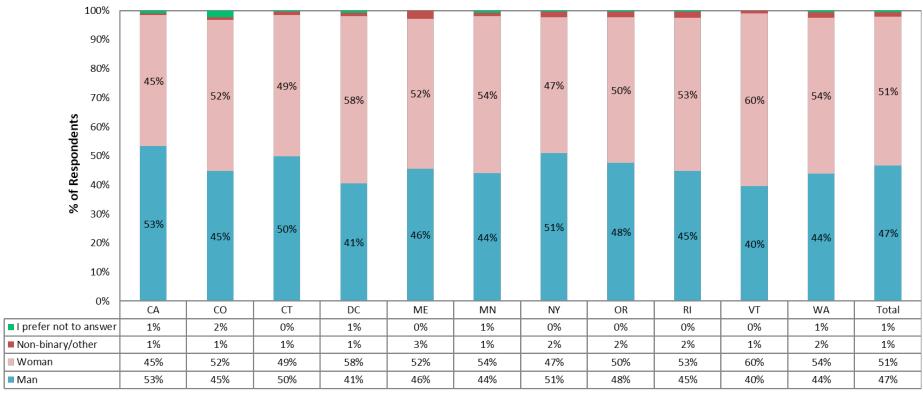
- ❖ A good mix of age ranges was represented in each state's/district's sample.
- The median age was 41-50 overall and in most states/the district (as was the case last period).
- Variances can be attributed to state characteristics and sample availability.



Profile of Respondents - Gender

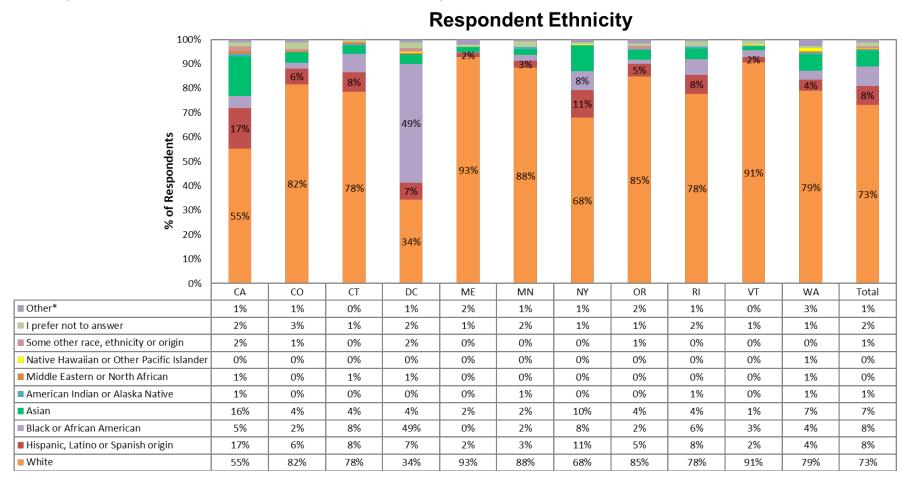
Overall, results were fairly evenly split between men and women. Results varied by state, but the split was no greater than 40%-60% in any state/district (same as last period).





Profile of Respondents - Ethnicity

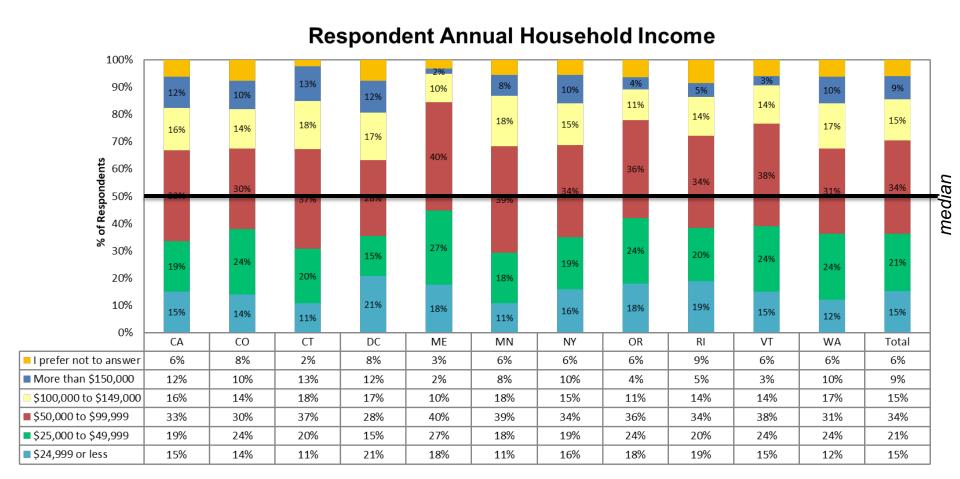
- 73% of all respondents identified themselves as white (exactly the same as in last period).
- However, there were variances within states/the district. Consistent with census data, D.C. had the highest proportion of Black/African American respondents; California and Colorado, Hispanic/Latino respondents; California and New York, Asian respondents.



*Other Ethnicities: African, Mixed Race, Biracial, Human, Mexican, Italian, Native American, Korean, Portuguese, European American

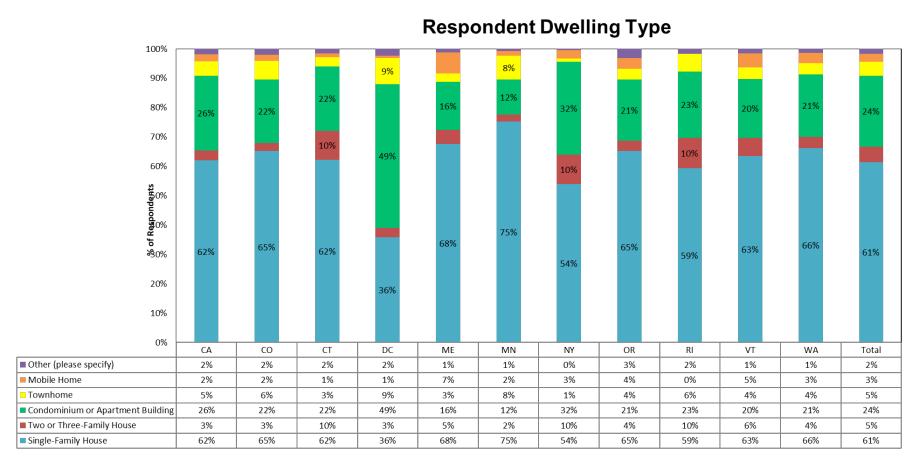
Profile of Respondents - Income

The median household income level for respondents in each state/the district was \$50-99K (same as last period).



Profile of Respondents – Dwelling Type

- 61% of respondents live in a single-family home (exactly the same as in last period).
- Condominium/apartment living was more predominant in D.C. and New York.

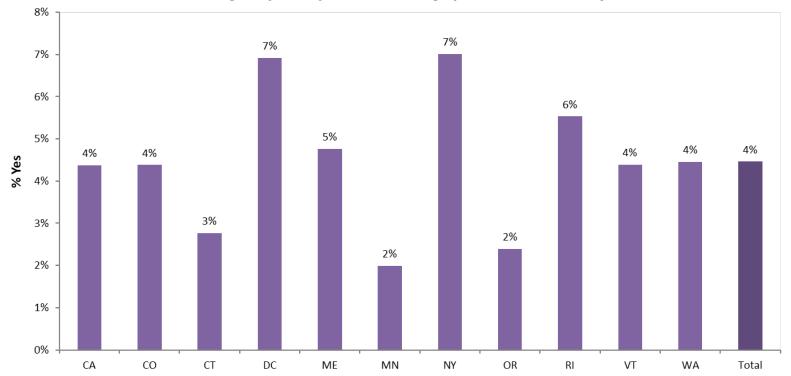


^{*}Other Dwelling Types: 2-apartment house, car, dorm, duplex, forest, in-law apartment, homeless, hotel, manufactured home, motel, motor home, nomadic, shack, parents' house, cabin, tiny home

Profile of Respondents – Paint-Related Professions

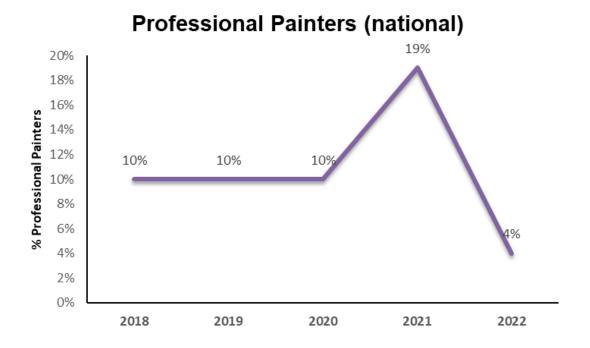
- 4% of all respondents identified as professional painters, the lowest percentage since survey inception.
- The greatest percentages of professional painters were in DC and New York.

Do you paint professionally (NOT as an artist)?



TREND: Paint-Related Professions

- From 2018 to 2020, 10% of respondents said they were professional painters. That spiked to 19% in 2021 and has declined significantly this year.
- The spike in professional painters in 2021 could have been a result of pandemic job shifting.
- The drop in professional painters in 2022 might represent a post-pandemic market shift back to other types of employment. For example, a strong demand for workers may be drawing paint laborers (back) into home construction.
- Or, it may be that professional painters are currently so busy that they are not responding to surveys.

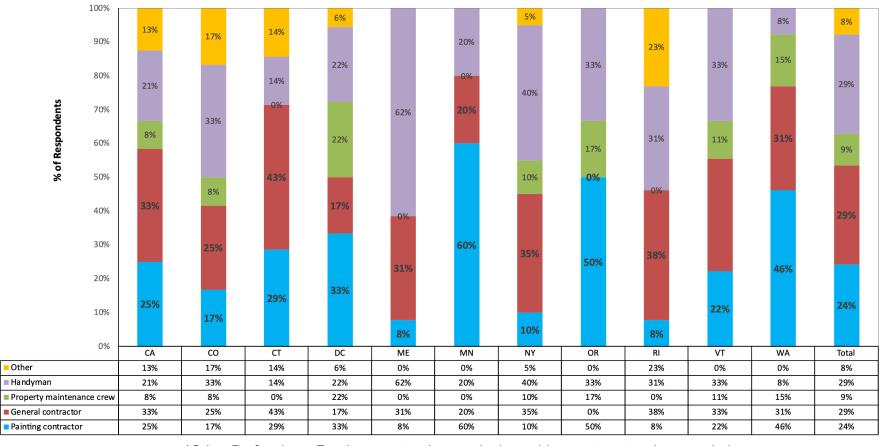


KB Insights 11

Profile of Respondents – Painter Types

- The types of professional painter respondents were fairly evenly split between painting contractors, general contractors and handymen.
- Results varied by state/district. The highest percentage of dedicated painting contractors were in Minnesota and Oregon; the lowest, in Maine, New York and Rhode Island.

What type of professional painter are you?



*Other Professions: Furniture restoration, work along side a contractor when needed

TREND: Painter Types

- The composition of professional painters is quite different in 2022 than in 2021.
- ❖ The percentage of dedicated painting contractors dropped from 53% to 24%.
- We have 3X the handymen in the response base than we had in 2021.
- Demographic characteristics of professional painter respondents have changed since last year as well.
- Median income, \$50-\$99K, is lower than in 2021.
- The ethnic mix is quite different as well, with more Hispanic/Latino and Asian respondents, and fewer white respondents.

Type of Painter	2020	2021	2022	
Painting contractor	37%	53%	24%	much lower
General contractor	29%	29%	29%	similar
Property maintenance crew	16%	8%	9%	similar
Handyman	14%	9%	29%	much higher
Other*	4%	2%	8%	

	2020	2021	2022	
Median Income	\$50K-99K	\$100K - 149K	\$50K-99K	
Median Age	31-40	31-40	31-40	
Men	69%	69%	70%	similar
Women	29%	28%	28%	similar
White	62%	66%	52%	lower
Black	12%	17%	17%	similar
Hispanic/Latino	13%	9%	18%	higher
Asian	9%	4%	8%	higher

KB Insights 13

Implications of Respondent Profiles on 2022 Analysis

- The demographic profiles of respondents in 2022 were similar to those in prior years (i.e., age, gender identity, ethnicity, income, dwelling type), usually good for trending.
- However, the percentage of professional painters has changed dramatically.
- The types of professional painters has also changed dramatically.
- We know that results differ dramatically for professional and non-professionals (see Appendix 2 cross-tabulations).
- We know that results differ dramatically based on the type of professional painters (See Appendix 2 cross-tabulations).
- As a result, overall performance trends will be inflated/deflated based on the proportion of painters and types of painters in the mix.
- Therefore, 2022 analysis includes a breakout of non-professionals (end-consumers) to reduce the impact of respondent mix on overall results.
- For trending purposes, all results from 2018-2021 have also been recalculated to break out non-professionals.
- State/district breakouts of professional painter results are not possible given low sample sizes by state. However, their impacts are reflected in overall trends.

2022 Sample Sizes	CA	СО	CT	DC	ME	MN	NY	OR	RI	VT	WA	Total
Professional Painters	24	11	7	18	12	5	19	6	13	9	13	137
Non-Professionals (End Consumers)	525	240	246	242	240	246	252	245	222	196	279	2933

KB Insights 14

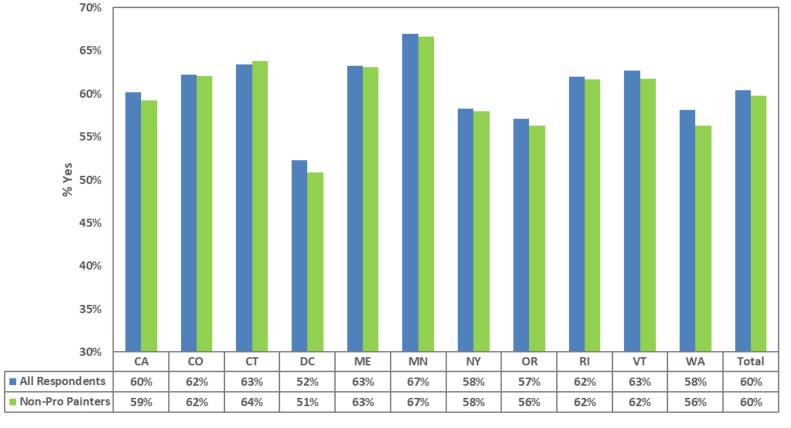


CONSUMER BEHAVIOR, PAINT PURCHASING AND DISPOSAL

Recency of Paint Purchases

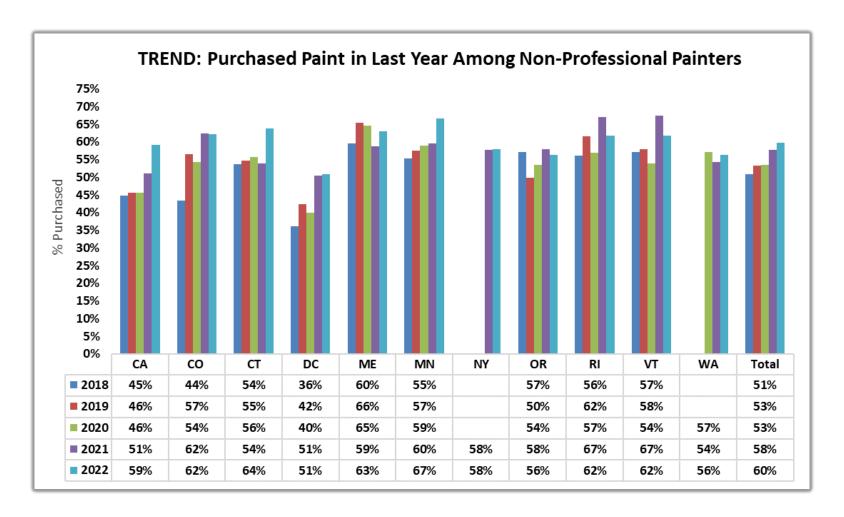
- 60% of respondents bought paint in the last year, both overall and among non-professionals (end consumers).
- The gap between all respondents (blue) and non-professional painters (green) can be explained by the fact that 85% of professional painters nationally bought paint in the past. Note that data is not shown for professional painters for individual states due to low sample sizes.

Have you purchased paint in the last year? (primer, interior or exterior house paint, stain, deck sealer, and clear finishes like varnish)



TREND: Recency of Paint Purchases Among End Consumers

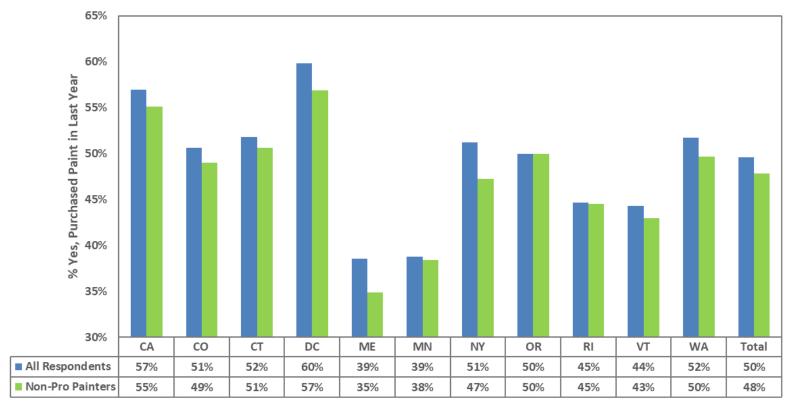
Overall, paint purchases continued to rise in 2022 among non-professionals.



Measurements Prior to Paint Purchases

- Half of respondents who purchased paint in the last year measured ahead of time to determine paint needs before buying.
- End consumers were less likely to measure than professional painters as evidenced by the gap between overall results and non-pro painter results. 76% of professional painters measured*.

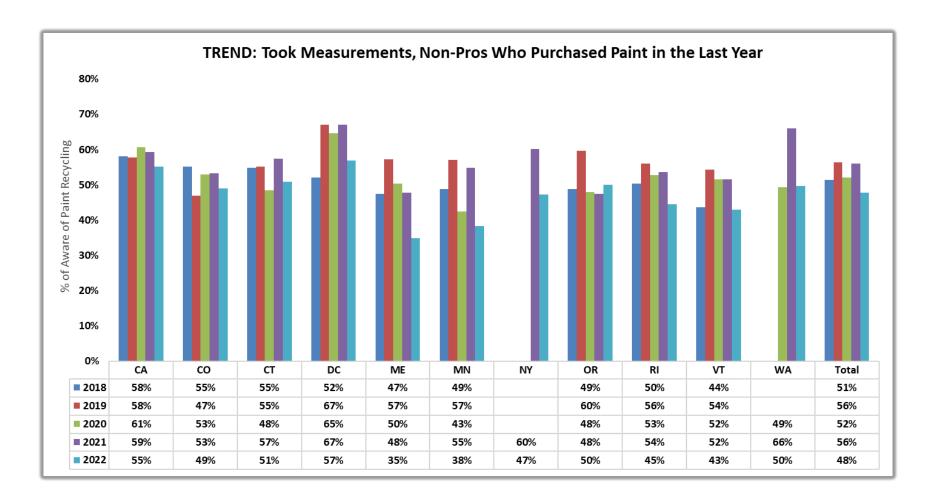
Before purchasing, did you take any measurements of the area to be painted to figure out how much paint was needed for the project?



^{*}Data is not shown for professional painters in individual states due to low sample sizes.

TREND: Measurements Prior to Paint Purchases, End Consumers

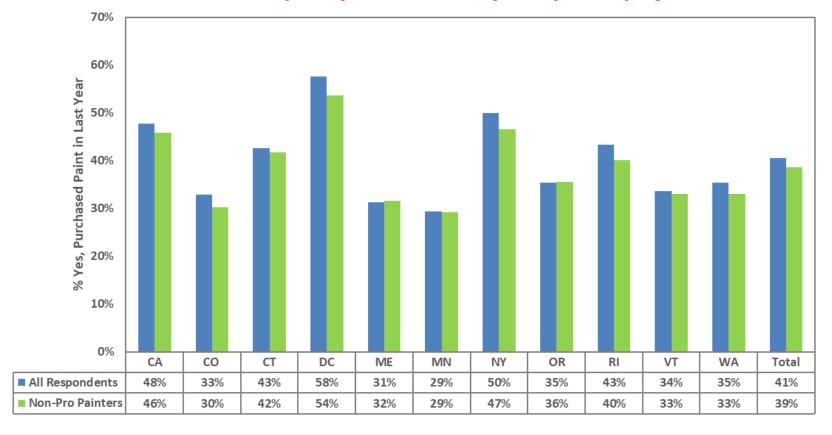
Among non-professionals, pre-project measurements dropped from 2021.



Paint Store Assistance

- 41% of purchasers said the paint store staff assisted them with determining paint needs.
- Once again, professionals were more likely to receive help (67%) than non-professionals (39%)*.

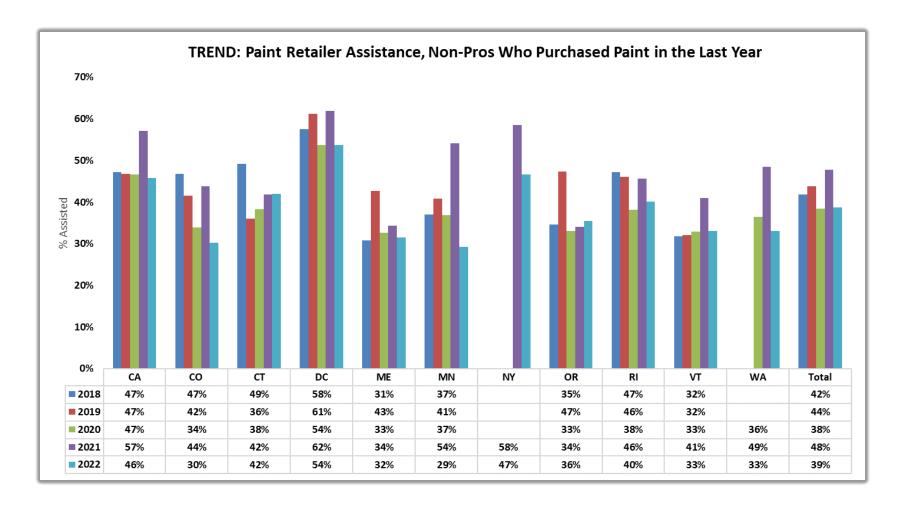
Did the staff at a paint retailer assist you with figuring out exactly how much paint you needed for your specific project?



^{*}Data is not shown for professional painters in individual states due to low sample sizes.

TREND: Paint Store Assistance, End Consumers

Among end consumers who purchased in the last year, store assistance to determine the amount of paint needed declined overall in 2022, from 48% to 39%.



Leftover Paint Storage

- The median amount of paint stored at home/business was "less than a gallon," overall and in most states/the district.
- Colorado and Minnesota were the only two states where the median amount stored was 1-5 gallons.

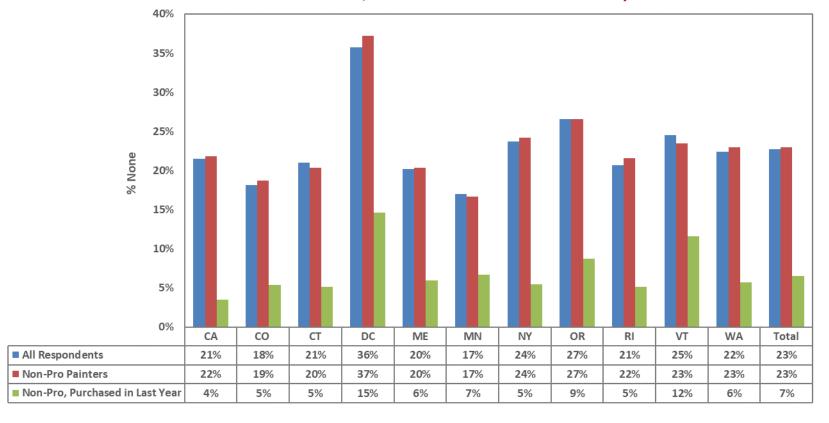
How much leftover or unwanted paint do you have in your home or business at this time (e.g., primer, interior or exterior house paint, stain, deck sealer, or clear finishes like varnish)?



Leftover Paint Storage

- To consider the impact of recency, results are are shown three ways hereafter: 1) all respondents, 2) non-professionals, and 3) non-professionals who purchased paint in the last year.
- Recency makes a big difference in paint storage. Those who purchased paint in the last year were significantly more likely to be storing paint now. This suggests some delay in disposal after purchase.

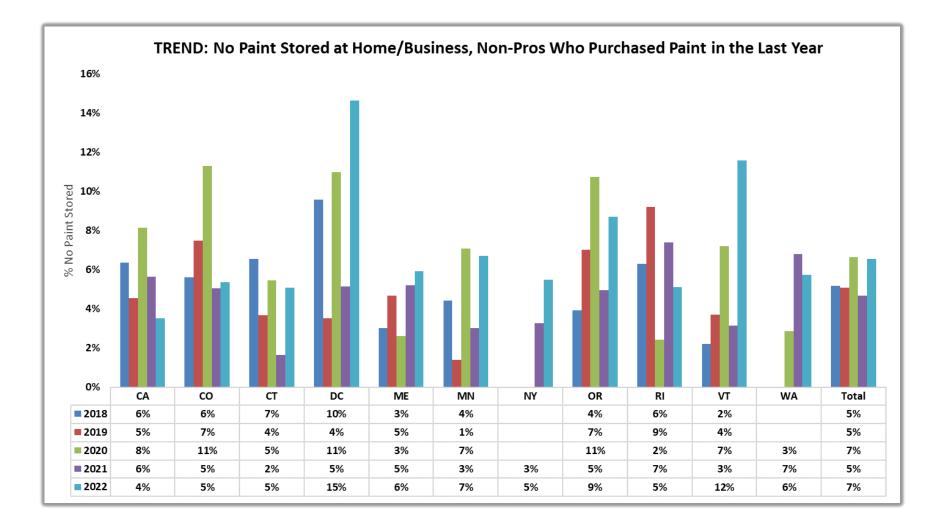
How much leftover or unwanted paint do you have in your home or business at this time (e.g., primer, interior or exterior house paint, stain, deck sealer, or clear finishes like varnish)?



*Data is not shown for professional painters in individual states due to low sample sizes.

TREND: No Paint Storage, Recent End-Consumer Purchasers

- All trends hereafter are shown as a percentage of end-consumers who purchased in the last year.
- ❖ In general, end consumers have less paint on hand in 2022 than they did in 2021.



Reasons for Paint Storage

As was the case in prior years, the top 2 reasons (highlighted in yellow) that respondents stored paint are the same in all states/the district: leftovers from their own paint job or from a contractor's paint job.

		What i	s the r	nain i		n you l our hor			•	aint cu	rrently	,
Reason	CA	со	СТ	DC	ME	MN	NY	OR	RI	VT	WA	Total
I did some painting myself and I had some leftover paint when I was done.	57%	53%	61%	53%	58%	60%	58%	54%	69%	59%	57%	58%
I intentionally bought paint for future touch-ups.	22%	26%	25%	15%	27%	22%	19%	27%	17%	22%	26%	23%
I hired someone to paint, and they left it behind.	11%	9%	6%	14%	3%	5%	11%	5%	8%	6%	3%	8%
I found the paint in my home or business when I moved in.	5%	7%	4%	10%	5%	7%	3%	10%	2%	5%	8%	6%
I am a professional painter or contractor, and it is from one or more of my jobs.	1%	1%	1%	2%	1%	0%	2%	1%	1%	2%	0%	1%
I don't remember where the paint came from.	1%	2%	1%	4%	3%	3%	4%	1%	2%	3%	3%	3%
Other*	2%	1%	1%	2%	2%	2%	2%	2%	1%	3%	2%	2%
Sample Size	437	207	203	169	205	209	211	184	192	156	229	2402

Shown as a percentage of all respondents

"Other" Reasons for Storage

Bought extra, Neighbors gave me their old paint and there was paint left behind when I moved in	I purchased for accent walls so i will keep leftovers for touchup
did painting myself. not done yet, and will use most of it, save a little for touchups.	I usually by more paint then I need so that I will have left over paint for touching- up marks and scratches or painting closets to match with the room I'm painting.
Given to me	It was left over from when my parents was having the house remolded
Had paint leftover after my living room was painted	It was leftover from the construction of our new house.
Haven't done the painting yet	Just in case to wipe out graffiti or vandalism
Haven't had a chance to take it to the proper disposal place due to covid.	kept paint to do do touch up work.
I bought it to paint my house but ended up putting on new siding	Leftover paint from rental unit
I bought paint for art and continue to use it	Leftover paint since i graduated college, and never used it for anything else
I bought paint samples to test wall colors	My dad has paint from painting the rooms.
I bought the house new and the builders left the paint in the garage.	My husband bought the paint to touch up our living room and to paint a navy wall in the bedroom
I did the painting myself and yes I had left over paint. Why would I dispose of it? I can use it for touching up spots in the future!	My husband has it
I guess on the amount, I bought to much	My Husband purchased the paint, used what was necessary and has leftover paint.
I have a family member whos is a painter and from time to time gives me paint	My landlord painted my home before I moved in and they left it so I could touch
thats leftover from his gigs	up spots if needed.
i have it left over from many different paint projects from over the years	My mom painted her salon a long time ago and left the paint in the bathroom
I have more painting to do.	Needed less than the smallest amount we could buy
I have not yet finished my project.	New construction house. Left over paint.
I have to paint the door on my barn.	Tend to buy extra for touch up or cosmetic purposes.
I keep them a year or two,so I can remember colors to match at a later time. For touch-up also	The painter messed up and had to buy more because of the mistakes
I never painted the project i purchased the paint for	The store is 30 minutes away from my home and I didn't want to run out of sealer while I was sealing my driveway. I can return the leftover gallon not used.
I painted my living room and had some leftover.	Was gifted leftover paint
We have more painting to do	We bought a pallet of mixed unwanted paint lol

Past Paint Disposal Methods

- Similar to those surveyed in prior years, most didn't dispose because they intended to use it someday.
- Disposing at a HHW facility/event or the dry-then-trash methods were next most common.
- There were some variances by state (top 2 reasons highlighted in yellow below).

	In	the pa	ast, wł			en you er or ui	_			d to di	spose	of
Method	CA	со	СТ	DC	ME	MN	NY	OR	RI	VT	WA	Total
Stored it in the basement, garage, or a closet because I intended to use it someday	34%	33%	31%	30%	33%	35%	32%	29%	43%	28%	32%	33%
Took it to a household hazardous waste facility/event or transfer station	18%	14%	24%	8%	19%	24%	11%	16%	11%	32%	19%	18%
Not applicable - I have never stored or disposed of leftover or unwanted paint.	13%	10%	9%	18%	10%	9%	13%	12%	8%	10%	16%	12%
Dried it out and put it in the trash	6%	12%	9%	8%	12%	11%	13%	10%	11%	9%	9%	10%
Gave it away to family, friends, or a community organization	7%	6%	3%	9%	5%	4%	7%	10%	3%	9%	4%	6%
Took it to a paint, hardware, or lumber store	7%	8%	9%	3%	4%	4%	3%	7%	8%	3%	4%	6%
I don't remember what I did with the leftover or unwanted paint.	6%	5%	5%	9%	5%	3%	7%	6%	6%	3%	4%	5%
Left it behind when I moved	3%	6%	4%	4%	3%	2%	3%	5%	1%	2%	3%	3%
Put cans of liquid paint in the trash	2%	4%	2%	5%	2%	2%	6%	2%	3%	0%	3%	3%
Mixed it with hardener or kitty litter and put it in the trash	2%	2%	3%	2%	5%	4%	4%	1%	2%	1%	4%	3%
Other*	1%	2%	1%	1%	2%	1%	2%	2%	2%	1%	0%	1%
Poured paint down the drain	1%	0%	0%	2%	0%	0%	0%	0%	1%	1%	1%	1%
Sample Size	553	252	255	263	258	251	276	251	239	207	294	3099

"Other" Disposal Methods

dried it out and recycled the gallon container.	My husband takes care of this.
Dropped off at a hazardous waste sight.	Not sure bevsuse my husband disposed of the leftover paint
Dupster	Paint pickup services
Found a way to use it all up	Still have
Garbage	Still have it
gave it to our transfer station for proper disposal	The community have these events where you can drop off leftover paint
Had painter take it	Took it to recycle center
I donated it to habitat for humanity	Took it to recycled place for proper disposal
I gave it to my Superintendent.	Took to recycle
I hang on to it until I need it or decide to mix them together and then use them for some project	took to Sherwin WILLIAMS
I haven't gotten rid of any	Took to the dump
I never painted	Trash
I still have the paint	Tried to use it for another project
I took it to a recycling paint area.	use as a sub-coat for whatever I paint next
I try to use the paint up in another project or as a base coat for something else, if possible	Used for art projects
I usually give it away	Used for diy art projects
I went to recycle event for paint leftover.	Used it on a different project
It's in the garage	We have a local paint recycler, and we took it there.
Kept it	When I no longer need it I wait till my trash pickup has a specia day to pick up paint ant things of that nature
kept it available for possible touch-ups	

Past Paint Store Disposal Preference

- Paint take-back service is the top reason people would go to a store vs. a HHW facility/event.
- Proximity was the number two reason for recycling at retail stores across most states/the district.
- Note: results should be interpreted only directionally as sample sizes are low.

What is the main reason you would take paint to a paint/hardware/lumber store instead of a household hazardous waste facility/event or transfer station?												
Reason	CA	со	СТ	DC	ME	MN	NY	OR	RI	VT	WA	Total
The paint/hardware/lumber store has a paint take-back program in place.	28%	50%	45%	50%	45%	44%	33%	50%	44%	57%	54%	43%
The paint/hardware/lumber store is close.	33%	30%	23%	13%	9%	11%	44%	17%	28%	29%	38%	26%
We don't have any local hazardous waste facilities/events or transfer stations.	21%	20%	18%	25%	18%	33%	22%	11%	11%	0%	8%	17%
Paint/hardware/lumber stores are open more often.	15%	0%	14%	13%	27%	11%	0%	6%	17%	14%	0%	11%
Other*	3%	0%	0%	0%	0%	0%	0%	17%	0%	0%	0%	2%
Sample Size	39	20	22	8	11	9	9	18	18	7	13	174



Household Hazardous Waste Facility/Event Preference

- Lack of knowledge of retail store take-back services was the top reason people chose HHW facilities/events in the past.
- Proximity also plays a big role in HHW facility/event selection across most states/the district.
- In Minnesota, New York and Colorado, the need to dispose other chemicals was important.

							ke paint ead of					
Reason	CA	со	СТ	DC	ME	MN	NY	OR	RI	VT	WA	Total
I wasn't aware paint/hardware/lumbers stores took back paint	60%	71%	50%	77%	52%	65%	55%	54%	48%	48%	59%	57%
The household hazardous waste facility or transfer station is closer.	14%	9%	23%	14%	17%	8%	17%	20%	19%	17%	21%	16%
I have other chemicals to dispose of that paint/hardware/lumber stores don't accept and want to get rid of it all at the same time.	9%	9%	17%	0%	13%	23%	17%	10%	15%	15%	14%	13%
We don't have a paint/hardware/lumber store that takes back paint in our area.	10%	6%	2%	9%	15%	0%	7%	15%	15%	14%	2%	8%
Other*	4%	0%	7%	0%	2%	2%	3%	0%	0%	5%	2%	3%
I have more paint than the paint/hardware/lumber stores would take.	3%	6%	2%	0%	2%	2%	0%	2%	4%	2%	2%	2%
Sample Size	99	35	60	22	48	60	29	41	27	65	56	542

*Other Reason - HHW								
better place to go	It was the only option I was aware of							
Big corporations dump enough chemicals into our inviroment	it's the environmentally sound way to dispose of unwanted paint							
environment	It's the safest way to dispose of it							
Family and environment friendly	Recycle it							
figured was rightbthing to do	Thats where you take it.							
I want to be conscientious of our environment and dispose of the paint properly.	The transfer station does not charge me.							
It seemed like the right thing to do.	Town runs waste facility for taking back paints and other household products.							
It was convenient								

Future Paint Disposal Intentions

- Disposing at a HHW facility/event was the top future disposal intention in all states/the district.
- The next most prevalent reason varied by state, between taking it to a hardware store, giving it away, and drying it out/putting it into the trash.
- Very few said they would pour liquid paint down the drain or put liquid paint straight into the trash.

		If y	ou wan		_	id of un d you m		-			ure,	
Method	CA	со	СТ	DC	ME	MN	NY	OR	RI	VT	WA	Total
Take it to a household hazardous waste facility/event or transfer station	30%	25%	33%	23%	27%	38%	20%	31%	26%	35%	31%	29%
Take it to a paint/hardware/lumber store	20%	20%	20%	13%	14%	19%	10%	17%	19%	16%	13%	17%
Give it away to a family member, friend, or community organization	16%	15%	11%	23%	13%	16%	17%	21%	11%	18%	16%	16%
Dry it out and put it in the trash	11%	18%	14%	11%	17%	12%	13%	10%	19%	12%	18%	14%
l don't know	14%	13%	13%	16%	14%	9%	20%	11%	15%	9%	11%	13%
Mix it with hardener or kitty litter and put it in the trash	3%	4%	2%	6%	8%	4%	9%	2%	3%	3%	6%	5%
Put cans of liquid paint in the trash	3%	3%	3%	4%	4%	1%	8%	4%	3%	4%	4%	4%
Other*	1%	2%	3%	2%	2%	2%	2%	4%	2%	2%	0%	2%
Pour paint down the drain	1%	0%	0%	1%	0%	0%	1%	0%	1%	0%	1%	1%
Sample Size	553	252	254	263	256	251	276	251	238	206	294	3094

"Other" Future Disposal Intentions

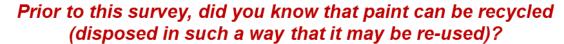
L	If paint already opened, I would save some for touch-ups as needed. If unopened and not
5mix it with saw dust, Let it harden and put in garbage	needed, I would donate it. If not much paint left and don't plan to use, I would dry out and
	put in the trash.
Ask pro painter for advice	It depends on the type of paint, I dry it or drop it at the hazardous waste place.
Bring to work	Keep it
Donate it to habitat.	LET IT DRY OUT AND HARDEN AND DISPOSE DURING ANYTHING GOES DURING CLEAN-UP WEEK
Donated to a Habitat for Humanity Restore or similar charity resell store.	Let my husband take care of it
Don't buy paint	Look.up how to dispose of it properly.
Dry it out and put it in the trash, Take it to a paint/hardware/lumber store	Not sure. But I will make sure it is disposed properly not down the drain or trash.
either bring it to a paint store/hardware store now that I know they take it back OR turn	paid a fee when bought to get rid of it, but store and sttte doesnt have a place where we
it at the transfer station because they turn it into shades of paint for sale as well.	can bring it for free to dispose of
Find something to paint	Possibly find an artist that needs paint.
Give it away	Post it for free on a community sales page on social media.
Give it to family or friends.	Put it in the recycle bin
Give it to my Superintendent so he can finish using it. Or dispose of it.	Recycle
Google to find out the appropriate way to dispose of it	Research best option
Google where I can dispose of it safely	Research the best way to dispose of paint causing the least environmental impact.
Have it picked up by hazardous waste disposal company.	return to seller
have never painted with any	same, dry it out and recycle the container.
Hold onto it	Save for touch up.
I don't throw paint out, I save it just in case	save it for future use
I generally just horde it in my basement	Search online what to do with it
I only get enough paint for what I need to paint	Set it out by the Pickup dumpsters for my Recycling and reclamation provider to deal with.
I search recycle leftover paint stuff then found recycle event then took there.	Store in the garage
I usually use it all.	STORE IT FOR A LATTER DATE
I wait until my town has a special pick up day for that type of thing	Take it to a paint store that recycles paint.
I would probably do an internet search and find a local place to take it.	Take it to the paint recycling area. They make new paint out of old paint.
I would store it and not get rid of it	take it to the recycling center
I would take it to a paint/hardware/lumber store IF a financial incentive were offered,	Talla ha washa wasanan ha disanan l
otherwise I'd continue taking it to household hazardous waste collection	Take to waste management for disposal
I wouldn't, I'd use it all	Use it again.
I've looked it up where to take in my town but I have never done it	Use it up on another project
If it was enough to use again I store it. If its old or just a small amount I put kitty litter in	Would try to find a CONVENIENT place to recycle it, as long as there was enough to be
in and when dry take to dump	concerning.

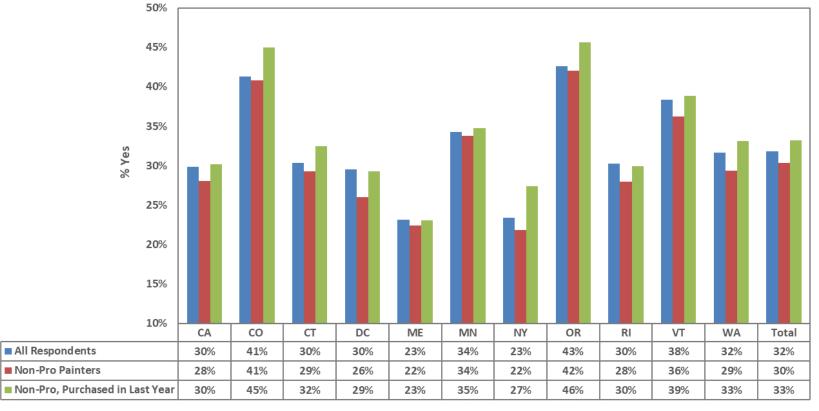


PAINT RECYCLING/DISPOSAL AWARENESS

Awareness of Paint Recycling

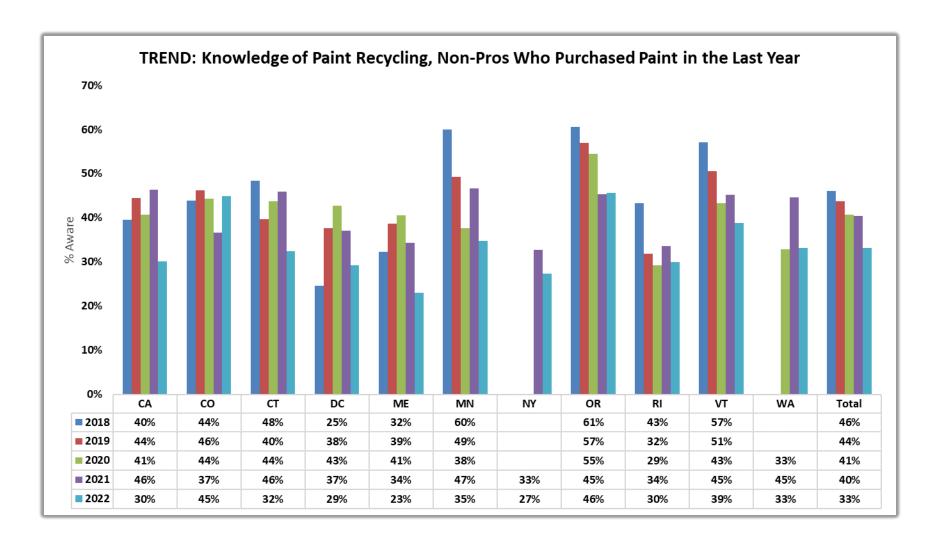
- 32% of all respondents said they knew that paint can be recycled.
- Fewer (30%) of end consumers knew that paint could be recycled. 64% of professionals were aware*.
- End consumers who purchased paint more recently were more likely to know that it can be recycled. This supports the idea that recent store interactions are having an impact on awareness.





*Data is not shown for professional painters in individual states due to low sample sizes.

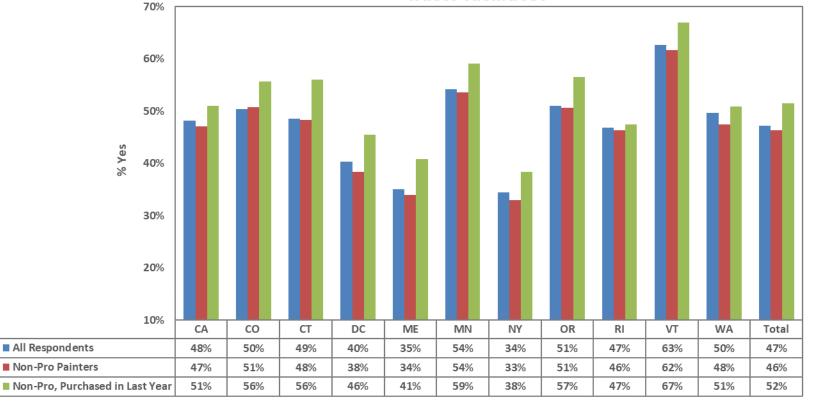
TREND: Paint Recycling Awareness, Recent Consumer Purchasers



Awareness of Paint Disposal Opportunities in State/District

- NEW IN 2022, this question was added to discern between <u>recycling knowledge</u> and <u>drop-off knowledge</u>.
- 47% of all respondents were aware of paint disposal opportunities in their state, comprised of both professionals (69% aware) and end consumers (46% aware).
- That percentage was significantly higher among those who purchased in the last year than within the broader groups (52%).

Prior to this survey, were you aware of paint disposal opportunities in your state, such as drop off locations at paint stores and household hazardous waste facilities?

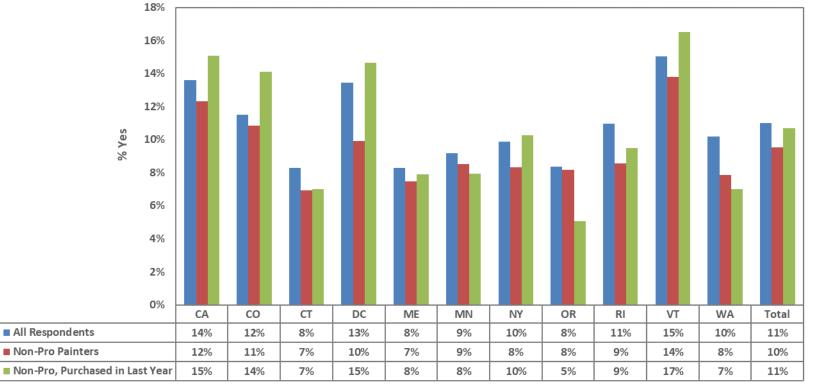


^{*}Data is not shown for professional painters in individual states due to low sample sizes.

Awareness of Free Onsite Pickup Services

- NEW IN 2022, this question was added to measure awareness of onsite pickup services.
- 11% of all respondents knew that 100+ gallons could be picked up for free. 43% of professional painters were aware; 10% of non-professionals.
- Recency made a small difference among non-professionals. Those who purchased in the last year were slightly more aware of pick-up services (11%).

Prior to this survey, were you aware there is a free on-site pickup service available to households, professional painters, businesses and organizations with 100 gallons or more of leftover paint?



^{*}Data is not shown for professional painters in individual states due to low sample sizes.



AWARENESS MATRICES

Knowledge About Recycling/Disposal Not a "Funnel" but a Matrix

- Originally, we expected that those familiar with paint recycling would be a subset of those familiar with disposal opportunities (a "funnel").
- However, what we learned was that there are many who know about paint recycling who do not know about disposal opportunities in the state, and vice versa.
- The following "matrix" breaks down the entire respondent base given both subjects.
- 47% didn't know about either topic; 26%, both; the rest, one or the other.*

Knows Paint Can Be Recycled (Disposed in Such a Way it Can Be Reused)

		Yes	No
Knows About Paint Disposal	Yes	26%	21%
Opportunities in State/District	No	6%	47%

*Implication: need for balanced marketing and communications if we are to get both points across.

Awareness Matrices – By Professional Painter Status

- As expected, professional painters were much more likely to know about both aspects, paint recycling and disposal opportunities.
- ❖ In fact, more than twice as many professionals knew about both as non-professionals (end consumers).

ALL END CONSUMERS		Paint Re	ecycling	ALL PROFESSIONAL PAINTERS	Paint Ro	ecycling
		Yes	No		Yes	No
Disposal	Yes	25%	22%	Disposal Yes Opportunities	58%	11%
Opportunities	No	6%	48%	No	7%	25%

Awareness Matrices – By Recency of Consumer Paint Purchase

Non-professionals were slightly more aware of both aspects, drop-off opportunities and paint recycling, if they had purchased paint in the last year.

				END CONSUMERS		
ALL END				BOUGHT IN LAST		
CONSUMERS		Paint Re	cycling	YEAR	Paint R	ecycling
		Yes	No		Yes	No
Disposal Opportunities	Yes	25%	22%	Yes Disposal	28%	24%
	No	6%	48%	Opportunities No	6%	43%

Awareness Matrices – By State Among Recent Consumer Purchasers

CA	Paint Recycling Yes No			ME		Paint Recycling Yes No		RI		Paint Recycling Yes No		
Disposal Opportunities	Yes	25%	26%	Disposal Opportunities	Yes	19%	22%	Disposal Opportunities	Yes	24%	23%	
	No	5%	44%		No	4%	55%		No	6%	47%	
со		Paint Recycling		MN		Paint Recycling		VT	VT		Paint Recycling	
Disposal Opportunities	Yes	Yes 36%	No 19%	Disposal	Yes	Yes 31%	No 28%	Disposal Opportunities	Yes	Yes 37%	No 30%	
	No	9%	36%	Opportunities	No	4%	37%		No	2%	31%	
СТ	Paint Recycling		ecycling	NY	Paint Recycling		ecycling	WA	' A		Paint Recycling	
		Yes	No			Yes	No			Yes	No	
Disposal Opportunities	Yes	26%	30%	Disposal	Yes	23%	16%	Disposal Opportunities	Yes	27%	24%	
	No	6%	38%	Opportunities	No	5%	57%		No	6%	43%	
				OR		Paint Recycling		ALL END CONSUMERS				
DC		Paint Recycling								Paint Recycling		
		Yes	No	1	i	Yes	No	•		Yes	No	
Disposal Opportunities	Yes	23%	23%	Disposal	Yes	37%	20%	Disposal	Yes	28%	24%	
	No	7%	48%	Opportunities	No	9%	35%	Opportunities No	6%	43%		

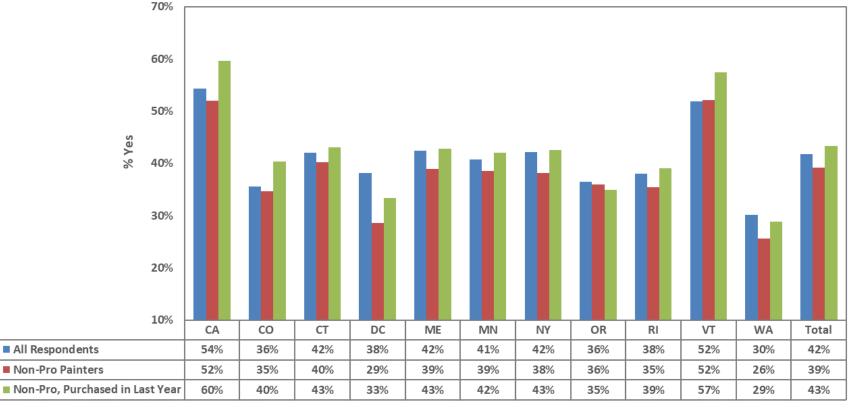


RECYCLING PROCESS AWARENESS AND BEHAVIORS (among those who knew about paint recycling)

Awareness of Fee Among Those Who Knew About Recycling

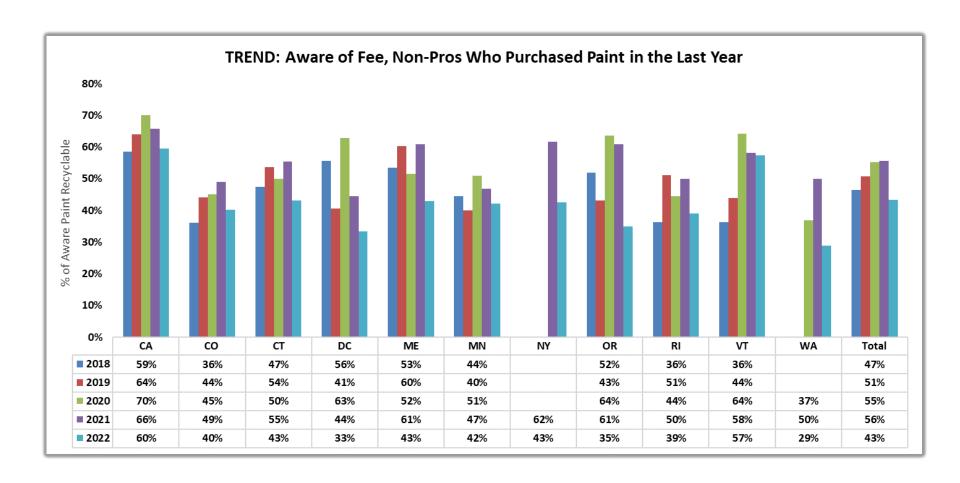
- 42% of those who knew about paint recycling also knew about the recycling fee added to new purchases.
- There was a marked difference between professionals (69%) and non-professionals (39%)*.
- Recency of paint purchases made a difference. Those who purchased in the last 12 months were most aware (43%).

Are you aware that when you buy paint in (STATE/DISTRICT), there is a small fee added to the price to pay for a program to recycle any leftover paint you have?



^{*}Data is not shown for professional painters in individual states due to low sample sizes.

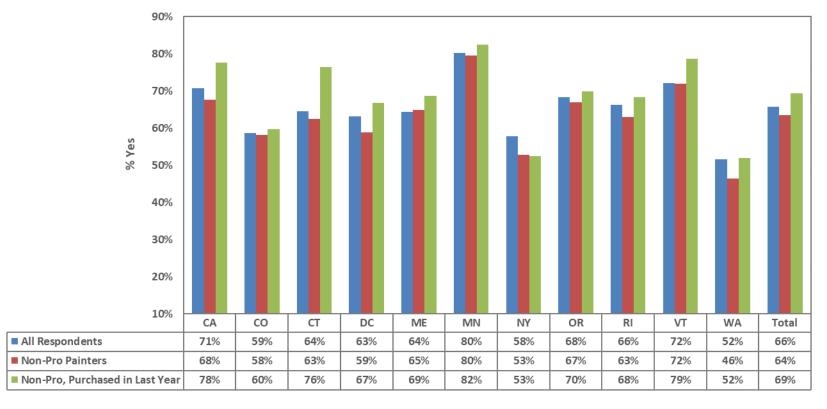
TREND: Fee Awareness, Recent End-Consumer Purchasers



Knowledge of Places for Recycling

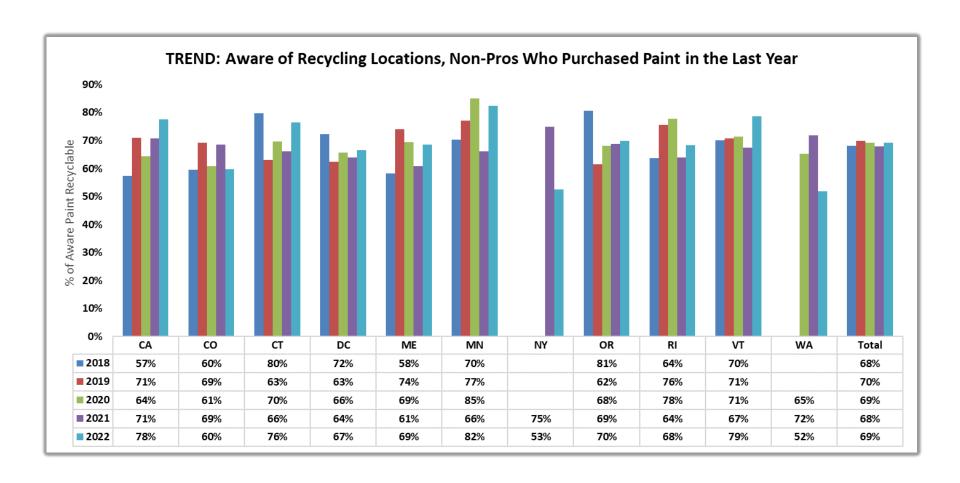
- 66% of all respondents who knew that paint can be recycled also knew where to go to do so.
- As with other results, all non-professionals' awareness was lower (64%) than professionals' (86%)*; those who purchased in the last year, higher (69%).

If you wanted to take paint somewhere to be recycled, do you know where to take it?



^{*}Data is not shown for professional painters in individual states due to low sample sizes.

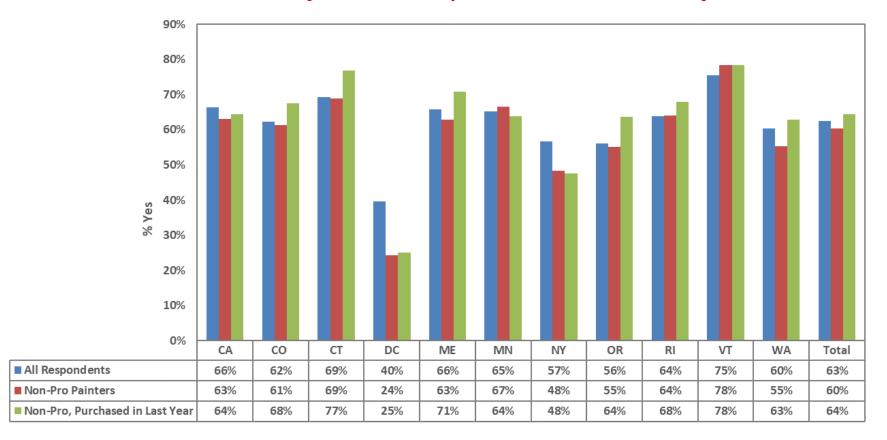
TREND: Knowledge of Where to Recycle, Recent Purchasers



Past Recycling Behaviors Among Those That Knew About Recycling

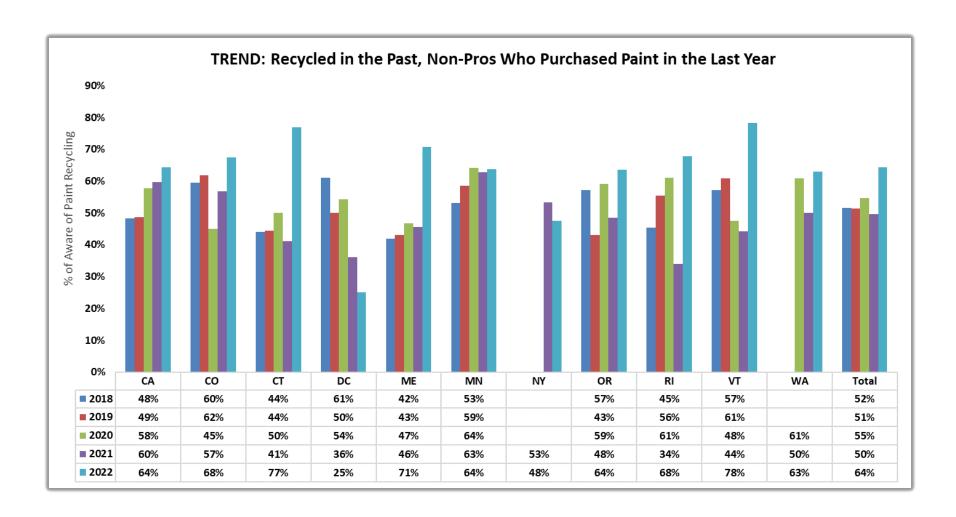
- 63% of those who said they were aware that paint can be recycled said they had done so in the past.
- Non-professionals (60%) are less likely to have recycled in the past than professionals (78%)*.
- End consumers who purchased in the last year are more likely to have done so (64%).

Have you ever taken paint somewhere to be recycled?



*Data is not shown for professional painters in individual states due to low sample sizes.

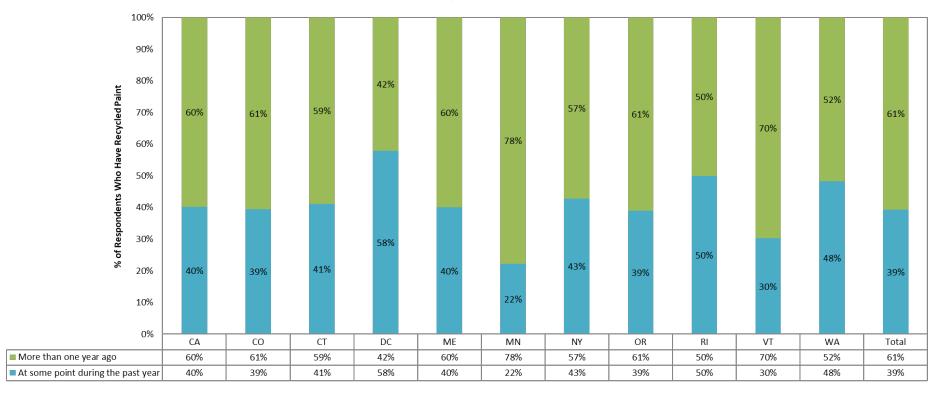
TREND: Past Recycling, Recent End-Consumer Purchasers



Recency of Paint Recycling

39% of those who said they had recycled paint in the past said they had done so in the last year.

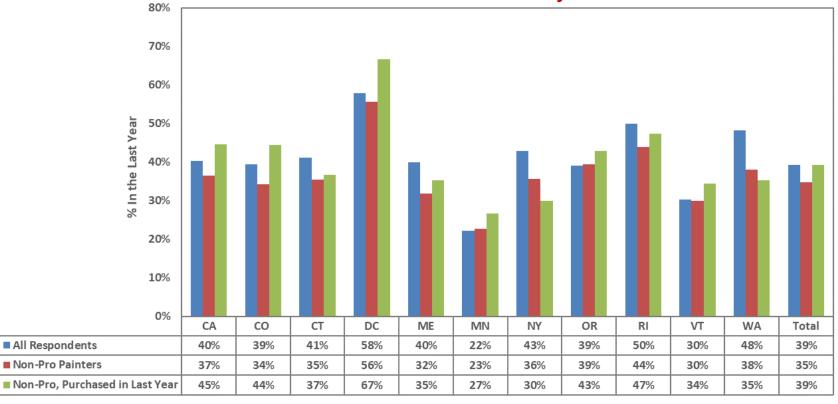
When was the most recent time you have taken paint somewhere to be recycled?



Recycled Paint in the Last Year

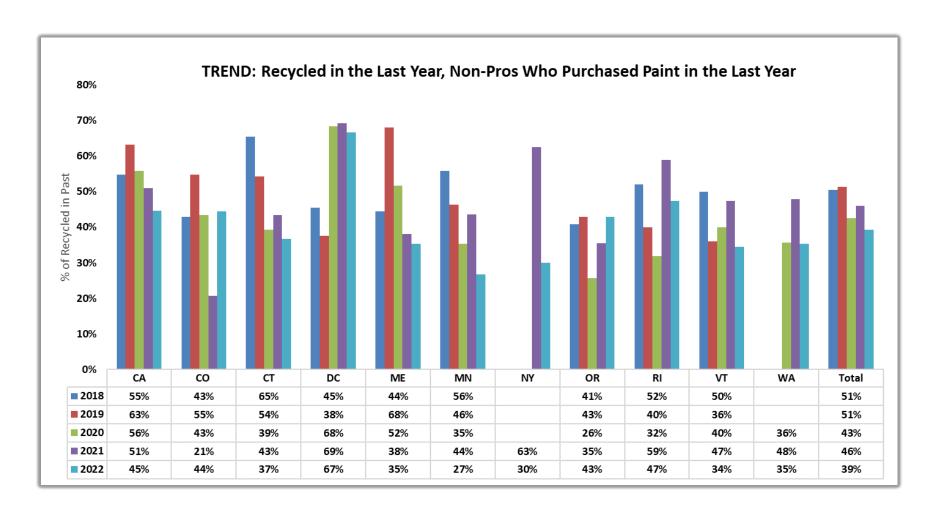
- Recycling rates among non-professionals (35%) was lower than in the full respondent base (39%)*.
- More recent purchasers (39%) had recycled paint more often than less recent purchasers (logical).
- D.C. had the highest rates (where a big proportion live in apartments/condos and have less space to store paint and are likely to get rid of it quicker).

When was the most recent time you have taken paint somewhere to be recycled?



*Data is not shown for professional painters in individual states due to low sample sizes.

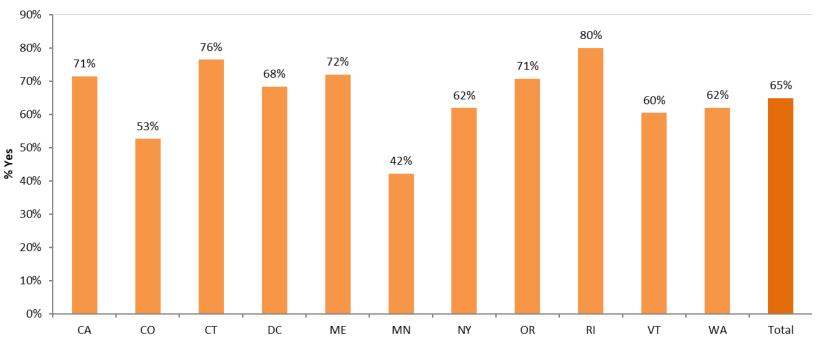
TREND: Recycled Paint in the Last Year, Recent Purchasers



Consistency of Paint Purchasing and Recycling

Generally, the person who brought the paint to be recycled was typically the same person who had purchased the paint.

Was the person who physically took the paint to be recycled the same person who bought the paint?



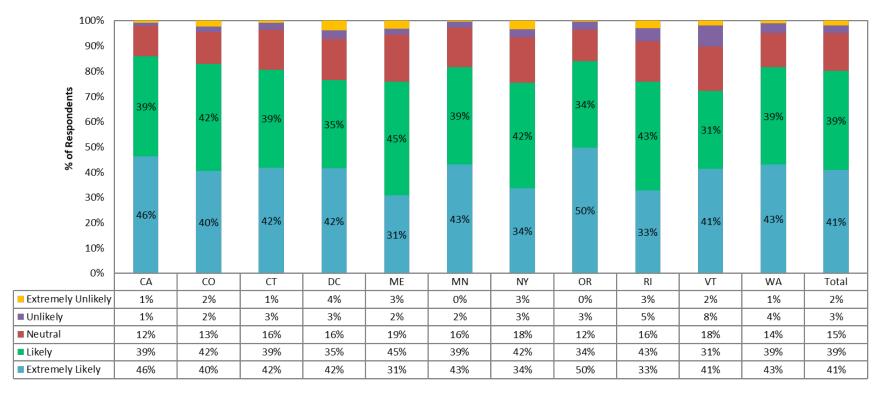


PAINT RECYCLING FUTURE INTENTIONS

Likelihood for Future Paint Recycling

80% of all respondents said they were "extremely likely" or "likely" to recycle the next time they had paint to dispose, about the same as last year (81%).

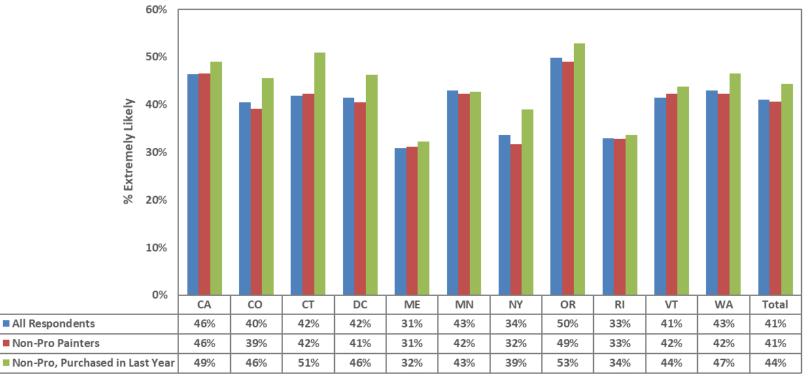
How likely will you recycle next time you have paint to dispose?



Future Paint Recycling Intentions – Extremely Likely

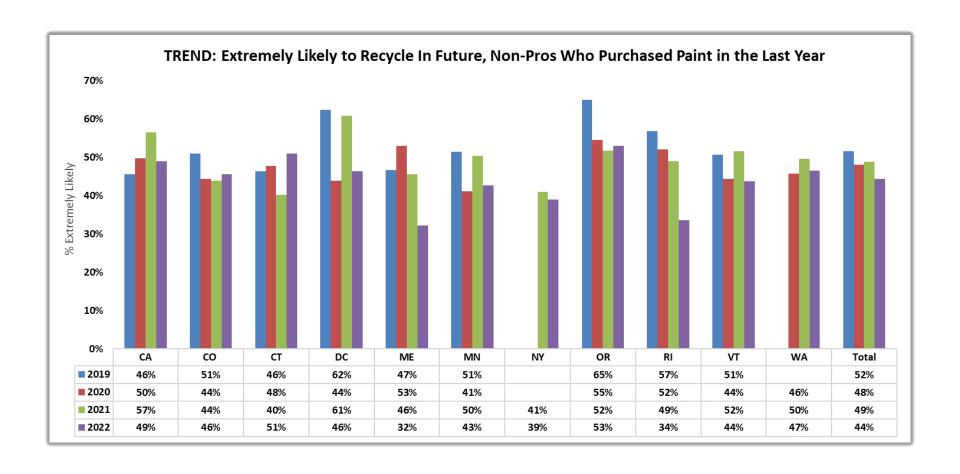
- 41% of all respondents said they were "extremely likely" to recycle next time they had paint to dispose.
- Results were similar for the non-professional subset, suggesting that intentions were similar between professional painters and end consumers.
- Recency plays a stronger role in driving recycling intentions—those who had purchased paint in the last year were most likely to recycle in the future.





*Data is not shown for professional painters in individual states due to low sample sizes.

TREND: Extremely Likely to Recycle Paint, Recent Purchasers



Open-Ended Commentary: Recycling Motivators

- The most common motivations to recycle paint are to help/save the environment, reduce waste/clutter, and "do the right thing."
- PaintCare's communications will influence which "hot buttons" are pressed among very different types of consumers.

What would be your personal motivation for recycling your leftover paint in the future?



Sample Comments – Environmental Motivations

Sample Comments - Environmental Reasons

Can save the environment from contamination

Environmental. I hate the idea of paint and cans filling up landfills unnecessarily

GEtting rid of the paint resposibly in a way that is good for the environment.

i care about sustainability and saving the planet

I dont want to damage the environment with my negligence sol'll take the extra step of looking for a paint recycling center.

I don't want to do anything that could potentially harm the environment.

I don't like polluting the earth.

I don't want it poisoning our eco system

I think this would be more respectful towards the environment

I usually keep my leftover paint, but would recycle if I needed to cause it's better for the planet.

I want to get rid of it in a safe fashion that is not harmful to the environment

I would like to reduce impact on the living things and the environment in general.

Recycling is better for the environment. Think globally, act locally.

to be useful and try to have less waste provided in the world. every little step helps

to make sure it doesn't end up in the trash or the wrong place that might cause harm to the environment or animals

To stop getting the water polluted from paint that has chemicals

Keep the environment clean for the future generations.

To keep the environment clean of toxicity and keep water and everything clean.

Generally, when you spite mother nature, she takes her revenge and I'm not one to mess with fate or forces that I cannot fully comprehend, so I have to do my part in respecting the place that allows me to breathe.

I care about what happens to the world, and I know piling things in land fills cant be healthy for the planet; so I will try to act on any opportunity to recycle

Now that I know this is an option I would be happy to make my community more green and sustainable by safely recycling my old paint.

To help reduce waste that will pollute the planet for hundreds of years, if not longer.

To protect the environment and habitats. I think more work needs to be done to create awareness that paint can be recycled.

I didn't know beforehand that there was a place that you can recycle paint. I'm going to start doing this so I can do my part and be eco friendly

Like most hazards, try to limit amount of toxins and contaminates in our environment.

well i didn't know we could if i can keep harmful chemicals away from environment and its free why the hell not

I am careful of the environment and I don't want the paint or varnish or stain to sit in a landfill or run off in the sewer.

Paint is leading chemical mixed use. If we don't pay attention then disaster will happen to our earth and local environment. Doomsday is coming if we don't know how to recycle.

I don't want water pollution. Paints might be hazardous to flora and fauna and cause environmental imbalance

Sample Comments – Decluttering Motivations

Sample Comments: Declutter/Get Rid of It

Cleaning out garage for more space

Get it out of my garage and have more space

GETTING IT OUT OF MY HOUSE

Getting the paint out of my storage unit

I don't want to add to bad environmental conditions. I also like that paint can be recycled and out of my house. I inherited my grandfathers house, which was also his house painting business and 150+ cans of paint. I'm still slowly getting rid of the paint responsibly, and like to keep up with leftover paint I have as I redo the home.

I don't want to have a lot of paint laying around the house. Recycling is always the best option.

I would just want to get rid of it from my garage

If possible, I'd sooner see my leftover paint be reused in some form, rather than simply languishing in some disposal facility, or sitting in storage for decades.

Just to get it out of the house let alone. But knowing they have a specific way to get rid of it properly sounds much more appealing then just drying it out for however long and throwing away.

Keeping the paint out of my house, helping the environment by discarding sensibly

Knowing that it's not going to sit around my house and that it's probably taken care of

My personal motivation would be to make more room

otherwise it sits in the garage for years

So it doesn't sit in my garage for another 10 years

So that it doesn't sit in my basement or closet

Stop home clutter

They can recycle the paint and I don't have to store it anymore

to clean out old paint that has been stored

To free up space in my garage and to also safely dispose of the paint instead of throwing it in the trash.

To have more space for storage for other things.

To keep paint from ending up in my garage and gets misplaced or overlooked next time I decide to paint.

To make sure I do it right away. I don't want any clutter in the garage

To not have any leftover old paint taking up space in the basement

To simply get it out of my possession.

Would not want it to just be sitting around the house

Sample Comments – Right Thing To Do

Sample Comments - Right Thing To Do

The right thing to do.

Because it's the right thing to do to save the planet

Disposing of it properly

Doing the right thing. I dont always know how to dispose of items, but always try to find out the proper way when I have a need.

environmentally responsible thing to do

Guilt

I believe anything that can be recycled should. People can be careless as consumers - I want to be mindful.

I feel like the safest place to recycle paint is at a hazardous waste station. If I have no use for it anymore, I believe in disposing of it properly

If there were to a consequence by the HOA/ landlord for disposing of leftover paint in the wrong way. If there was a recycling fee to gain from the recycling center, I would make sure I recycled it properly.

Just like to see things being properly disposed of or used

Knowing it won't be disposed of improperly

my duty

My motivation is that I just want to dispose of paint correctly. I try to recycle everything that is supposed to be.

So it does not harm my community or others

That is the proper thing to do

To be responsible by disposing of it properly

I recycle anything I can. it's the responsible thing to do.

Environmental responsibility.

I recycle everything. I'm very environmentally responsible and cautious

Because recycling is something you should do.

I want to do the right thing

I think it's the right thing to do and it frees up space in my home. The paint store is a lot closer to my house than the hazardous waste site.

It seems like the right thing to do. We have taken it to a hazardous disposal event in past as well as letting smaller amounts dry out. This seems lke a better option

I don't want to harm the environment. There is so much waste being disposed of improperly when people can do the right thing and take care of it.

It's the right thing to do. I wouldn't want to improperly dispose of it and effect the environment. I would hate for the paint to spill and harm the planet or animals. It's the responsible thing to do.

So I am not responsible for disposing of paint incorrectly or harming humans or wildlife.

Sample Comments – Waste Reduction Motivatations

Sample Comments - Reduce Waste

Dont want to create waste

Help ptevent waste

I believe that recycling is good and I want to reduce waste whenever possible

I do not like to let things go to waste and I'm always actively seeking ways to improve the environment

I want whats best for the environment and that way we dont waste.

I would be motivated to make sure that I don't waste too much and leave a smaller footprint on the workd

It would left remove unnecessary waste from drains and trash places, it could also help with recycling.

keep harmful toxic waste from landfill

Less hazardous waste

Less waste, better for the environment

My Personal Motivation For Recycling Any Left Over Paint That I May Have In The Future, Would Be To Do My Part To Not Have Any Hazardous Waste Materials That Are Exposed And Continuing To Harm The Envionment That We Live In Because, Climate Change Is Already An Issue In Our Society Today And If I Can Simply Call A Business Or A Company That Will Either Pick Up My Unused Paint Or If I Have To Drop Of My Unused Paint Then At Least I Know That The Paint Will Not Be going To Waste And That I Will Be Doing My Part In Order To Help Protect The Environment.

Not wasting resources

So it does not end up in our water systems or landfills.

So that it doesnt end up in the dump

There are are many toxic things in landfills. One less thing like paint would be a better idea.

To keep paints out of landfills

To prevent the toxic chemicals in the paint from ending up in a landfill.

Waste not, want not

I feel bad that I've been wasting it and maybe hurting the environment when there has been other options out there

My personal motivation for recycling my leftover pain in the future would be for it to contribute to making new paint, and not wasting it or contributing to unnecessary damage to the environment.

I feel that at this point in time, there is a very high amount of waste being produced, and if I can do anything to aid in the reduction of harmful waste, I would more than gladly do it.

To minimize waste and reduce exposure raises for myself and others

Our town landfill is nearly full so if there is a safe way to dispose of it I'm willing to make the effort

My motivation would be to reduce the number of things I'm putting in the landfill.

A desire to prevent waste.

Sample Comments – Reuse Motivations

Sample Comments - Re-Use

I don't want to store or waste excessive levels of paint. I would rather someone else get use out of it

If it can be reused I would rather it be used.

Other people can use it for a better purpose than me

So it can be repurposed and used for a future projects.

someone else might be able to use it and also good for the environment

Now I know this is done, I will! I recycle and reuse as much as possible so this is good news!

I am a very "green" person. I recycle and reuse as much as I can. Being a lifelong Yankee, I try to help the environment and earth, by reusing, recycling or doing without.

I really hate to waste anything and want it to go to someone else who can use it

If i have left over paint and is can be used to serve someone else i wold like that

Although most negative environmental effects are caused by corporations and manufacturers, there is no reason for consumers to not do their part by reusing and recycling whenever possible. Paint as defined in this survey is most likely toxic and has a negative environmental impact so being able to dispose of it properly would make me feel better about buying and using it in the first place.

I believe it is best to use a product for all that it can provide. Reduce- Reuse - Recycle Keeps waste out of landfills.

I like to recycle things if I can. I think the more we re-use things instead of having them in the trash the better off we will be in the future. I did not know this was an option, but it is one I will look into in the future.

i would prefer that there be a place for someone else to use!

I like to think that paint can have a second (or third, or fourth, lol) life. It's cool to think that the space I'm opening up in my storage sheds will contribute to someone else being able to reuse the paint I didn't need.

My motivation, now I am aware you may recycle paint, is to have it be put to use whether giving it to another person or turning it in to be reused so the environment suffers less from the harsh chemicals used in paint.

I would like to give back the paint that was unused because a family or business would get use out of it. Helping others is important

I try to waste as little as possible: reduce, reuse, recycle! If there's a way to prevent something from going into the landfill, I will find it.

My personal motivation for recycling my leftover paint in the future would be so it doesn't go to waste and can be reused by someone else.

anything that can be reused or recycled so it doesn't end up in the landfil should be done

Better disposal and reusable. Not to waste.

I believe in reusing items

It can be reused.

keeps out of landfills and can be reused

Knowing that it will still be reused

Sample Comments - Other Recycling Motivations

Sample Comments - All Other Categories

A sign on the paint label web address and 800 number to call

bad smell

Better future

Cash back

cash refund

Coupon or discount

Didnt know a facility was available

Discounts for future purchas. Immediate money such as recycling bottles

Even though I usually intend to use it again I rarely do

For as far back as I can remember, I have always recycled paint just like my car oil.

Getting some credit for future use or tax back perhaps.

health of the family

I didn't know this was possible, but I am glad to know that unused paint will be used for this purpose.

I like to recycle as much as I am able to in general, so if paint can be recycled I would very much love to start doing that too.

I think that we need to recycle products whenever possible rather than throwing them in the trash.

I would be motivated if there was a nearby recycling center or a pickup service especially if it was fee-free.

My partner is my motivation

Never give up!

Recycling is something that I am passionate about

I don't like throwing things away, and it's nice to be a good steward of one's resources and make sure it gets used efficiently.

I don't want to be fined for putting something illegal in my trash. My trash company takes the stuff then bills later so I try to avoid that scenario. I know paint is toxic so when I have gotten rid of any in the past I have taken it to one of the free hazardous material drop off days.

I love the idea of recycling everything. As a collective we're a consume and destroy species so I like to help in any and every way I can, even if it seems insignificant or trivial.

My personal motivation for recycling my leftover paint in the future is this survey. This survey made me realize how important recycling can be in the future.

Probably convenience. The recycle place is a few miles away from where I live, but if some company will pick it up for free, I would do that.

Seems like a good idea putting it to some use rather than simply disposing of it

Curb side pick up if i could schedule for them to pick it up at church that would be amazing or have Sign in store that lets customers know where to bring paint they don't need

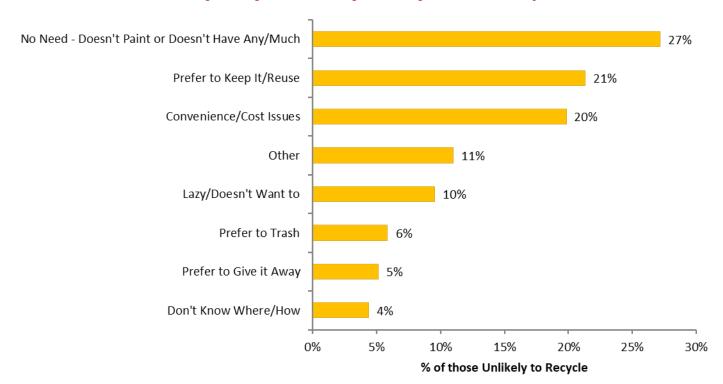
I will have to do more research about this as this is new to me

the process of "recycling" alone is the motivation

Open-Ended Commentary: Recycling Obstacles

- Over a quarter said they wouldn't recycle paint because they didn't paint and/or wouldn't have any to dispose in the future.
- The most prevalent obstacle cited by those not likely to recycle in the future was the preference to keep paint for future needs.
- Next most common, 20% cited convenience/cost issues.
- 10% said they were too lazy do recycle or simply didn't want to.
- Others preferred other disposal methods or they didn't know how to recycle.

COMMENT CATEGORIZATION Why are you unlikely to recycle leftover paint in the future?



N=136

Sample Comments – No Need

I use up my paint	I dont use paint
I don't have any	i dont have any to recycle
Because I live in an apartment building and am not responsible	
for painting	I don't paint
Because I use all my paint	I don't paint
cauze i never use paint	I don't use any of my own.
do not use paint	I hardly ever paint
Dont plan on painting soon	I have a contractor that paints and disposes of extra
dont have any	i live in an apartment and they paint it
Don't have any	I will not use it
Don't have any	I won't have enough to justify the trip to the recycler.
dont have paint	I would have less than a gallon
Don't own any	no need to
Don't plan on buying any paint.	None leftover
Don't plan on painting anymore	Not planning on painting in future.
don't use any paint	ont have any
	The paint I recycled was left here by previous owner, I never have
I am a renter	that much left over for my projects.
I am an old man with terminal cancer. I doubt I will be doing	
any painting	try to use up or have so little left that it's impratical to re-use
I dont buy paint	Use all of product
I dont really paint	

Sample Comments – Convenience/Cost/Inconvenience Issues

The cost of driving to recycling areas, I may need it in future	I don't have transportation.
bc the recycling places are open such few hours, that a person	
has to sit in the car while it idles for up to an hour to snake thru	I have no vehicle
the line to get to the recycling drop off point.	
Because I dont see anything that makes this process easy.	
There is no app with a big button. I cant leave it outside my	
door. I have to go through a website on a desktop computer	I wouldnt drive to the place
like its 1990. Its not very easy to do so. I rather dry it out and	
let it go to a land fill.	
Because thats too much work	It's an inconvenience
Because when I have contacted the Recycling centers they tell	
me there is a Fee of \$50 for 5 gallon buckets, \$15 per gallon	It's not convenient
container or \$ 5 per spray can	
Hassle	It's just easier to horde it in my basement.
I can just trash it. I'm not getting paid for it. Why would i have	Just easier to throw it
someone else get paid I'll just trash it	Just easier to till ow it
I dont have a car	long distance to site
I dont want to have to take it there	no recycling centers near me
I don't have a car so I have no way of taking the paint	No transportation
somewhere to be recycled.	No transportation
I don't have a car to transport the point	Single homeowner and landlord. Too much to do to also deal with
I don't have a car to transport the paint	that
I dont have time to be doing that.	Sounds like added work
i don't have transportation to drop off	the line is too long
The recycle place is 75 miles away from where I live.	

Sample Comments – Prefer to Keep/Re-use

Because I always find a way to use it	I typically keep extra paint to use in the future							
December 1 week to be a few to we have	I usually use all of my paint and whatever is left over is a very							
Because I want to keep it for touchups.	small amt and if more save for touch ups							
Because I will more thank likely keep it.	I will still use the leftover paint							
Because I will use it somewhere.	I'd probably keep it to find another use for it.							
December it can usually be resided company	If i end up with a lot, i mix it all together in a new pail and use it for							
Because it can usually be resied somewhere	random projects							
Because you never know when you might need it	In case I need to touch up							
dont know where and I always have a use for leftover paint	It will be used for something at some point							
I always use it up eventually.	Keep for touch up							
I keep to use later any left over paint.	Keep it for future use							
I like to keep it just in case I need to use some again in the	May need for future cover of demaged eners							
future	May need for future cover of damaged spots							
I like to keep my leftover paint in case I need to touch up or	Might need it							
repaint the area I painted								
Language Pilonghas (10 complete policy of the complete policy)	ONCE AGAIN after paying a very high price for the paint in the first							
I most likely will use it all or dry it out instead.	place I'd hold onto it for future touch ups.							
I only have a little leftover each time and I use it for touchups	We just keeping around will use it eventually							
I re use it	I tend to keep it and use it later							

Sample Comments – All Other Obstacles

There's no place for that in my state	I would just give it to a family member
Because I am certain that a friend or family member can make use of it	I would try to drop it off to the center reuse
Because I have family and friends to give the paint to	I"d have it picked up for free by professionals.
because i like to give it away for free online to people who cant afford some	I'd probably forget about it
Because I'd rather give it to someone that can't afford to buy paint	I'd rather give it to someone I know Is going to use it
Because that's what the paint store does.	If it requires any effort on my part I mostly wont do it ever.
confirmed to home	It seems like so much work
Don't care to.	l like recycle leftover paint
dont feel like it	lazy
don't have more than 100 gallons	Lazy
I am lazy	maybe
I dont really care what happens to do it	Not sure where to bring it
I don't recycle anything	not worth time
I don't tend to have very much and prefer to let it dry out and dispose of it.	Nothing
I have family and friends who would love to have leftovers.	Take back to contractor store that deal with paint
I will give it to something.	The current method of drying and trashing it works just fine for me.
I will most likely give it to someone who needs the paint rather than recycling it.	To save whales n turtles
I will use one of the ways mentioned in this survey	too much of a hassel
I work for a company that produces paint. So whatever left over I can have my business discard it.	Too much of a pain to find a place
I work for a painters company	Trash can
We do not have a place in this whole county that accepts leftover paint.	Trash it
We have always just thrown it away	Unsure if recycling is available in my area for paint

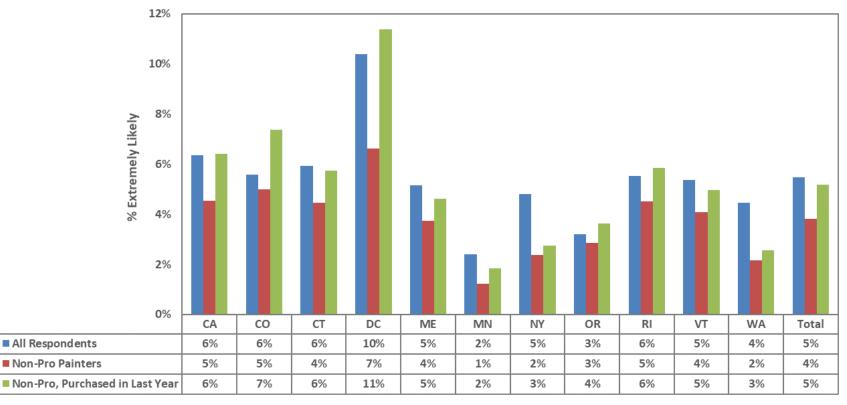


ADVERTISING AND MARKETING CONSIDERATIONS

PaintCare Awareness

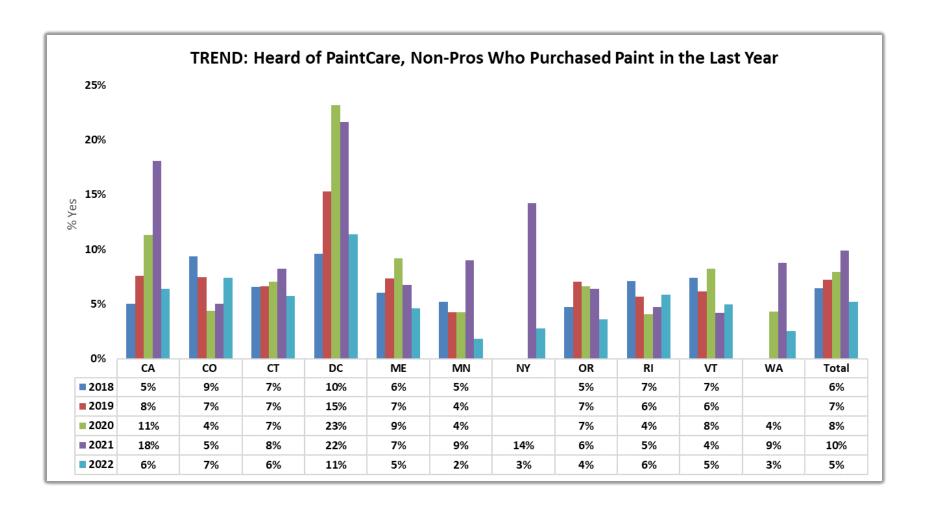
- Overall, 5% of respondents said they had heard of PaintCare before.
- Awareness was lower among end-consumers (4%) than professional painters (41%).
- It was higher among end consumers who bought paint in the last year (5%).

Have you ever heard of PaintCare, the program that sets up sites that take paint for recycling?



71

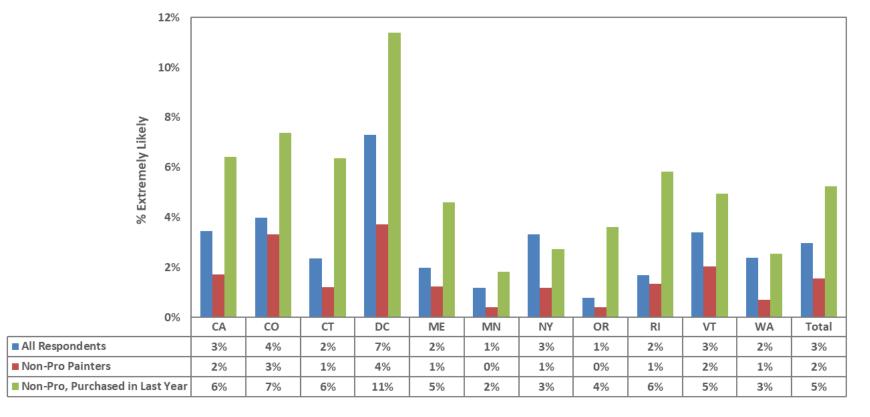
TREND: PaintCare Awareness, Recent End-Consumer Purchasers



Ad Recall – Among All Respondents

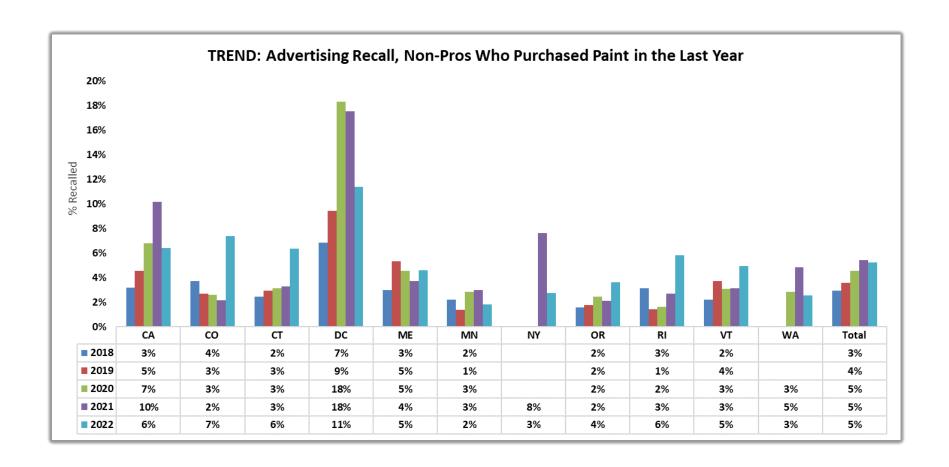
- 3% of respondents recalled a PaintCare ad.
- Non-professionals were much less likely to have encountered a PaintCare ad (2%) than professional painters (33%).
- Recent purchasers are much more likely to had encountered a PaintCare ad (5%) than other end consumers.

Do you recall seeing or hearing an advertisement about paint recycling and/or PaintCare in the last several months?



^{*}Data is not shown for professional painters in individual states due to low sample sizes.

TREND: Ad Recall, Recent End-Consumer Purchasers



Ad Recall Types

- TV was most frequently cited by respondents who remembered ads (typical response even when TV ads not running).
- Other common ad types varied by state, between newspaper, radio, online, billboard and mail.
- Note: sample sizes are small by state/the district; as such, results should be considered directionally.

		W	hat typ	e(s) o	f ad(s)	do you	ı recall	? Choo	se all t	hat app	oly.	
Туре	CA	со	СТ	DC	ME	MN	NY	OR	RI	VT	WA	Total
TV	63%	50%	67%	47%	80%	67%	56%	0%	50%	29%	71%	55%
Radio	58%	20%	50%	16%	20%	67%	22%	0%	25%	43%	57%	35%
Newspaper	47%	20%	50%	32%	0%	67%	44%	0%	0%	43%	43%	35%
Online Advertisement	47%	30%	33%	26%	0%	67%	56%	50%	0%	29%	43%	35%
Billboard	32%	0%	33%	11%	20%	0%	33%	50%	25%	14%	29%	21%
Mailer sent to my home/business	21%	20%	17%	21%	0%	0%	0%	0%	25%	0%	14%	14%
Unsure	5%	20%	0%	11%	20%	0%	11%	0%	0%	0%	0%	8%
Sample Size	19	10	6	19	5	3	9	2	4	7	7	91

Recall of Other Marketing Measures

- Among those who had heard of PaintCare, word-of-mouth communications was the most common source of information in most states.
- Brochures, cards, signs, displays and social media were all important methods as well.
- Note: sample sizes are small by state/the district; as such, results should be considered directionally.

	Do .	you red		_		paint re er ways					any of	the
Method	CA	со	СТ	DC	ME	MN	NY	OR	RI	VT	WA	Total
From a friend/relative/colleague	49%	36%	20%	33%	38%	67%	31%	50%	31%	36%	38%	38%
From my local hazardous waste center or transfer station	29%	29%	47%	26%	38%	0%	23%	13%	31%	36%	46%	30%
Brochure/card at a paint/hardware/lumber store	34%	29%	27%	22%	15%	0%	46%	0%	38%	18%	38%	27%
Facebook/social media	26%	29%	33%	33%	8%	33%	54%	25%	15%	27%	15%	27%
Sign/poster/display at a paint/hardware/lumber store	26%	14%	27%	19%	46%	50%	31%	13%	15%	9%	31%	24%
From my own online research (e.g. searched "how to get rid of paint")	20%	21%	33%	15%	8%	0%	0%	25%	23%	18%	15%	17%
At one of PaintCare's one-day paint collection events	14%	29%	20%	15%	8%	0%	15%	13%	38%	9%	8%	16%
Mailed information	20%	21%	20%	19%	23%	17%	8%	0%	0%	0%	0%	14%
None	11%	7%	13%	0%	0%	0%	8%	25%	15%	9%	8%	8%
Other*	3%	7%	0%	0%	8%	0%	8%	0%	0%	9%	8%	4%
Sample Size	35	14	15	27	13	6	13	8	13	11	13	168

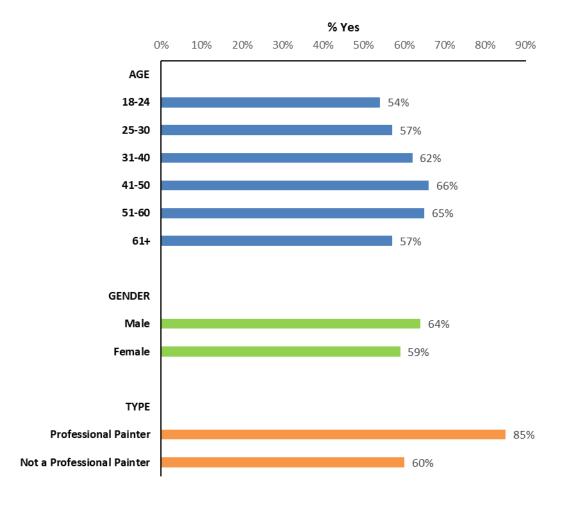
*Other Methods						
just now Trade show						
On YouTube	Tv show					
Survey						



APPENDIX 1: IMPACT OF PROFILES ON RESULTS (Cross-Tabs, All Respondents)

Consumer Behavior Cross Tabulations – Paint Purchases

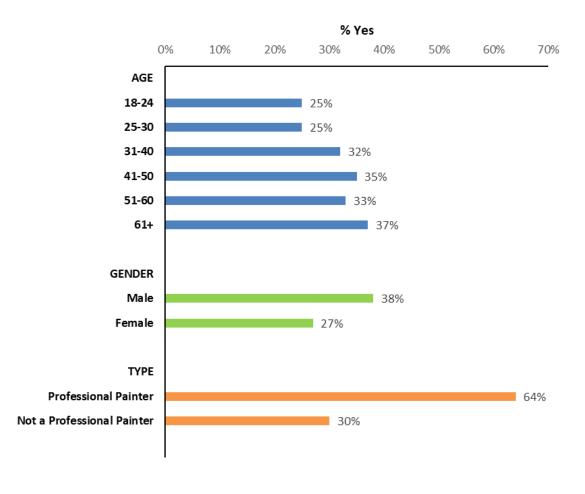
Have you purchased paint in the last year?



- Those in the 41-60 age range bought paint most often in the last year.
- Men and women purchased at a similar rate in the last year.
- As expected, professional painters purchased more often in the last year than non-professionals.

Cross Tabulation – Recycling Knowledge

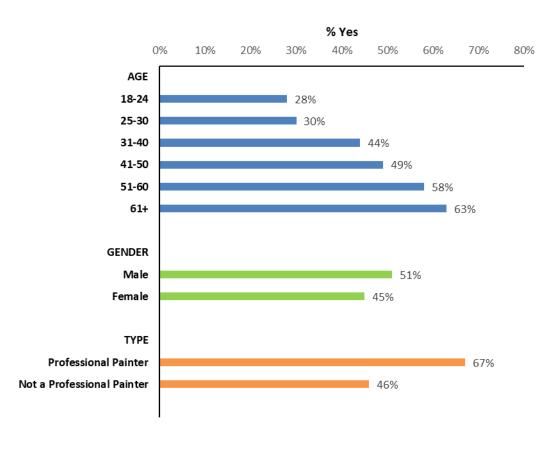
Prior to this survey, did you know that paint can be recycled (disposed in such a way that it may be re-used)?



- Recycling knowledge is higher among those 31+.
- Men are significantly more likely to know that paint can be recycled than women, as was the case in prior years.
- Professional painters are more than twice as likely to know that paint can be recycled.

Cross Tabulation – Disposal Opportunities

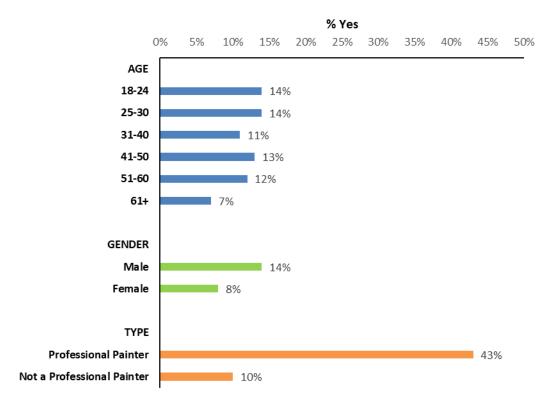
Prior to this survey, were you aware of paint disposal opportunities in your state, such as drop off locations at paint stores and household hazardous waste facilities?



- Knowledge of paint drop-off opportunities increases with age.
- Men and women are similarly knowledgeable about disposal opportunities.
- Professional painters are more aware of drop-off opportunities than non-professionals.

Cross Tabulation – Pick-up Service

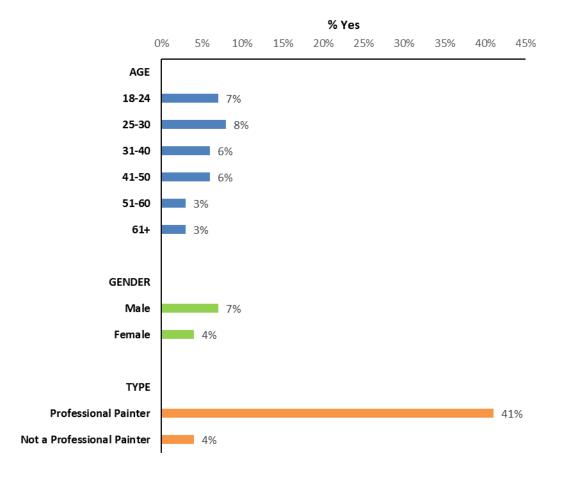
Prior to this survey, were you aware there is a free on-site pickup service available to households, professional painters, businesses and organizations with 100 gallons or more of leftover paint?



- Knowledge about free on-site pickup services is fairly consistent by age up until 61, when awareness rates drop.
- Almost twice as many men are aware than women.
- Professional painters are MUCH more familiar with pick-up services than non-professionals.

Cross Tabulation – PaintCare Familiarity

Have you ever heard of PaintCare, the program that sets up sites that take paint for recycling?



- Awareness of PaintCare is fairly consistent until age 51, when rates drops.
- More men have heard of PaintCare than women.
- Professional painters are MUCH more aware of PaintCare than non-professionals.



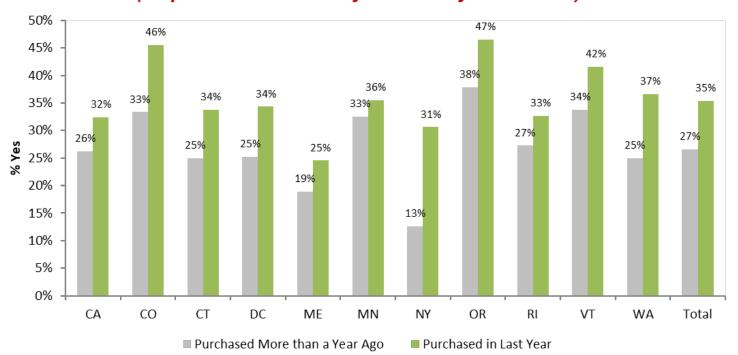
APPENDIX 2: THE IMPACT OF RECENCY ON AWARENESS (Cross-Tabs, All Respondents)

Awareness of Paint Recycling Based on Purchase Timeframe

❖ Data was analyzed to contrast the awareness levels of those who purchased in the last year (60% overall) and those who hadn't (40%). As expected, those with more recent store interactions were more knowledgeable about paint recycling. This is reflective of PaintCare's and retailers' recent performance.

PURCHASE RECENCY ANALYSIS:

Prior to this survey, did you know that paint can be recycled (disposed in such a way that it may be re-used)?

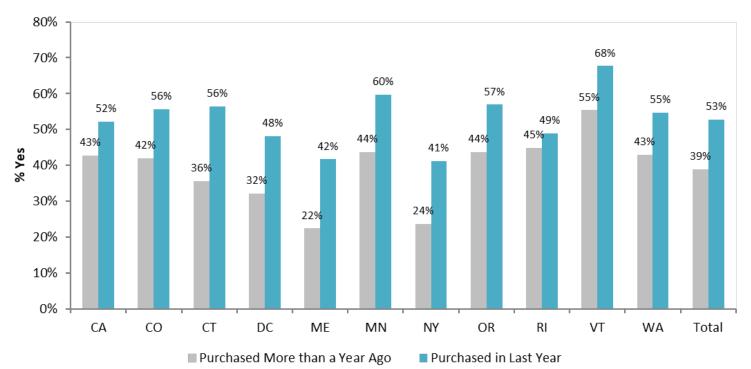


Awareness of Paint Disposal Opportunities in State/District

- Those with more recent store interactions were significantly more knowledgeable about drop-off opportunities as well.
- The lift here is greater than with paint recycling knowledge, which might be attained through related sustainability information sources. Drop-off detail is more specific in nature and might only be learned through paint retailers and/or PaintCare.

PURCHASE RECENCY ANALYSIS:

Prior to this survey, were you aware of paint disposal opportunities in your state, such as drop off locations at paint stores and household hazardous waste facilities?

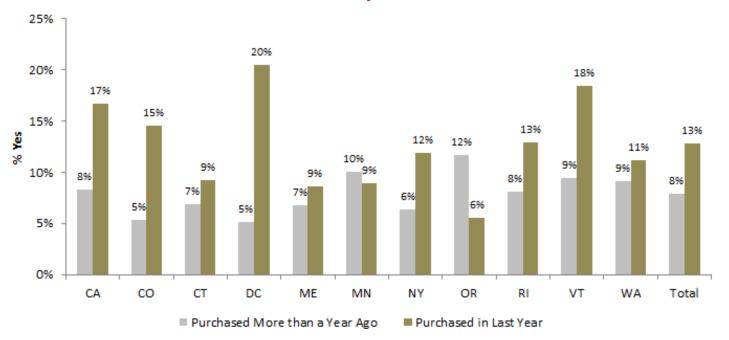


Awareness of Paint Pick-up Opportunities

Again, a significant gap exists between 100+ gallon pick-up awareness of those who recently purchased vs. those who purchased more than a year ago.

PURCHASE RECENCY ANALYSIS:

Prior to this survey, were you aware there is a free on-site pickup service available to households, professional painters, businesses and organizations with 100 gallons or more of leftover paint?

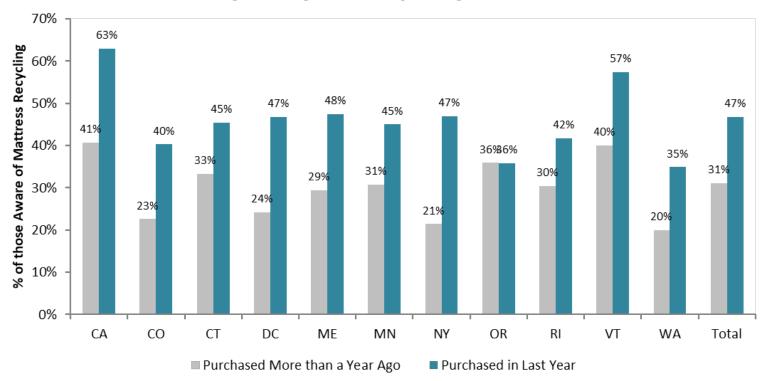


Awareness of Fee Among Those Who Knew About Recycling

There is a 50% increase in awareness of the fee among those who purchased in the last year.

PURCHASE RECENCY ANALYSIS:

Are you aware that when you buy paint in (state/district), there is a small fee added to the price to pay for a program to recycle any leftover paint you have?



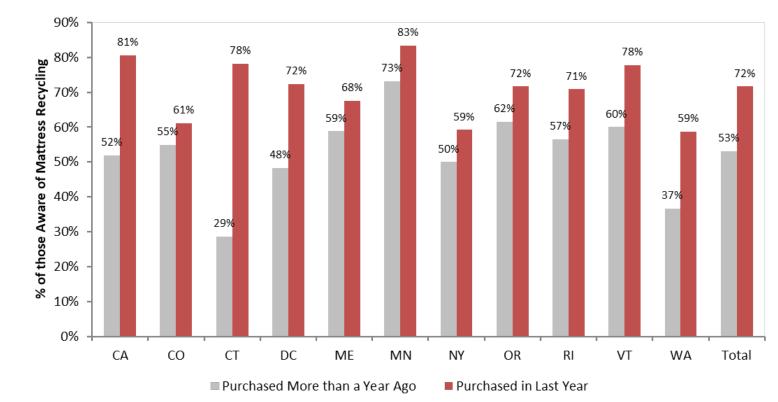
87

Awareness of Places for Recycling Based on Purchase Timeframe

Again, a significant gap exists in awareness levels of recent purchasers versus those who purchased over a year ago.

PURCHASE RECENCY ANALYSIS:

If you wanted to take paint somewhere to be recycled, do you know where to take it?





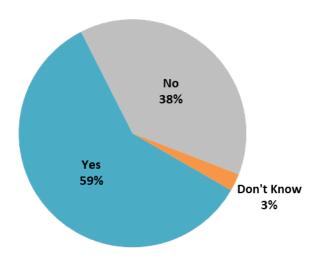
APPENDIX 3: STATE/DISTRICT RESULTS (UNDER SEPARATE FILE)



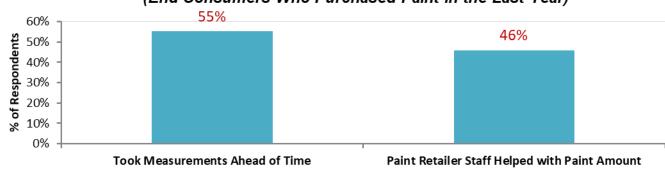
California Highlights – Paint Buying History

59% of consumers surveyed had purchased in the last year, down from 64% last period. 46% of them were helped by the store in determining needs and 55% took measurements themselves.

Have you purchased paint in the last year?

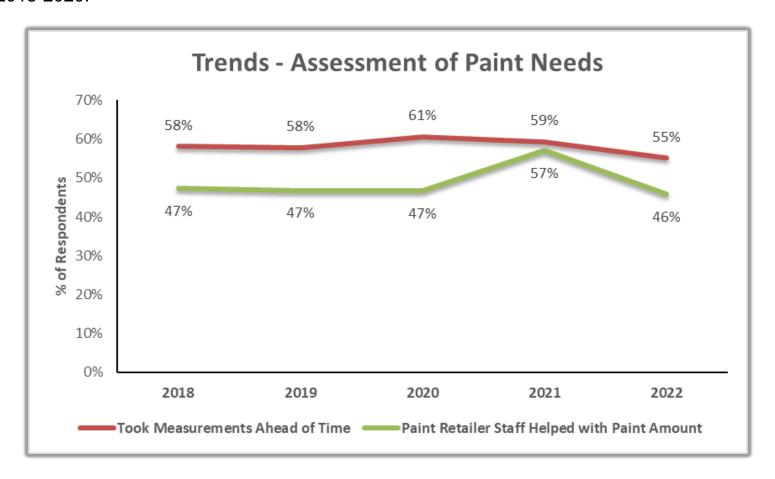


Pre-Project Preparation (End Consumers Who Purchased Paint in the Last Year)



California Highlights – Preparation Trends

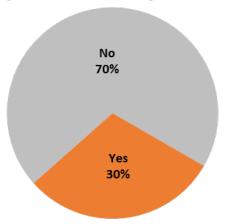
❖ Pre-purchase measurements taken by consumers dipped very slightly among those who purchased in the last year. Store assistance declined more significantly in 2022 but was similar to levels in 2018-2020.



California Highlights – Paint Recycling Knowledge

- 30% of consumers who purchased in the last year knew that paint can be recycled.
- Among them, 60% were aware of the recycling fee added to new purchases; 79%, potential recycling locations. Almost two thirds had recycled paint in the past.

Prior to this survey, did you know that paint can be recycled?



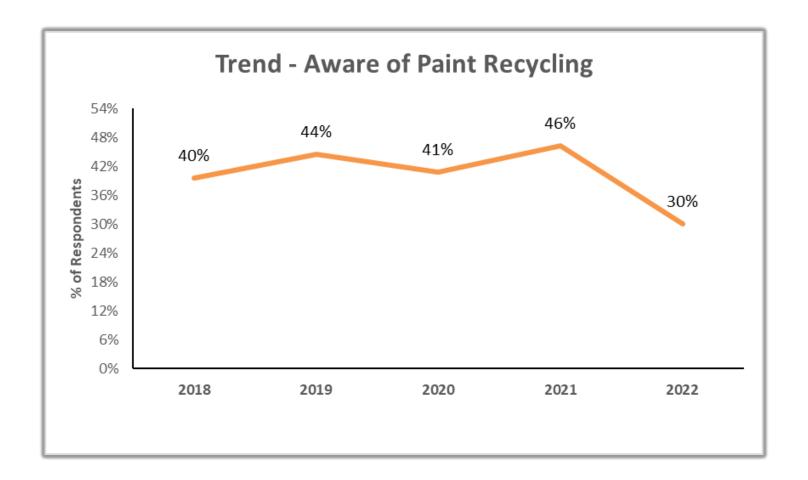
Knowledge/Experience of Those Aware of Paint Recycling

(End Consumers Who Purchased Paint in the Last Year)



California Highlights – Recycling Awareness Trends

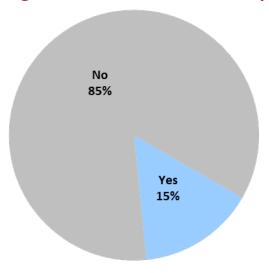
Knowledge that paint can be recycled dropped in 2022 among those who purchased in the last year.



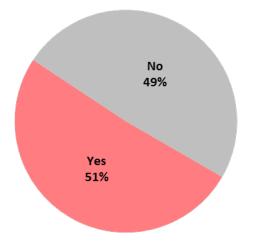
California Highlights – New Awareness Measurements

- Two new questions were added in 2022 to assess awareness of pick-up and drop-off opportunities among those who purchased in the last year.
- ❖ 15% were aware that there was free on-site pick up available for 100+ gallons of leftover paint.
- About half were aware of drop-off opportunities (PaintCare stores and HHW facilities).

Prior to this survey, were you aware there is a free onsite pickup service available to households, professional painters, businesses and organizations with 100 gallons or more of leftover paint?



Prior to this survey, were you aware of paint disposal opportunities in your state, such as drop off locations at paint stores and household hazardous waste facilities?



California Highlights – Recycling vs. Drop-off Opportunity Awareness

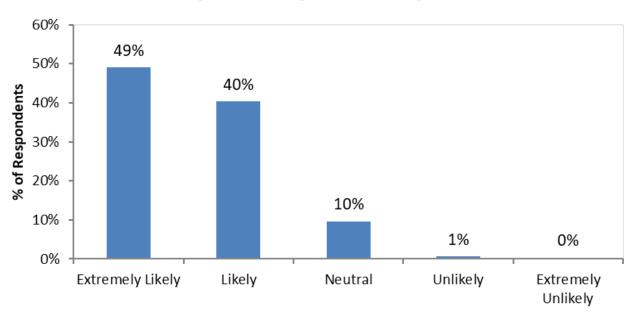
- Originally, we expected that those familiar with paint recycling would be a subset of those familiar with disposal opportunities (a "funnel").
- However, what we learned was that there are many who know about paint recycling who do not know about disposal opportunities in the state, and vice versa.
- The following "matrix" breaks down the awareness of recent purchasers on both subjects.
- 44% didn't know about either topic; 25% knew about both topics; the rest, one or the other.

		Paint Recycling		
		Yes	No	
Disposal Opportunities	Yes	25%	26%	
	No	5%	44%	

California Highlights – Future Recycling Intentions

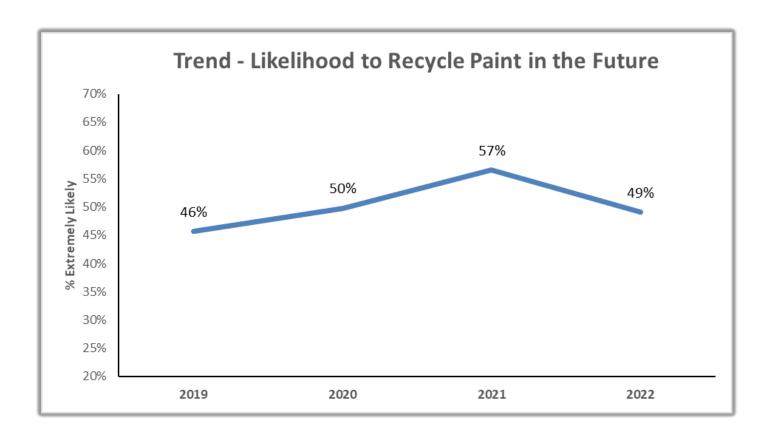
❖ 89% of respondents said they were either "Extremely Likely" or "Likely" to drop off leftover paint for recycling next time they had some to dispose. Very few were unlikely to do so.

How likely will you drop it off for recycling next time you have paint to dispose?



California Highlights – Future Recycling Intentions Trend

The percentage of recent purchasers who said they were "Extremely Likely" to recycle in the future declined in 2022 but was similar to rates in 2019 and 2020.



Sample Comments: What would be your personal motivation for recycling leftover paint in the future?

The right thing to do.

Another method I can use to help do my part in taking care of our planet for future generations

Anything that can be recycled is good for our environment

anything that can be reused or recycled so it doesn't end up in the landfil should be done

Because it is "hazardous waste" and given all of the serious climate issues we are experiencing, disposing of it any other way would be unconscionable

Because it's the right thing to do to save the planet

Better disposal and reusable. Not to waste.

Better for the environment. Wouldn't drop it where it could get into the water and just recycling whenever it's possible is always a great thing to do.

Cleaning out garage for more space

Doing the right thing. I dont always know how to dispose of items, but always try to find out the proper way when I have a need.

Dont need it laying around at my home

Environmental. I hate the idea of paint and cans filling up landfills unnecessarily

environmentally responsible thing to do

Get it out of my garage and have more space

I believe in reusing items

I believe that recycling is good and I want to reduce waste whenever possible

i care about sustainability and saving the planet

I didn't know this was possible, but I am glad to know that unused paint will be used for this purpose.

I do not like to let things go to waste and I'm always actively seeking ways to improve the environment

I do not want to store it.

I dont want to damage the environment with my negligence sol'll take the extra step of looking for a paint recycling center.

I don't want to store or waste excessive levels of paint. I would rather someone else get use out of it

I eat to do my part to take care of our planet.

I feel like the safest place to recycle paint is at a hazardous waste station. If I have no use for it anymore, I believe in disposing of it properly

I have serious environmental concerns

I just dont like wasting things & would much rather recycle

I just think I would like to do better for the environment! And to just do my due diligence

I know paint can be toxic and learning this new information makes me want to dispose of it in the appropriate way!

I know that it is bad for environmnet to dump wet paint in trash. It is a pain to dry it out before putting in trash

I used to be a house painter decades ago and always had leftovers around. Most of those dried up or separated in the can and were useless. This would solve that issue.


I usually keep my leftover paint, but would recycle if I needed to cause it's better for the planet.

I would like to dispose of certain items the right way. I recycle and I would love to be more knowledgeable about how I can better dispose of household items.

I would like to get rid of the cans from my house.

I would like to reduce impact on the living things and the environment in general.

I would not want it to go to waste, so I'd do what I can to make sure it's recycled.





Drop Off Site Guidelines

This document contains detailed information on PaintCare's program guidelines and operations procedures. In combination with the state-specific guidelines, it is designed to be used by new staff for self-training and for site refresher training without PaintCare staff.

Note: The supplemental training slides included in the training binder summarize only the most important information from these Drop-Off Site Guidelines. The slides are used during training by PaintCare staff and can also be used to supplement refresher training.

Adherence to these guidelines is critical for drop-off sites participating in the program. Exceptions to these guidelines can be made only with PaintCare's express written permission. If your site is unable to comply with any of these guidelines, please contact your PaintCare representative so that we may try to find a solution that works for your site but still achieves compliance with applicable legal and operational requirements for the program.

Contents

Section 1. Training and Safety	2	
Section 2. General Guidelines	3	
Section 3. Collection Bins and Storage Area	4	
Section 4. Identifying and Accepting PaintCare Products	6	
Section 5. Participant Paint Volume	11	
Section 6. Working with Transporters	12	
Section 7. Spill Response	13	
Section 8. Inspections and Records	14	
Section 9. Direct Reuse	15	

Section 1. Training and Safety

Training

For the safety of the program and your staff, all employees handling PaintCare products must receive training in product identification, acceptance, handling, packaging, inspection, and emergency response procedures before collecting PaintCare products or engaging in any PaintCare program activities.

Training helps ensure that employees:

- Conduct PaintCare products collection activities in a safe manner that protects workers and the environment
- Are equipped for and understand hazards associated with PaintCare products

Training plans and records should be maintained for each employee. Record staff training using the log included in the training binder.

Safety

Store personal protective equipment (PPE) and spill response equipment in an accessible location adjacent to the collection bins. Ensure those materials are protected from impacts of weather.

The drop-off site must be equipped with appropriate emergency response equipment including a fire extinguisher, spill kit, and PPE. Monthly inspections of equipment are recommended.

PaintCare products collection activities need to follow general safety practices including proper lifting techniques.

Post emergency procedures and emergency contact numbers including police, fire department, and emergency services by a phone and in close proximity to the collection bins, if possible.

If applicable, develop and maintain an emergency action plan as required by OSHA.

If required by federal, state, or local law, familiarize police, fire departments, and emergency response teams with the layout of your facility, properties of PaintCare products handled at your facility, and evacuation routes.

Section 2. General Guidelines

PaintCare Provides Your Site:

- Training binder with recordkeeping logs/forms
- Signage identifying your site as a PaintCare drop-off site
- Printed educational materials for the public

PaintCare's Transporter Provides Your Site:

- Paint collection bins and liners for cardboard/single-use collection bins
- Labels and/or markings for paint collection bins
- Spill kits (excluding HHW programs)

General Guidelines for Drop-Off Sites

Each PaintCare drop-off site has unique logistical and operational considerations. Each drop-off site must make its own decisions and use its best judgment to operate in the safest manner possible in accordance with applicable law. To ensure the highest standards of safety for you and your staff, drop-off sites must:

- Have appropriate signage that informs the public of the hours of operation
- Accept PaintCare products from participants during your regular advertised or posted operating hours
- Display PaintCare signage to identify you as a drop-off site; signage should be posted in a highly visible area, at the entrance of your site
- Assist and supervise participants when they visit to drop off PaintCare products. Site staff should greet participants and must verify eligibility of the participant and their leftover paint products as PaintCare products
- IMPORTANT: Never allow a participant to open a PaintCare product container
- Have adequate space, staffing, and training to collect and store PaintCare products
- Provide a secure space for empty and full collection bins
- Place all PaintCare products immediately in collection bins approved for use by PaintCare and its transporters
- Pack only PaintCare products into collection bins
- Schedule shipments of PaintCare products from your drop-off site
- Maintain all records relating to the program
- Train staff to be familiar with the requirements and practices of this guide

Section 3. Collection Bins and Storage Area

Storage Area and Collection Bin Placement

Establish a dedicated storage area for collection bins and PaintCare products.

Place collection bins on an impermeable surface (i.e., paved asphalt, concrete, or other surface) at all times.

Place collection bins away from ignition sources, storm drains, and floor drains.

Ensure there is adequate ventilation if bins are stored indoors.

If stored outdoors, protect collection bins from the elements (e.g., precipitation, temperature extremes, rain, and snow). Keep collection bins under cover to prevent exposure to precipitation to protect against temperature extremes. If you store collection bins outdoors, you may need approval from your local fire or hazardous materials oversight agency.

Comply with any local fire codes or other regulations that might pertain to your storage of collection bins at your site.

Maintain enough space around collection bins to inspect for leakage and emergency access.

Use good housekeeping standards; keep paint storage areas clean and orderly.

Setting Up, Packing and Maintaining Collection Bins

Collection bins must be set up, used, and closed according to the manufacturer's instructions. PaintCare's transporters should set up the collection bins that they provide, unless otherwise requested by the drop-off site staff.

Ensure liners are inserted in cardboard collection bins. The liners provide secondary containment to contain liquids in the event a can leaks while in storage or transit. Reusable plastic bins that are leak-proof by design do not need liners.

Collection bins must be structurally sound. If you see any evidence of damage to bins (or liners) that may cause a leak or spill, notify PaintCare immediately.

Mark the collection bin with the date the first PaintCare product is placed in it.

Place PaintCare products in bins immediately upon receipt. Keep collection bins closed except when adding PaintCare products.

Pack 5-gallon buckets on the bottom layer of the collection bins for stability.

Pack all PaintCare products (cans, buckets) upright and as tight as possible in the collection bins to protect contents from shifting and leaking in transit.

Do not open containers to verify product.

Do not overfill collection bins; allow enough space for a lid to fit securely.

Do not take PaintCare product out of the bin.

Security

Never allow "self-serve," public access to the collection bins.

The collection bin storage area must be secured and locked when not attended.

Only drop-off site staff should have access to the collection bins and storage area until the collection bins are ready for pick-up by PaintCare's transporter.

Section 4. Identifying and Accepting PaintCare Products

What are PaintCare Products

PaintCare drop-off sites should accept only PaintCare products (architectural paint products) for management under the PaintCare program. Only those PaintCare products accepted from individuals residing in the state and businesses/organizations located in the state can be managed under the PaintCare program.

Listed below are the primary examples of architectural paint products accepted by the PaintCare program and paint or paint-related products not accepted by the PaintCare program.

Generally, PaintCare products include latex and oil-based house paint, stains, and clear coatings (varnish, shellac, etc.). The program excludes anything that is:

- In an aerosol spray can
- Intended and labeled "for industrial use only"
- Mostly used in the manufacture of equipment
- On the list of specifically excluded products for some other reason

PaintCare products are classified as either latex (water-based) or oil-based (alkyd) and the classification is important in order to decide how the product should be handled and processed. Knowing how to tell the difference between latex- and oil-based products is also important in determining which types of businesses/organizations can use the PaintCare program (if your site accepts paint from this audience).

PaintCare Products and Non-PaintCare Products

Acceptable products (PaintCare products)

- Interior and exterior paints: latex, acrylic, water-based, alkyd, oil-based, enamel (including textured coatings)
- Deck coatings and floor paints (including elastomeric)
- Primers, sealers, undercoaters
- Stains
- Shellacs, lacquers, varnishes, urethanes (single component)
- Waterproofing concrete/masonry/wood sealers and repellents (not tar or bitumen-based)
- Metal coatings, rust preventatives
- Field and lawn paints

Unacceptable products (Non-PaintCare products)

- Paint thinner, mineral spirits, solvents
- Aerosol paints (spray cans)
- Auto and marine paints
- Art and craft paints
- Caulking compounds, epoxies, glues, adhesives
- Paint additives, colorants, tints, resins
- Wood preservatives (containing pesticides)
- Roof patch and repair
- Asphalt, tar, and bitumen-based products
- 2-component coatings
- Deck cleaners
- Traffic and road marking paints
- Industrial Maintenance (IM) coatings
- Original Equipment Manufacturer (OEM) (shop application) paints and finishes

For more information, please see www.paintcare.org/products

If non-PaintCare products end up in a drop-off site's bin, such products will not be returned to the drop-off site and will be managed by PaintCare's transporter. Transporters identify non-PaintCare products and report all instances to PaintCare. PaintCare staff will notify the site of any contamination in the bins. If the problem persists, additional training may be provided.

Acceptable Containers vs. Unacceptable Containers

Before accepting products from participants for management under the PaintCare program, drop-off site staff must (1) check the condition of the container for acceptance in the program, and (2) check the product label to verify that it contains a PaintCare product.

Acceptable

- The PaintCare product must be in its original container
- The container is labeled as containing one of the designated PaintCare products listed above
- The container must be in good condition and not leaking
- The container must be 5 gallons in size or smaller
- The container contains dry latex paint

Not Acceptable

- The container is not original (e.g., paint was transferred into a jar)
- The container does not have an original label
- The container is leaking or has no lid
- The container is larger than 5 gallons
- The container is empty

However, drop-off sites permitted to accept household hazardous waste may accept unlabeled and leaking containers by following the procedures described below.

Unlabeled and Leaking Containers

A drop-off site permitted to accept household hazardous waste may, at its discretion, choose to accept unlabeled and/or leaking containers if it follows the protocols below and otherwise complies with all applicable laws:

Unlabeled Containers

A drop-off site may accept containers that do not have an original label if a staff person appropriately trained in identifying unknown wastes (1) identifies the material in the container as a PaintCare product, and (2) applies a label identifying the contents to the container before placing it in a collection bin.

Leaking Containers

A drop-off site may accept a leaking container or a container with no lid if an appropriately trained drop-off site staff person (1) verifies that the container contains a PaintCare product, (2) places the contents of the leaking/open container into an appropriate substitute container (which can include bulking such PaintCare products into 55-gallon drums), and (3) applies an appropriate label to the substitute container.

Refusing an Unacceptable Product or Container

Do not accept non-PaintCare products from any participant unless they are received as part of normal site operations and are not placed in PaintCare collection bins.

When refusing a material at a drop-off site, drop-off site staff must explain why the material cannot be accepted (e.g., material is not a PaintCare product, cannot accept material from non-exempt generator, etc.). If a participant tries to drop off products that your location cannot manage, refer the participant to an appropriate alternative resource, such as their local household hazardous waste disposal program, garbage transporter, environmental health agency, or public works department. Local contact information is provided at the front of the training binder.

Paint Volume Acceptance Rules

The program accepts PaintCare products from households and businesses/organizations.

Households. Households may drop off any volume of PaintCare product, subject to the volume limit set by the site.

Businesses/Organizations. Non-households may also drop off any volume of latex PaintCare product, subject to the volume limit set by the site. Non-households may only drop off oil-based PaintCare products if they comply with federal and state hazardous waste generator rules that, among other criteria, require that the business/organization (1) generates no more than 100 kilograms (about 25 gallons or 220 pounds) of hazardous waste per calendar month, and (2) does not accumulate more than 1,000 kg (about 250 gallons or 2,200 pounds) of hazardous waste at any time. Painting contractors and commercial property owners typically meet these criteria. For more information about these criteria, please visit www.paintcare.org/vsqg

Each business or organization is responsible for determining its own generator status under applicable law.

When a business/organization has oil-based PaintCare products to drop off at your site, it must sign the Paint Drop-Off Log or form included in the training binder to verify that it qualifies to use the program for oil-based paint. The log/form includes an explanation of the requirements. If a business/organization has only latex paint, it does not need to sign the log/form.

Once a business/organization signs the Paint Drop-Off Log or form, you may accept oil-based paint from that business/organization. (HHW sites and other waste collection programs may need a permit and/or to meet additional legal requirements in order to collect oil-based paint from businesses.) To help ensure legal compliance, unless you're specifically permitted to accept more, you should not accept more than 25 gallons of oil-based paint per calendar month from a qualifying business. Paint Drop-Off Log or forms may be reviewed by PaintCare or government agencies and compared with a list of registered hazardous waste generators to verify that only qualified businesses/organizations are using the program for their oil-based paint.

Transporter/Recycler Drop-Off Sites

Maintaining Paint Drop-Off Logs for All Participants

Drop-off sites operated by a PaintCare-contracted transporter and/or recycler must keep and maintain separate drop-off logs to record both latex and oil-based paint volumes from both businesses/organizations and households. While PaintCare offers template logs, an alternative may be used if approved by PaintCare.

Section 5. Participant Paint Volume

How Much Paint to Accept from Participants

While the PaintCare program intends to collect as many PaintCare products as possible, we recognize that your drop-off site may have storage limitations. PaintCare drop-off sites, in agreement with PaintCare, may limit the amount of PaintCare products they accept per participant, however, drop-off sites must accept up to 5 gallons at a minimum per participant.

What if Bins are Full?

If your collection bins are completely full, inform the participant that you are temporarily unable to accept PaintCare products and redirect them to the nearest alternative PaintCare drop-off site. Refer them to the site locator at www.paintcare.org or the PaintCare hotline at 855-724-6809, or ask them to come back at a later date. Contact the PaintCare transporter immediately to have collection bins picked up and replaced.

If a participant has a significant amount of PaintCare products that your location cannot manage, ask the participant to contact PaintCare directly for additional assistance. PaintCare may direct the participant to another drop-off site or offer our Large Volume Pickup service.

Large Volume Pickup (LVP) Service

PaintCare offers a free pick-up service to painting contractors, property managers, households, and others with a large quantity of leftover PaintCare products. Typically, a minimum of 100 gallons (by container size) is required to qualify for the LVP service.

To refer a participant to the LVP service:

- Provide the participant a LVP fact sheet
- Ask the participant to request a pick-up using the online LVP form
- The LVP fact sheet and online form are available at www.paintcare.org (select the "Request a Pickup" button on the homepage)
- For additional questions, refer the participant to PaintCare for assistance

Section 6. Working with Transporters

PaintCare contracts with transporters for the delivery of supplies, delivery of empty collection bins, and pickup of full collection bins.

Scheduling the Transporter to Pick Up Collection Bins

When you anticipate your collection bins will be full within your site's pick-up timeframe (generally 5 business days in urban areas, 10 business days in rural areas), call your transporter to schedule a pickup, or use their online order system if they have one. The name and contact information of your transporter is provided at the front of the training binder.

When establishing an appointment for pick-up, please indicate:

- Your site is a PaintCare drop-off site
- Name of drop-off site and address
- Your name
- Your phone number
- Number of full collection bins to be picked up
- Number of empty collection bins needed for replacement

Preparing Collection Bins for Pickup

On the scheduled pickup day, collection bins and the loading area must be readily accessible to the transporter for quick and efficient loading. Complete the following steps:

- Identify which bins are full and ready for pickup
- Make sure the path between your bins and the transporter's vehicle is clear and at least 4 feet wide to accommodate movement of bins
- Sign and keep copies of any shipping documents for your records

The transporter is responsible for labeling, loading/off-loading collection bins, and preparing shipping documents.

Section 7. Spill Response

Spills

The information in this section will assist with spills from damaged or leaking program containers. It is important that all drop-off site staff understand corrective actions to minimize exposure to people and the environment.

Reporting

Report spills as required by law, summarized in the state-specific guidelines. Contact PaintCare within 24 hours of making such a report.

Spill Response Procedures

Always follow all applicable spill response procedures set forth in your operating permit or as otherwise required by applicable law.

If a spill is small enough to be managed by drop-off site staff, follow these steps:

- Isolate the area and restrict access to the spill
- Ensure personal safety, put on protective gear (glasses and gloves) provided in the spill kit
- Stop the movement of paint by placing the leaking container upright or in a position where the least amount will spill, and place leaking container in plastic bags provided in spill kit, or into the spill kit container
- Contain the spill by placing absorbent pads or granular absorbent around and on the spill if outdoors, place barriers around storm drains to prevent a release to the environment
- Collect the contaminated absorbent and place it in plastic bag(s) or spill kit container, along with the leaking container and contaminated PPE, seal the bag(s), label it and place in the collection bin
- Remove any clothing that may be contaminated, wash thoroughly to remove spilled material from your hands or body
- Document the date, location, and amount and type of material spilled
- Replace any used spill control supplies as soon as possible

Section 8. Inspections and Records

Inspections and Record Keeping

Drop-off site staff are responsible for regularly inspecting collection bins and spill kits to ensure that such materials are in proper working order and include any necessary labeling. Please report any damaged bins or other problems to PaintCare immediately so PaintCare may arrange for prompt replacement or repair.

Maintain the following records for a minimum of 3 years:

- Internal and external inspection records (if applicable)
- Paint Drop-Off Log or forms (copy provided in the training binder)
- Paint Waivers (copy provided in the training binder; only for sites that do reuse)
- Employee training logs (copy provided in the training binder)
- Shipping documents and/or other documentation required by applicable law for outgoing shipments of PaintCare products

Section 9. Direct Reuse

Direct reuse is an additional service permitted for certain site types. PaintCare may compensate sites for this service.

Requirements for Direct Reuse

PaintCare encourages reuse of leftover paint through direct reuse. Reuse sites return good quality unused paint to the local community at low or no cost.

Products offered for reuse to the public must be in their original container, have an original label, and be in good physical and aesthetic condition. Contents must be liquid and relatively new. The container must be closed securely before placing it in the reuse storage area. Containers must never be opened by customers at the drop-off site. Reuse products must be displayed by drop-off site in an area separate from the PaintCare collection bins.

An individual customer may not take more than twenty-five (25) gallons of reuse product per day. If you have a customer that would like to take more paint, let your PaintCare contact know in advance.

Paint Waiver

Customers taking reuse paint from a drop-off site must sign the Paint Waiver included in the training binder (or an approved equivalent thereof). The waiver explains that the material is taken "as-is" with no guarantee of quality or contents and the customer accepts the risks and liability for the materials.


The customer must read the waiver, fill in the date and name fields, and sign their name. Site staff must verify what has been taken by the customer, record on the log the gallons of latex and gallons of oil-based products taken, and add their initials.

When a paint waiver is full or when a site wants to invoice PaintCare, the latex and oil-based columns should be totaled at the bottom of the form. PaintCare does not require the submission of the waiver to PaintCare, but they must be kept by the site for at least three years and made available for review by PaintCare staff upon request.

Drop-off sites may use their own version of the waiver, but it must be approved by PaintCare in advance.

Invoicing Procedures

Drop-off sites should invoice for reuse on a monthly basis by filling out and submitting the Invoice for Direct Reuse at paintcare.org/invoices. This is an online form and is submitted directly on PaintCare's website. If you're unable to submit an online form, contact your PaintCare contact.



Registered Manufacturers

California Paint Stewardship Program as of 12/31/2022

2Guard, 1276 S Lyon St, Santa Ana, CA, 92705

A. P. Nonweiler Co., 3321 County Rd A, Oshkosh, WI, 54901

Ace Hardware Paint Division, 2200 Kensington Ct, Oakbrook, IL, 60523

Acrylatex Coatings & Recycling Inc., 1001 W Kirkwall Rd, Azusa, CA, 91702

Acrylic Technologies Inc., 8914 NE Alderwood Rd, Portland, OR, 97220

Advanced Protective Products, Inc., 17 -12 River Rd, Fair Lawn, NJ, 07410

AFM Safecoat (See American Formulating & Manufacturing)

Akzo Nobel Paints, 16651 W Sprague Rd, Strongsville, OH, 44136

All Deck (See Environmental Coating Systems Inc.)

Amazon Environmental Inc., 350 - 73rd Ave NE, Suite 3, Fridley, MN, 55432

Amazon Paint (See Amazon Environmental Inc.)

American Formulating & Manufacturing, 3251 3rd Ave, San Diego, CA, 92103

Ames Research Laboratories, Inc., 1891 16th St SE, Salem, OR, 97302

Amteco, Inc., 1100 Jefferson St, Pacific, MO, 63069

Anchor Paint Manufacturing Company of Denver Inc, 7205 Gilpin Way #200, Denver, CO, 80233

Anvil Paints & Coating Inc., 1255 Starkey Rd, Largo, FL, 33771

Armstrong-Clark Company, 14949 Camage Ave, Sonora, CA, 95370

Associated Paint Inc, 10160 NW South River Dr, Medley, FL, 33178

ATOM Ventures, LLC (See GoodFilla)

AVM Industries, Inc., 8245 Remmet Ave, Canoga Park, CA, 91304

Backdrop Inc, 1700 S Santa Fe Ave Ste 271, Los Angeles, CA, 90021

Basic Coatings (See Betco Corporation LTD)

Behr Process Corporation, 1801 East Saint Andrew Pl, Santa Ana, CA, 92705

Behr (See Masterchem Industries LLC)

Benjamin Moore & Co., 101 Paragon Dr, Montvale, NJ, 07645

Betco Corporation LTD, 400 Van Camp Rd, Bowling Green, OH, 43402

Beyond Paint, 234 Valencia Cir, St. Petersburg, FL, 33716

Bioshield Paint, 1583 Pacheco Street Suite C, Santa Fe, NM, 87505

Bond Distributing, Ltd., 701 Beta Dr Ste 1, Mayfield Village, OH, 44143

BP Pro (See S. Vann Inc)

C&M Coatings (See The Sherwin-Williams Company)

California Products Corp., 150 Dascomb Rd, Andover, MA, 01810

Catalina Industries, 11919 Vose St, North Hollywood, CA, 91605

Catalina Paints (See Catalina Industries)

CBD Group (See The Sherwin-Williams Company)

CertainTeed Gypsum, Inc., 20 Moores Rd, Malvern, PA, 19355

Certified Color Corporation, 1441 W. Collins, Orange, CA, 92867

Clare, Inc., 246 5th Ave Suite 622, New York, NY, 10001

Clayton Corp (See Convenience Products)

Clemons Concrete Coatings (See Ware Products LLC)

Clinical Paints (See Imperial Paints LLC)

Cloverdale Paint, 400 - 2630 Croydon Drive, Surrey, BC, V3Z6T3, Canada

Coating Development Group, Inc., 2823 East Schiller St., Philadelphia, PA, 19134

Coatings Alliance, LLC, 171 Creekside Dr, Amherst, NY, 14228

Color Atelier, 3055 23rd St, San Francisco, CA, 94132

Colorama Paints & Supply Inc., 5261 Linda Vista Rd, San Diego, CA, 92110

Comex North America, Inc., 6625 Miramar Rd, San Diego, CA, 92121

Complementary Coatings Corp., 101 Paragon Dr, Montvale, NJ, 07645

Conklin Company, Inc., 551 Valley Park Dr, Shakopee, MN, 55379

Continental Products, 1150 E 222nd St, Euclid, OH, 44117

Contract Coatings Corp., 706 E Main St, Stockton, CA, 95202

Convenience Products, 866 Horan Dr, Fenton, MO, 63026

Country Chic Paint Ltd., 5 - 4715 Trans Canada Hwy, Duncan, BC, V9L 6E1, Canada

CRC Industries, Inc., 885 Louis Dr, Warminster, PA, 18974

Crescent Bronze Co., Inc. (See A. P. Nonweiler Co.)

CrystaLac Company, 6205 Highway 91 N., Mountain City, TN, 37683

Custom Building Products, Inc., 5 Concourse Parkway, Suite 1900, Atlanta, GA, 30328

Custom Paint Product Group (See The Sherwin-Williams Company)

Cutek America LLC, 6810 Tordera St, Coral Gables, FL 33146

Daich Coatings Corporation, 304 Gage Ave N, Hamilton, ON, L8L7A7, Canada

Daly's Wood Finishes, 4522 S 133rd St, Tukwila, WA, 98168

Davis Colors (See Rockwood Pigments NA, Inc.)

Davis Paint Co., 1311 Iron St, North Kansas City, MO, 64116

DavLaur Coatings, 34 Lori Cir, Maryland Heights, MO, 63043

Davlin Coatings LLC, 700 Allston Way, Berkeley, CA, 94702

Deck Source Inc., 22 Winstar Rd., Oro-Medonte, Ontario, LOL 2L0, Canada

Diamond Vogel, Inc., 1020 Albany Pl SE, Orange City, IA, 51041

DIP Color LLC, 330 1st Street #497, Lake Oswego, OR, 97034

Dryvit Systems, Inc., 200 Frenchtown Road, North Kingstown, RI, 02852

Duckback Products / Division of Duckback Acquisition Corp, PO Box 980, Chico, CA, 95928

Dunn-Edwards Corporation, 6119 E. Washington Blvd, Commerce, CA, 90040

Eagle IFP Company (See Ware Products LLC)

Eco Safety Inc. (See Eco Safety Products, Inc.)

Eco Safety Products, Inc., 2921 W Culver St #4B, Phoenix, AZ, 85009

Eco-Steps Coatings (See Colorama Paints & Supply Inc.)

Ecobond LBP, LLC, 14045 W. 66th Ave, Arvada, CO, 80004

ECOS Paints (See Imperial Paints LLC)

Emiron Corporation (See American Formulating & Manufacturing)

EnviroCare Corporation, 10 Upton Dr #3, Wilmington, MA, 01887

EnviroCoatings Canada Inc., 5730 Production Way, Langley, BC, V3A4N4, Canada

Environmental Coating Systems Inc., 668 N Coast Hwy 511, Laguna Beach, CA, 92651

Epmar Corporation, 13210 Barton Cir, Whittier, CA, 90605

Evonik Degussa Corporation (See Evonik Industries)

Evonik Industries, 929 Jefferson Rd, Parsippany, NJ, 07054

Farrow & Ball Ltd, 310 Judson St Unit 11, Toronto, ON, M8Z5T6, Canada

Farwest Paint Mfg. Company (See Daly's Wood Finishes)

Faux Effects International, Inc., 2701 Industrial Ave 2, Fort Pierce, FL, 34946

Fine Paints Of Europe, Route 4 West, Woodstock, VT, 5091

Firestone Building Products LLC, 26 Century Boulevard, Suite 205, Nashville, TN, 37214

Forrest Paint Co, 1011 McKinley St, Eugene, OR, 97402

Franklin Paint Company, Inc., 259 Cottage St, Franklin, MA, 02038

Frazee Industries Holdings, Inc. (See Comex North America, Inc.)

Frazee Paint and Wallcovering (See Comex North America, Inc.)

FUNiture (See Gilbertson's Safe Paints and Finishes)

Gardner-Gibson, 4161 E 7th Ave, Tampa, FL, 33605

GDB International, Inc., One Home News Row, New Brunswick, NJ, 8901

Gemini Coatings, Inc. (See Gemini Industries, Inc.)

Gemini Industries, Inc., 421 SE 27th St, El Reno, OK, 73036

General Finishes, 2462 Corporate Cir, East Troy, WI, 53120

Gilbertson's Safe Paints and Finishes, 5551 Castle Dr, Huntington Beach, CA, 92649

Golden Artist Colors, Inc., 188 Bell Rd, New Berlin, NY, 13411

GoodFilla, 4500 N Ravenswood Ave, Chicago, IL, 60640

GreenSheen Eco-Friendly Paint, 1055 S. Jason St., Denver, CO, 80223

H. Behlen & Bro. (See RPM Wood Finishes Group, Inc.)

Harrison Paint Company, 1329 Harrison Ave SW, Canton, OH, 44706-1521

Heartwood Corp (See Timber Pro Coatings)

Henry Company LLC, 999 N Sepulveda Blvd, Ste 800, El Segundo, CA, 90245

Heron Paint, 160 Foss Creek CIR #2283, Healdsburg, CA, 95448

Hill Brothers Chemical Co., 8380 W Emile Zola Ave #5775, Peoria, AZ, 85385-2030

Homax Group Inc., The, 1835 Bakley Blvd Ste 101, Bellingham, WA, 98226-3200

ICP Construction (See California Products Corp.)

Imperial Paint Company, Inc., 2526 NW Yeon Ave, Portland, OR, 97210

Imperial Paints LLC, PO Box 489, Fairforest, SC, 29336

Inksolutions LLC, 5928 S Garfield Ave, Commerce, CA, 90040

Insl-X Products (See Complementary Coatings Corp.)

James Edward Muldown, Inc., 11278 Los Alamitos #324, Los Alamitos, CA, 90720

Janeway Bennett Paint Inc., 4620 Easton Dr, Bakersfield, CA, 93309

JDP LLC, 215 S. Pacific St Suite 111, San Marcos, CA, 92078

JEM Industrial Coatings (See James Edward Muldown, Inc.)

Jet Coatings, Inc., 1531 Esperanza St, Los Angeles, CA, 90023

Kelly Moore Paint Company, Inc, 301 West Hurst Blvd, Hurst, TX, 76053

Kop-Coat, Inc., 3020 William Pitt Way, Pittsburgh, PA, 15238

Laticrete International, Inc., 1 Laticrete Park North, Bethany, CT, 6524

Lauzon Distinctive Hardwood Flooring, 2101 Cote des Cascades, Papineauville, QC, J0V1R0, Canada Lawnlift (See JDP LLC)

Life Paint Company, 12927 Sunshine Ave, Santa Fe Springs, CA, 90670

Loop Recycled Products Inc, 940 Chippawa Creek Rd, Niagara Falls, ON, L2E6S5, Canada

Lullaby Paints (See Imperial Paints LLC)

Mad Dog Paint Products, Inc., 309 Plum St North, Northfield, MN, 55057

Masterchem Industries LLC, 3135 Old Hwy M, Imperial, MO, 63052

Meoded Paint & Decoration, 6314 Santa Monica, Los Angeles, CA, 90038

Meoded Paints and Plasters (See Meoded Paint & Decoration)

Messmer's Inc., 9500 Hawley Park Rd, West Jordan, UT, 84081

Mia Colore (See Pure and Original)

Miller Paint Company Inc, 12812 NE Whitaker Way, Portland, OR, 97230

Modern Masters, Inc., 9380 San Fernando Rd, Sun Valley, CA, 91352

Momentive Performance Materials, 3 Corporate Dr, Suite 202, Halfmoon, NY, 12065

Monopole, Inc., 4661 Alger St, Los Angeles, CA, 90039

Murphy Wall Products International, Inc., 201 NE 21st St, Fort Worth, TX, 76164

Mylands, PO Box 1166, Collierville, TN, 38027

NCH Corporation, 2727 Chemsearch Blvd, Irving, TX, 75062

Old Masters, 303 19th St SE, Orange City, IA, 51041

One Time (See Bond Distributing, Ltd.)

Osmo USA, 808 Ash St. Brandon, SD, 57005

PCI Acquisition, LLC, 1940 E Traffic Way, Springfield, MO, 65802

Penofin (See Performance Coatings, Inc.)

Performance Coatings, Inc., 360 Lake Mendocino Dr PO Box 1569, Ukiah, CA, 95482

Perma-Chink Systems, Inc., 17635 NE 67th Ct, Redmond, WA, 98052

Pioneer Paint Company (See Janeway Bennett Paint Inc.)

Ponderosa Paint Co., Inc., 3663 N Clovis Ave, Fresno, CA, 93727

PPG Architectural Finishes, Inc., One PPG PI, Pittsburgh, PA, 15272

Precision Coatings (See PCI Acquisition, LLC)

Premier Finishes Inc., PO Box 3146, Oregon City, OR, 97045

Preserva Products, Ltd. 12860 Earhart Ave. Auburn, CA, 95602

ProCoat Products, Inc., 260 Centre St Ste D, Holbrook, MA, 02343

Protek Paint LTD, 335 Horner Ave, Toronto, ON, M8W 1Z6, Canada

Pure and Original, Overstag 20, Lelystad, Flevopolder, 8221 RG, Netherlands

Quest Construction Products (See United Coatings and Hydro-Stop)

Quikrete, 5 Concourse Parkway, Suite 1900 Attn: Tax Department, Atlanta, GA, 30328

Rainguard International (See Weatherman Products, Inc)

Ready Seal, Inc., 1440 S. State Hwy 121, Suite 3, Lewisville, TX, 75067

Recolor Paints, LLC, 149B Winter St, Hanover, MA, 02339

Richard's Paint Manufacturing Co Inc., 200 Paint St, Rockledge, FL, 32955

Robson Enterprises, Inc. (See Tried and True Wood Finishes)

Rockwood Pigments NA, Inc., 3700 E Olympic Blvd, Los Angeles, CA, 90023

Rodda Paint Company, 6107 N Marine Dr, Portland, OR, 97203

Roman Decorating Products, LLC, 824 State St, Calumet City, IL, 60409

RPM Wood Finishes Group, Inc., 2220 US HWY 70 SE Suite 100, Hickory, NC, 28602

Rudd Company, Inc., 1141 NW 50th St, Seattle, WA, 98107

Rust-Oleum Corporation, 3905 SE 1st Ave, Cape Coral, FL, 33904

S. Vann Inc, 2941 W MacArthur Ste 138, Santa Ana, CA, 92704

SamaN, 1235 Rue de Lacadie, Victoriaville, Quebec, G6T 1W4, Canada

Sansin America Incorporated, 1 Energy Way, West Warwick, RI, 02893

Sashco, Inc., 10300 E 107th Pl, Brighton, CO, 80601

SaverSystems, Inc., 800 South 7th St, Richmond, IN, 47374

Scotch Paint & Coatings, LLC, 5928 S Garfield Ave, Commerce, CA, 90040

Seal-Krete (See Convenience Products)

Sequoia Paint Enterprise, 700 Baker St, Bakersfield, CA, 93305

Seymour of Sycamore, 917 Crosby Ave, Sycamore, IL, 60178

Sheffield Bronze Paint Corp., 17814 S Waterloo Rd, Cleveland, OH, 44119

Sika Corporation, 201 Polito Ave, Lyndhurst, NJ, 7071

Sinak Corporation, 1949 W Walnut Ave, San Diego, CA, 92101

Skybryte Company, 3125 Perkins Ave, Cleveland, OH, 44114

Somay Products, Inc., 4301 NW 35th Ave, Miami, FL, 33142

Sto Corp., 3800 Camp Creek Pkwy SW Bldg 1400 #120, Atlanta, GA, 30331

Structures Wood Care, Inc., 24530 Hazelwood Dr, Nisswa, MN, 56468

Sun Frog Products, Inc., 17865 SE 82nd Dr, Gladstone, OR, 97027

Sunnyside Corporation, 225 Carpenter Ave, Wheeling, IL, 60090

Surtec, Inc., 1880 N MacArthur Dr, Tracy, CA, 95376

Sutherland Welles Ltd., 8 Robin Street, Providence, RI, 02908

Sydney Harbour Paint Company, 1520 Cotner Ave, Los Angeles, CA, 90025

Synta, Inc., 675 Park N Blvd Ste 120, Clarkston, GA, 30021

Tex-Cote LLC, 2422 East 15th St, Panama City, FL, 32405

Texturline Decorative Products (See Protek Paint LTD)

The Sherwin-Williams Company, 101 Prospect Ave NW, Cleveland, OH, 44115

Tibbetts Newport Corp, 2337 S Birch St, Santa Ana, CA, 92707

Timber Pro Coatings, 2232 E Burnside Ave, Portland, OR, 97214

Tried and True Wood Finishes, 14 Prospect St, Trumansburg, NY, 14886

True Value Manufacturing Company, 8600 W Bryn Mawr Ave, Chicago, IL, 60631

UC Coatings LLC, PO Box 1066, Buffalo, NY, 14215

United Coatings and Hydro-Stop, 1465 Pipefitter St, North Charleston, SC, 29405

United Gilsonite Laboratories (UGL), 1396 Jefferson Ave PO Box 70, Scranton, PA, 18509

United States Gypsum Company (USG), 550 W Adams St, Chicago, IL, 60661

Valspar Corporation, 8725 W Higgins Rd Ste 1000, Chicago, IL, 60631

Van Sickle Paint Mfg., 5700 NW 38th St, Lincoln, NE, 68501

Van Votz USA, LLC, 1801 NE 123rd St, Suite 314, North Miami, FL, 33181

Vanex, Inc., 1700 S Shawnee St, Mt Vernon, IL, 62864

Vasari Lime Plaster and Paint, 115 North Olive Street, Ventura, CA, 93001

Vasari Plaster and Stucco, LLC (See Vasari Lime Plaster and Paint)

Vermont Natural Coatings, 180 Junction Rd, Hardwick, VT, 05843

Visions Paint Recycling (See Visions Recycling Inc.)

Visions Recycling Inc., 4105 South Market Court, Sacramento, CA, 95834

Vista Paint Corporation, 2020 E Orangethorpe Ave, Fullerton, CA, 92831

Ware Products LLC, 505 Cave Rd, Nashville, TN, 37210

Waterlox Coatings Corporation, 9808 Meech Ave, Cleveland, OH, 44105

Weatherman Products, Inc, 1201 Dove St, Suite 625, Newport Beach, CA, 92660

Westpac Materials, 341 West Meats Ave., Orange, CA, 92865

Wood Iron Wood Finishes, Inc., 10475 Irma Dr, Unit 7, Northglenn, CO, 80233-4227

Wood Kote Products Inc., PO Box 17192, Portland, OR, 97217

Woodborn USA LLC (See Osmo USA)

XIM Products Inc., 1169 Bassett Rd, Westlake, OH, 44145

Yenkin-Majestic Paint Corp., 1920 Leonard Ave, Columbus, OH, 43219